



Katalog BPS: 8202006

**BULETIN**  
**STATISTIK PERDAGANGAN LUAR NEGERI**  
***FOREIGN TRADE STATISTICAL BULLETIN***

**IMPOR / IMPORTS**

**Desember**  
***December*** **2011**



**BADAN PUSAT STATISTIK**



**BULETIN**

**STATISTIK PERDAGANGAN LUAR NEGERI**  
*FOREIGN TRADE STATISTICAL BULLETIN*

**IMPOR / IMPORTS**

**Desember**  
*December* **2011**



**Buletin**  
**STATISTIK PERDAGANGAN LUAR NEGERI**  
**FOREIGN TRADE STATISTICAL BULLETIN**  
**IMPOR/IMPORTS**

**Desember/December 2011**

**No. Publikasi / Publication Number : 06120.1203**

**No. ISSN / ISSN : 0126-3668**

**Katalog BPS / BPS Catalogue : 8202006**

**Ukuran Buku / Book Size : 21 Cm x 28 Cm**

**Jumlah Halaman / Number of pages : 180 halaman/pages**

**Naskah / Manuscript :**

**Subdirektorat Statistik Impor**

*Subdirectorate of Import Statistics*

**Gambar Kulit / Cover Design :**

**Subdirektorat Publikasi dan Kompilasi Statistik**

*Subdirectorate of Statistical Publication and Compilation*

**Diterbitkan oleh / Published by :**

**Badan Pusat Statistik, Jakarta-Indonesia**

*BPS - Statistics Indonesia*

**Dicetak oleh / Printed by :**

**Boleh dikutip dengan menyebut sumbernya**

*May be cited with reference to the source*

## KATA PENGANTAR


Publikasi Statistik Impor Desember 2011 merupakan kelanjutan dari publikasi sebelumnya yang diterbitkan secara bulanan oleh Badan Pusat Statistik Republik Indonesia (BPS-RI). Data yang disajikan dalam publikasi ini, mencakup :

- A. Impor menurut Golongan Barang HS, Golongan Barang SITC, Komoditi (HS), Negara Asal, Pelabuhan Impor, Negara Asal dan Lima Golongan Barang Utama SITC 3 digit, Komoditi tertentu dan Negara Asal Utama
- B. Impor Kawasan Berikat menurut Golongan Barang HS 2 digit, Golongan Barang SITC, Negara Asal, Provinsi dan Pelabuhan Impor

Ucapan terima kasih dan penghargaan yang setinggi-tingginya disampaikan kepada Direktorat Jenderal Bea dan Cukai, Kementerian Keuangan dan Bank Indonesia yang telah secara teratur dan berkesinambungan mengirimkan dokumen PIB, serta PT. Pertamina yang telah memberikan data impor minyak dan gas secara rutin. Selanjutnya, kepada semua pihak yang juga telah membantu BPS-RI sehingga memungkinkan diterbitkannya publikasi ini diucapkan terima kasih.

Akhirnya, kami mengharapkan semoga publikasi ini bermanfaat bagi pengguna data.

Jakarta, Maret 2012  
Badan Pusat Statistik  
Deputi Bidang Statistik Distribusi dan Jasa,



**Djamal, S.E., M.Sc**  
**NIP. 195203151975031003**

## FOREWORD

The monthly publication of import statistics, is a sequential issue from the preceding publication which developed by The BPS-Statistics of the Republic of Indonesia. This Publication covered:

- A. Import by HS Commodity Groups, SITC Commodity Groups, Commodity (HS), Country of Origin, Port of Importation, Country of Origin and Five Major SITC Commodity Group, Certain Commodities import by Main Country of Origin
- B. Bonded Zone import by Commodity 2 Digits HS, by SITC Commodity Group, Country of Origin, by Province and port of Importation

Deeply gratitude and the highest appreciation are due to the Directorate General of Custom, Ministry of Finance and Bank of Indonesia of their contribution of regularly in sending documents, and also to PT. Pertamina for the best cooperation in supporting data of oil and gas so that BPS published this edition successfully.

Finally, it is hoped that this publication would be useful for users.

Jakarta, March 2012  
BPS-Statistics Indonesia  
Distribution and Service Statistics



**Djamel, S.E., M.Sc**  
**Deputy of Director General**

## PENJELASAN

### 1. DAERAH PENCATATAN

Daerah pencatatan statistik dalam publikasi ini meliputi seluruh wilayah Republik Indonesia.

### 2. SUMBER DOKUMEN

Statistik dikumpulkan berdasarkan dokumen impor (Pemberitahuan Impor Barang (PIB - BC 2.0) dan Pemberitahuan Pengangkutan Barang Impor (PPBI – BC 2.3) yang diisi oleh importir. Dokumen PIB - BC 2.0 dan PPBI - BC 2.3 diterima dari Bea dan Cukai dan berlaku sejak April 1997 berdasarkan Surat Keputusan Menteri Keuangan nomor 101/KMK.05/1997 tanggal 10 Maret 1997.

### 3. SISTEM PERDAGANGAN

Sistem pencatatan Statistik Perdagangan Luar Negeri mempergunakan Sistem Perdagangan Umum (*the General Trade System*) atau dengan Sistem Perdagangan Khusus (*the Special Trade System*). Dalam Sistem Perdagangan Umum, Kawasan Berikat dianggap sebagai "dalam negeri", sedangkan dalam Sistem Perdagangan Khusus, dianggap sebagai "luar negeri". Sejak Januari 2008, sistem pencatatan Statistik Impor menggunakan Sistem Perdagangan Umum.

### 4. RUANG LINGKUP

Pencatatan Statistik Impor meliputi seluruh barang-barang yang masuk ke wilayah Indonesia.

### 5. KASUS KHUSUS

Sebagian impor kapal laut dan pesawat beserta suku cadangnya termasuk dalam Statistik Impor.

Barang-barang luar negeri yang diolah atau diperbaiki didalam negeri tetap dicatat sebagai barang impor, meskipun setelah barang tersebut selesai diproses akan kembali ke luar negeri (*re-ekspor*).

Barang-barang di bawah ini tidak termasuk di dalam Statistik Impor:

- a. Pakaian dan barang-barang perhiasan penumpang.
- b. Barang-barang penumpang untuk dipakai sendiri, kecuali lemari es, pesawat TV dan sebagainya.
- c. Barang-barang yang diimpor untuk keperluan perwakilan (kedutaan) suatu negara.
- d. Barang-barang untuk ekspedisi dan ekshibisi/pameran.
- e. Sebagian barang-barang yang langsung diimpor oleh angkatan bersenjata.
- f. Pembungkus/peti kemas.
- g. Uang dan surat-surat berharga.
- h. Barang-barang sebagai contoh.

## **6. SISTEM PENGOLAHAN**

Data dalam publikasi ini mencakup dokumen PIB selama Desember 2011 yang diterima oleh Badan Pusat Statistik sampai akhir Januari 2012. Sistem pengolahan menggunakan *Carry Over*. Dengan metode ini dokumen-dokumen dari Bea dan Cukai ditunggu selama satu bulan setelah bulan berjalan. Dokumen-dokumen yang datang terlambat akan dimasukkan dalam bulan pengolahan berikutnya.

## **7. KLASIFIKASI JENIS BARANG**

Penggolongan barang yang digunakan di dalam statistik impor adalah klasifikasi Barang Impor yang berdasarkan pada Buku Tarif Bea Masuk Indonesia 2007 (BTBMI 2007) yang mengacu pada amandemen keempat dari World Customs Organization (WCO) sebagai lembaga Internasional yang menyusun klasifikasi Harmonized System (HS). Disamping menggunakan HS sebagai klasifikasi jenis barang, juga digunakan Standard International Trade Classification (SITC) Revisi 4.

## **8. PERIODE REFERENSI**

Periode penentuan impor adalah tanggal penyelesaian dokumen oleh pejabat-pejabat Bea dan Cukai yang terdapat dalam dokumen impor.

## **9. NILAI BARANG**

Nilai barang dinyatakan dalam nilai CIF (US\$) dan nilai Kurs Desember 2011 yang digunakan adalah US\$ 1 = Rp.9.091,-

## **10. SATUAN BARANG**

Berat barang impor adalah berat bersih dan dinyatakan dalam Kg.

## **11. NEGARA ASAL**

Negara asal adalah negara dimana barang-barang tersebut dihasilkan yang dokumennya setelah diperiksa oleh pejabat Bea dan Cukai dan dinyatakan sesuai dengan peraturan yang berlaku.

# EXPLANATORY NOTES

## 1. AREA RECORDINGS

The statistical recording area in this publication covers the entire territory of the Republic of Indonesia.

## 2. SOURCE OF DOCUMENTS

Statistics are compiled based on Import Declaration Form (Pemberitahuan Impor Barang (PIB-BC 2.0) or Pemberitahuan Pengangkutan Barang Impor (PPBI-BC 2.3)) of Import documents that are filled by importers. The PIB documents received from Customs and Excise, prevailing on April 1, 1997, based on Minister of Finance Decree No. 101/KMK.05/1997, March 10, 1997.

## 3. TRADE SYSTEM

The systems of recording Foreign Trade Statistics apply the General Trade System or the Special Trade System. In the General Trade System, the Bonded Zone is regarded as "*Domestic*", while in the Special Trade System; the Bonded Zone is regarded as "*Abroad*". Since January 2008, the systems of recording import Statistics have applied the General Trade System.

## 4. COVERAGE

The recording Import Statistics covers all goods entering the Indonesian territory.

## 5. PARTICULAR CASES

- 5.1 Part of importation of sea vessels and airplanes and their spare parts are included in the Import Statistics.
- 5.2 Overseas goods which are processed or modified in Indonesian Country are recorded as importation, although after the goods finish process will return to abroad (re-exports).
- 5.3 The goods here under are not included in the Import Statistics:
  - a. Clothes and jewelry of passengers.
  - b. Luggage of passengers of own use, except refrigerators, television sets, etc.
  - c. Goods imported for the use of foreign countries representations (embassies).
  - d. Goods for expeditions and exhibition shows.
  - e. A part of the goods directly imported by armed forces.
  - f. Packing's containers to be refilled.
  - g. Bank notes and securities.
  - h. Sample goods.

## **6. PROCESSING SYSTEM**

The data in this publication covers documents of December 2011 were received by the BPS to the end of January, 2012. The documents are processed using a carry over system. The deadline for the acceptance of documents of a certain month is one month after the reference period, which means the end of the following month. The documents accepted after the deadline is considered as the document of the following month.

## **7. COMMODITY CLASSIFICATION**

The classification of goods in this publication applies the 2007 Indonesia's Tariff Classification, based on fourth amendment from World Customs Organization (WCO) as an International Organization who arranged the Classification of Harmonized System (HS). Besides applying the HS, the Standard International Trade Classification (SITC) Revised 4 is also applied in the classification of goods.

## **8. REFERENCE PERIOD**

The period of import determination is the date of settlement/completion by the Customs and Excise Officials as stated in the Import documents.

## **9. COMMODITY VALUATION**

The values recorded, are the CIF value (US\$). The exchange rate use for December 2011, US\$1 = Rp.9.091,-

## **10. UNIT OF COMMODITY**

The net weight imported of goods are present to Kg.

## **11. COUNTRY OF ORIGIN**

Country of origin is the country in which the goods have been produced, after being verified by Customs and Excise Officials, pursuant to the prevailing regulations

## DAFTAR ISI/CONTENTS

	Halaman/Page
KATA PENGANTAR/FOREWORD .....	iii-iv
PENJELASAN/EXPLANATORY NOTES .....	v-viii
DAFTAR ISI/CONTENTS .....	ix
RINGKASAN/SUMMARY .....	xi-xix
Tabel/Table I-1. Import Menurut Golongan Barang HS/ <i>Import by HS Commodity Groups</i>	
Menurut 21 Golongan Barang HS/ <i>By 21 HS Commodity Groups</i> .....	1
Menurut Golongan Barang 2 Dijiit HS/ <i>By Commodity Groups 2 Digit</i>	
<i>Code HS</i> .....	2
Menurut 40 Golongan Barang HS Terbesar/ <i>By 40 Biggest Commodities</i>	
<i>10 Digit HS Code</i> .....	3
Tabel/Table I-2. Impor Menurut Golongan Barang SITC/ <i>Import by SITC Commodity</i>	
<i>Groups</i> .....	4-8
Tabel/Table I-3. Impor Menurut Komoditi (HS)/ <i>Import by Commodity (HS)</i> .....	9-120
Tabel/Table I-4. Impor Menurut Negara Asal/ <i>Import by Country of Origin</i> .....	121-123
Tabel/Table I-5. Impor Menurut Pelabuhan Impor/ <i>Import by Port of Importation</i> .....	124-126
Tabel/Table I-6 Impor Menurut Negara Asal dan Lima Golongan Barang (SITC)	
Utama/ <i>Import by Country of Origin and Five Major SITC Commodity</i>	
<i>Group</i> .....	127-154
Tabel/Table I-7 Impor Komoditi Tertentu Menurut Negara Asal Utama/ <i>Certain</i>	
<i>Commodities Import by Main Country of Origin</i> .....	155-158
Tabel/Table K1 Import Kawasan Berikat Menurut Golongan Barang 2 Dijiit HS/ <i>Bonded</i>	
<i>Zone Import by Commodity 2 Digits HS</i> .....	159-160
Tabel/Table K2 Impor Kawasan Berikat Menurut Golongan Barang SITC/	
<i>Bonded Zone Import by SITC Commodity Group</i> .....	161-166
Tabel/Table K3 Impor Kawasan Berikat Menurut Negara Asal/ <i>Bonded Zone</i>	
<i>Import by Country of Origin</i> .....	167-170
Tabel/Table K4 Impor Kawasan Berikat Menurut Provinsi dan Pelabuhan Impor/ <i>Bonded</i>	
<i>Zone Import by Province and Port of Importation</i> .....	171



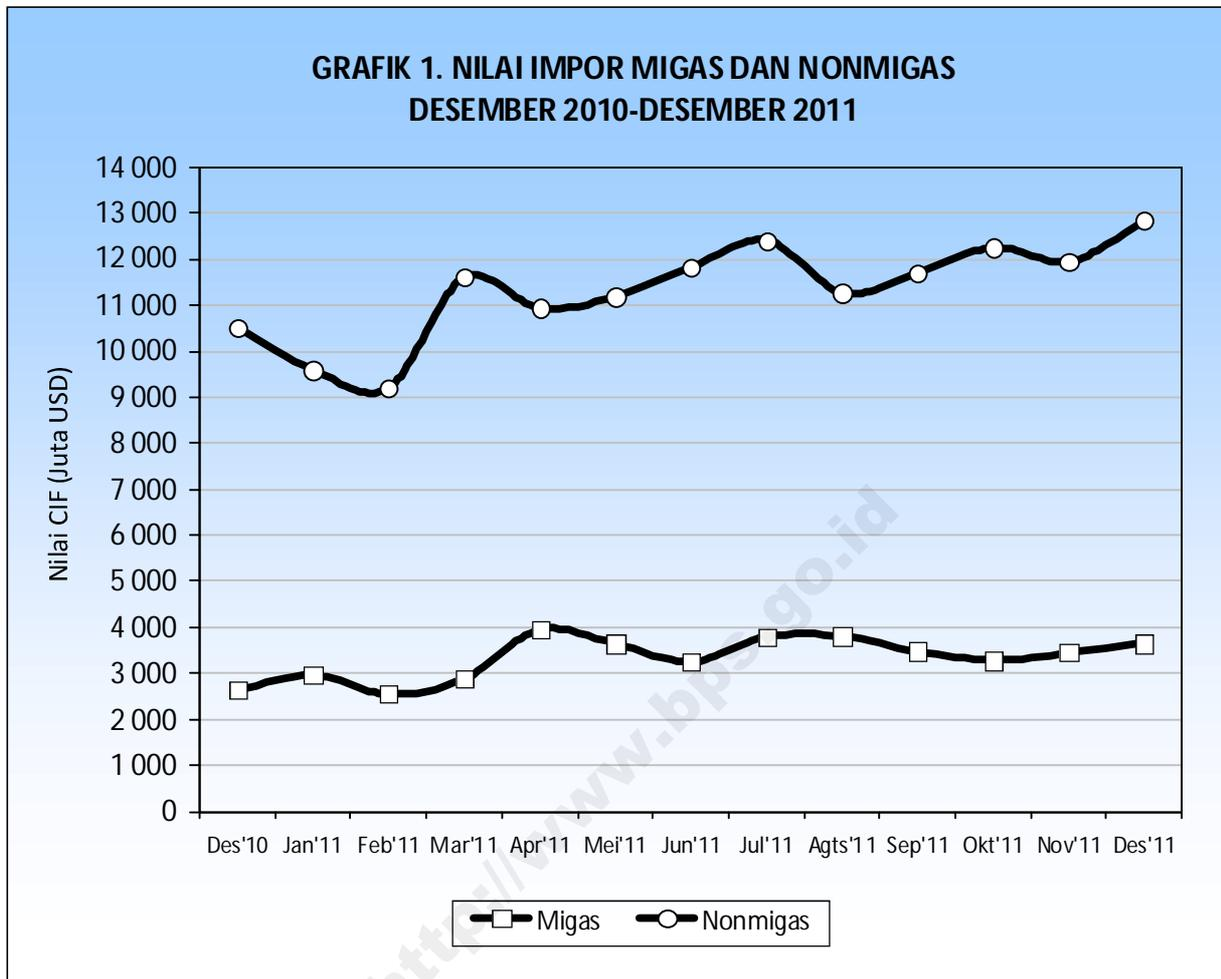
## RINGKASAN

Pada Desember 2011 nilai impor mencapai USD16.475,6 juta yang terdiri dari impor melalui Kawasan Berikat sebesar USD1.808,3 juta (10,98 persen) dan di Luar Kawasan Berikat sebesar USD14.667,3 juta (89,02 persen). Nilai impor migas Indonesia mencapai USD3.647,3 juta atau 22,14 persen dari total impor Indonesia. Sedangkan nilai impor nonmigas Indonesia mencapai USD12.828,3 juta dan memberikan peranan sebesar 77,86 persen terhadap total impor Indonesia.

**TABEL 1. IMPOR MIGAS DAN NONMIGAS  
DESEMBER 2010 – DESEMBER 2011**

Tahun/Bulan	Migas		Nonmigas		Total		
	Indonesia	Kawasan Berikat	Indonesia	Kawasan Berikat	Indonesia	Kawasan Berikat	
<b>Nilai CIF (Juta USD)</b>							
<b>2010</b>	Desember	2 643,0	5,5	10 503,7	1 881,1	13 146,7	1 886,6
<b>2011</b>	Januari	2 971,8	9,6	9 586,9	1 801,3	12 558,7	1 810,9
	Februari	2 544,7	8,5	9 205,2	1 499,1	11 749,9	1 507,6
	Maret	2 876,9	135,8	11 609,3	2 033,3	14 486,2	2 169,1
	April	3 954,0	5,5	10 934,2	1 922,3	14 888,2	1 927,8
	Mei	3 647,8	74,5	11 178,1	1 975,9	14 825,9	2 050,4
	Juni	3 244,6	6,9	11 827,4	1 799,3	15 072,0	1 806,2
	Juli	3 799,5	3,4	12 407,8	2 038,3	16 207,3	2 041,7
	Agustus	3 808,5	15,2	11 266,9	1 758,9	15 075,4	1 774,1
	September	3 477,2	50,0	11 691,9	1 558,3	15 169,1	1 608,3
	Oktober	3 279,1	8,0	12 254,3	2 119,6	15 533,4	2 127,6
	November	3 450,1	13,1	11 943,8	1 958,0	15 393,9	1 971,1
	Desember	3 647,3	48,3	12 828,3	1 760,0	16 475,6	1 808,3
<b>Peranan Terhadap Total Impor (%)</b>							
<b>2010</b>	Desember	20,10	0,29	79,90	99,71	100,00	100,00
<b>2011</b>	Januari	23,66	0,53	76,34	99,47	100,00	100,00
	Februari	21,66	0,56	78,34	99,44	100,00	100,00
	Maret	19,86	6,26	80,14	93,74	100,00	100,00
	April	26,56	0,29	73,44	99,71	100,00	100,00
	Mei	24,60	3,63	75,40	96,37	100,00	100,00
	Juni	21,53	0,38	78,47	99,62	100,00	100,00
	Juli	23,44	0,17	76,56	99,83	100,00	100,00
	Agustus	25,26	0,86	74,74	99,14	100,00	100,00
	September	22,92	3,11	77,08	96,89	100,00	100,00
	Oktober	21,11	0,38	78,89	99,62	100,00	100,00
	November	22,41	0,66	77,59	99,34	100,00	100,00
	Desember	22,14	2,67	77,86	97,33	100,00	100,00

Dari total nilai impor migas Indonesia, impor melalui Kawasan Berikat hanya sebesar USD48,3 juta atau 1,32 persen, sedangkan sisanya sebanyak USD3.599,0 juta (98,68 persen) di Luar Kawasan Berikat. Sementara itu, nilai impor nonmigas di Luar Kawasan Berikat mencapai USD11.068,3 juta atau 86,28 persen dan yang melalui Kawasan Berikat sebesar USD1.760,0 juta (13,72 persen).



Dilihat dari peranannya, selama tiga belas bulan terakhir impor migas memberikan kontribusi rata-rata 22,71 persen per bulan dan impor nonmigas sebesar 77,29 persen per bulan. Sementara itu, pada Desember 2011 peranan impor migas mencapai 22,14 persen yang berarti angka tersebut berada di bawah rata-rata. Sebaliknya peranan impor nonmigas berada di atas rata-rata yaitu 77,86 persen.

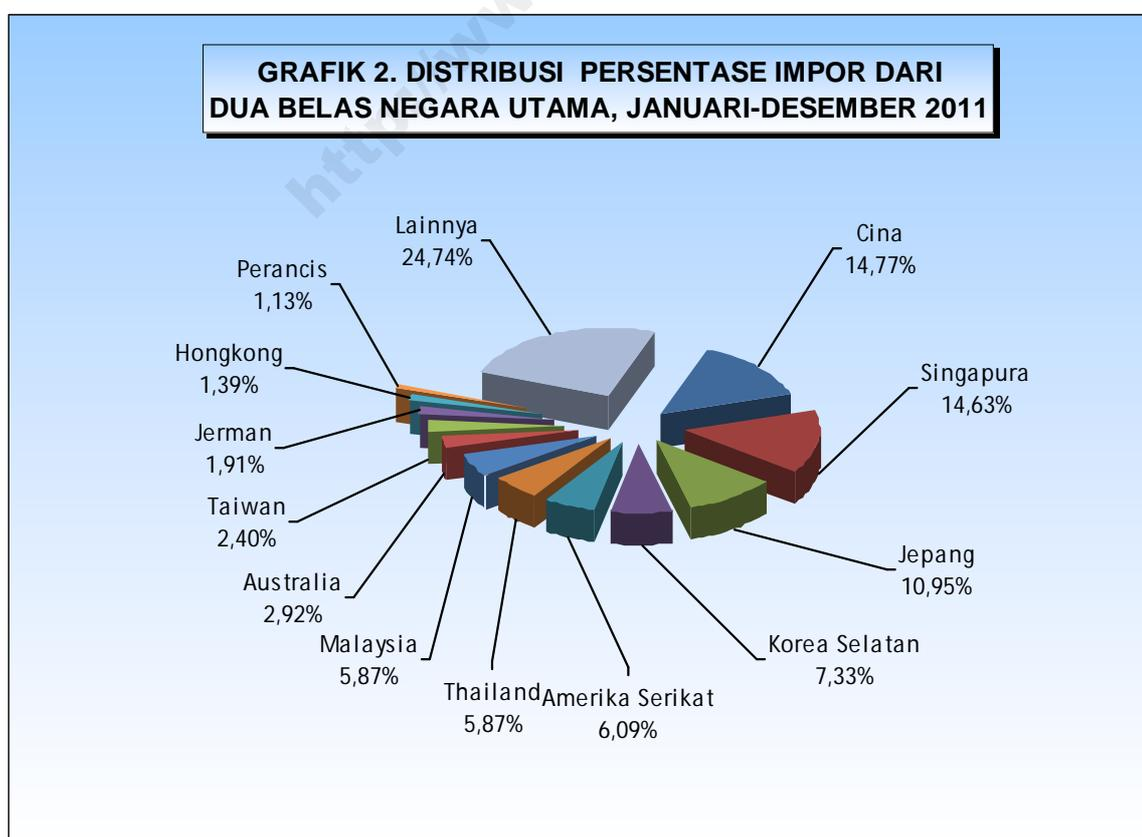
Dengan diterapkannya Sistem Perdagangan Umum (*General Trade System*) dalam pencatatan statistik impor, secara keseluruhan nilai impor barang yang tercatat mengalami kenaikan yang nyata (signifikan).

**TABEL 2. PERKEMBANGAN IMPOR MIGAS DAN NONMIGAS  
JANUARI-DESEMBER, 2007-2011**

Bulan/ Tahun	Nilai CIF (JutaUSD)			Peranan (%)		
	Migas	Nonmigas	Total	Migas	Nonmigas	Total
Jan-Des:						
SPK: 2007	21 932,8	52 540,6	74 473,4	29,45	70,55	100,00
SPU: 2008	30 552,9	98 644,4	129 197,3	23,65	76,35	100,00
2009	18 980,7	77 848,5	96 829,2	19,60	80,40	100,00
2010	27 412,7	108 250,6	135 663,3	20,21	79,79	100,00
2011	40 701,5	136 734,1	177 435,6	22,94	77,06	100,00

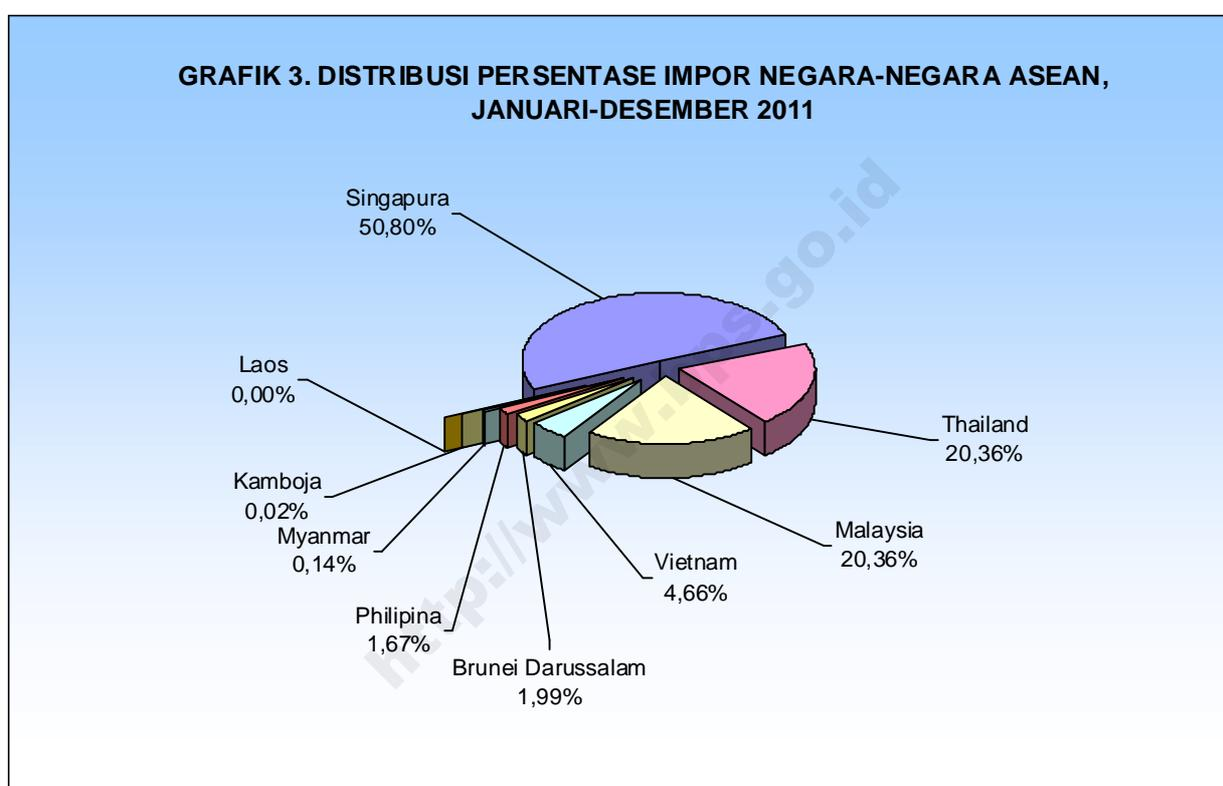
Keterangan : SPK = Sistem Perdagangan Khusus  
SPU = Sistem Perdagangan Umum

Impor migas Januari-Desember 2011 sebesar USD40.701,5 juta atau meningkat 48,48 persen jika dibandingkan impor migas periode yang sama tahun sebelumnya. Demikian halnya dengan impor nonmigas Januari-Desember 2011 yaitu sebesar USD136.734,1 juta atau meningkat sebesar 26,31 persen dibanding impor nonmigas Januari-Desember 2010 yang sebesar USD108.250,6 juta. Dilihat dari nilainya, selama Januari-Desember periode 2007-2011 di dominasi oleh impor nonmigas dengan rata-rata peranan sebesar 76,83 persen per tahun. Dengan demikian dapat disimpulkan bahwa perekonomian Indonesia selama ini masih bertumpu pada impor sektor nonmigas.



Dari keseluruhan nilai impor pada Januari-Desember 2011, 75,26 persen berasal dari dua belas negara utama. Cina menempati posisi pertama, yaitu 14,77 persen dari total impor Indonesia, diikuti oleh Singapura (14,63 persen), Jepang (10,95 persen), Korea Selatan (7,33 persen), Amerika Serikat (6,09 persen), Thailand (5,87 persen), Malaysia (5,87 persen), Australia (2,92 persen), Taiwan (2,40 persen), Jerman (1,91 persen), Hongkong (1,39 persen), dan Perancis (1,13 persen).

Impor terbesar pada Januari-Desember 2011 berasal dari kelompok sembilan negara APEC Lainnya yakni mencapai 40,46 persen atau sebesar USD71.789,5 juta. Kelompok negara ASEAN berada di urutan berikutnya dengan peranan sebesar 28,80 persen (USD51.108,9 juta), kemudian diikuti kelompok negara NAFTA sebesar 7,46 persen (USD13.241,7 juta), kelompok negara Uni Eropa 7,05 persen (USD12.499,7 juta), sedangkan kelompok negara lainnya menyumbang 16,23 persen (USD28.795,8 juta).



Jika dilihat impor Indonesia dari kelompok ASEAN, selama Januari-Desember 2011 peranan impor yang paling tinggi adalah dari *Singapura* dengan peranan sebesar 50,80 persen dari total impor ASEAN. *Thailand* menempati urutan kedua sebesar 20,36 persen, diikuti oleh *Malaysia* (20,36 persen), *Vietnam* (4,66 persen), *Brunei Darussalam* (1,99 persen), *Philipina* (1,67 persen) sementara peranan impor dari *Myanmar*, *Kamboja* dan *Laos* masih di bawah satu persen.

Dari kelompok negara Uni Eropa, selama Januari-Desember 2011 peranan impor yang paling tinggi adalah dari *Jerman* dengan peranan sebesar 27,15 persen dari total impor Uni Eropa. *Perancis* menempati urutan kedua dengan peranan 16,04 persen, diikuti oleh *Italia* (9,78 persen), *Inggris* (9,39 persen), dan *Swedia* (7,09 persen).

**TABEL 3. NILAI DAN PERANAN IMPOR  
DARI KELOMPOK NEGARA ASEAN, NAFTA, DAN UNI EROPA  
JANUARI-DESEMBER 2010 DAN 2011**

KELOMPOK NEGARA	Januari-Desember 2010		Januari-Desember 2011		Perubahan Jan-Des 2011 thd Jan-Des 2011 (%)
	Nilai (Juta USD)	Peranan (%)	Nilai (Juta USD)	Peranan (%)	
<b>APEC</b>					
<b>ASEAN</b>	<b>38 912,2</b>	<b>28,68</b>	<b>51 108,9</b>	<b>28,80</b>	<b>31,34</b>
Thailand	7 470,7	5,51	10 405,1	5,87	39,28
Singapura	20 240,8	14,92	25 964,7	14,63	28,28
Philipina	706,3	0,52	852,4	0,48	20,69
Malaysia	8 648,7	6,38	10 404,9	5,87	20,31
Myanmar	31,9	0,02	71,3	0,04	123,51
Kamboja	4,7	0,00	7,9	0,00	68,09
Brunei Darussalam	666,2	0,49	1 018,4	0,57	52,87
Laos	0,6	0,00	1,3	0,00	116,67
Vietnam	1 142,3	0,84	2 382,9	1,34	108,61
<b>NAFTA</b>	<b>10 720,4</b>	<b>7,90</b>	<b>13 241,7</b>	<b>7,46</b>	<b>23,52</b>
Amerika Serikat	9 399,1	6,93	10 813,2	6,09	15,05
Kanada	1 108,4	0,82	2 015,8	1,14	81,87
Meksiko	212,9	0,15	412,7	0,23	93,85
<b>NEGARA APEC LAINNYA</b>	<b>55 355,6</b>	<b>40,81</b>	<b>71 789,5</b>	<b>40,46</b>	<b>29,69</b>
Jepang	16 965,8	12,51	19 436,6	10,95	14,56
Hongkong	1 860,4	1,37	2 465,2	1,39	32,51
Korea Selatan	7 703,0	5,68	12 999,8	7,33	68,76
Taiwan	3 241,9	2,39	4 259,5	2,40	31,39
Cina	20 424,2	15,06	26 212,2	14,77	28,34
Papua New Guinea	25,3	0,02	137,6	0,08	443,87
Australia	4 099,0	3,02	5 177,1	2,92	26,30
Selandia Baru	726,9	0,53	729,2	0,41	0,32
Chili	309,1	0,23	372,3	0,21	20,45
<b>UNI EROPA</b>	<b>9 862,5</b>	<b>7,27</b>	<b>12 499,7</b>	<b>7,05</b>	<b>26,74</b>
Jerman	3 006,6	2,22	3 393,8	1,91	12,88
Perancis	1 340,5	0,99	2 004,6	1,13	49,54
Italia	909,7	0,67	1 222,8	0,69	34,42
Inggris	937,9	0,69	1 173,9	0,66	25,16
Swedia	725,6	0,53	886,2	0,50	22,13
Belanda	681,9	0,50	808,5	0,46	18,57
Belgia	555,4	0,41	593,6	0,34	6,88
Finlandia	358,7	0,26	500,1	0,28	39,42
Austria	292,0	0,22	396,4	0,22	35,75
Spanyol	309,3	0,23	379,5	0,22	22,70
Hungaria	146,9	0,11	341,2	0,19	132,27
Denmark	168,4	0,12	176,2	0,10	4,63
Irlandia	102,0	0,08	107,8	0,06	5,69
Polandia	45,7	0,03	100,8	0,06	120,57
Republik Cheska	67,9	0,05	94,3	0,05	38,88
Uni Eropa Lainnya	214,0	0,16	320,0	0,18	49,53
<b>LAINNYA</b>	<b>20 812,6</b>	<b>15,34</b>	<b>28 795,8</b>	<b>16,23</b>	<b>38,36</b>
<b>TOTAL IMPOR</b>	<b>135 663,3</b>	<b>100,00</b>	<b>177 435,6</b>	<b>100,00</b>	<b>30,79</b>

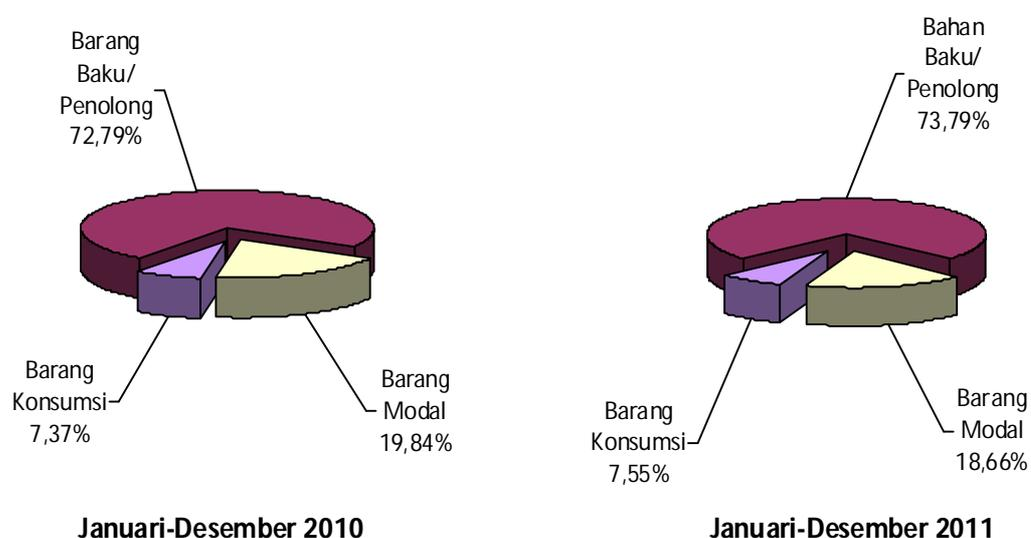
**TABEL 4. IMPOR MENURUT GOLONGAN PENGGUNAAN BARANG  
JANUARI – DESEMBER, 2007 - 2011**

Bulan/ Tahun	Nilai CIF (Juta USD)				Peranan (%)			
	Barang Konsumsi	Bahan Baku/ Penolong	Barang Modal	Total	Barang Konsumsi	Bahan Baku/ Penolong	Barang Modal	Total
<b>Jan-Des :</b>								
<b>SPK:</b> 2007	6 539,1	56 484,7	11 449,6	74 473,4	8,78	75,85	15,37	100,00
<b>SPU:</b> 2008	8 303,7	99 492,7	21 400,9	129 197,3	6,43	77,01	16,56	100,00
2009	6 752,6	69 638,1	20 438,5	96 829,2	6,97	71,92	21,11	100,00
2010	9 991,6	98 755,1	26 916,6	135 663,3	7,37	72,79	19,84	100,00
2011	13 392,9	130 934,3	33 108,4	177 435,6	7,55	73,79	18,66	100,00

Keterangan : SPK = Sistem Perdagangan Khusus  
SPU = Sistem Perdagangan Umum

Rata-rata nilai impor Januari-Desember periode 2007-2011 adalah sebesar USD122.719,8 juta dengan rata-rata nilai impor barang konsumsi dan peranannya USD8.996,0 juta (7,42 persen), impor *bahan baku/penolong* sebesar USD91.061,0 juta (74,27 persen), dan impor *barang modal* sebesar USD22.662,8 juta (18,31 persen). Jika dibandingkan Januari-Desember 2010, maka nilai impor semua golongan barang selama periode yang sama pada 2011 mengalami peningkatan yang cukup tinggi. Peningkatan tertinggi dicapai oleh golongan *barang konsumsi*, yaitu sebesar 34,04 persen. Sementara itu, impor kelompok *bahan baku/penolong* dan *barang modal* meningkat masing-masing sebesar 32,58 persen dan 23,00 persen.

**GRAFIK 4. PERSENTASE NILAI IMPOR INDONESIA  
MENURUT GOLONGAN PENGGUNAAN BARANG  
JANUARI-DESEMBER 2010 DAN 2011**



Dilihat dari peranannya selama Januari-Desember periode 2007-2011, rata-rata peranan tertinggi diberikan oleh impor *bahan baku/penolong* yaitu 74,27 persen, diikuti oleh rata-rata impor *barang modal* sebesar 18,31 persen dan rata-rata impor *barang konsumsi* sebesar 7,42 persen. Sementara itu, peran *barang konsumsi* yang tertinggi dicapai di tahun 2007 yaitu sebesar 8,78 persen. Golongan *bahan baku/penolong* memberikan peranan tertinggi di tahun 2008 sebesar 77,01 persen, sedangkan golongan *barang modal* peran tertingginya dicapai pada tahun 2009 sebesar 21,11 persen.

Jika dibandingkan dengan periode yang sama tahun sebelumnya, peranan nilai impor *barang konsumsi* dan *bahan baku/penolong* terhadap keseluruhan nilai impor pada Januari-Desember 2011 mengalami peningkatan masing-masing dari 7,37 persen menjadi 7,55 persen (naik 0,18 poin) dan dari 72,79 persen menjadi 73,79 persen (naik 1,38 poin). Sebaliknya impor *barang modal* menurun dari 19,84 persen menjadi 18,66 persen (turun 1,88 poin).

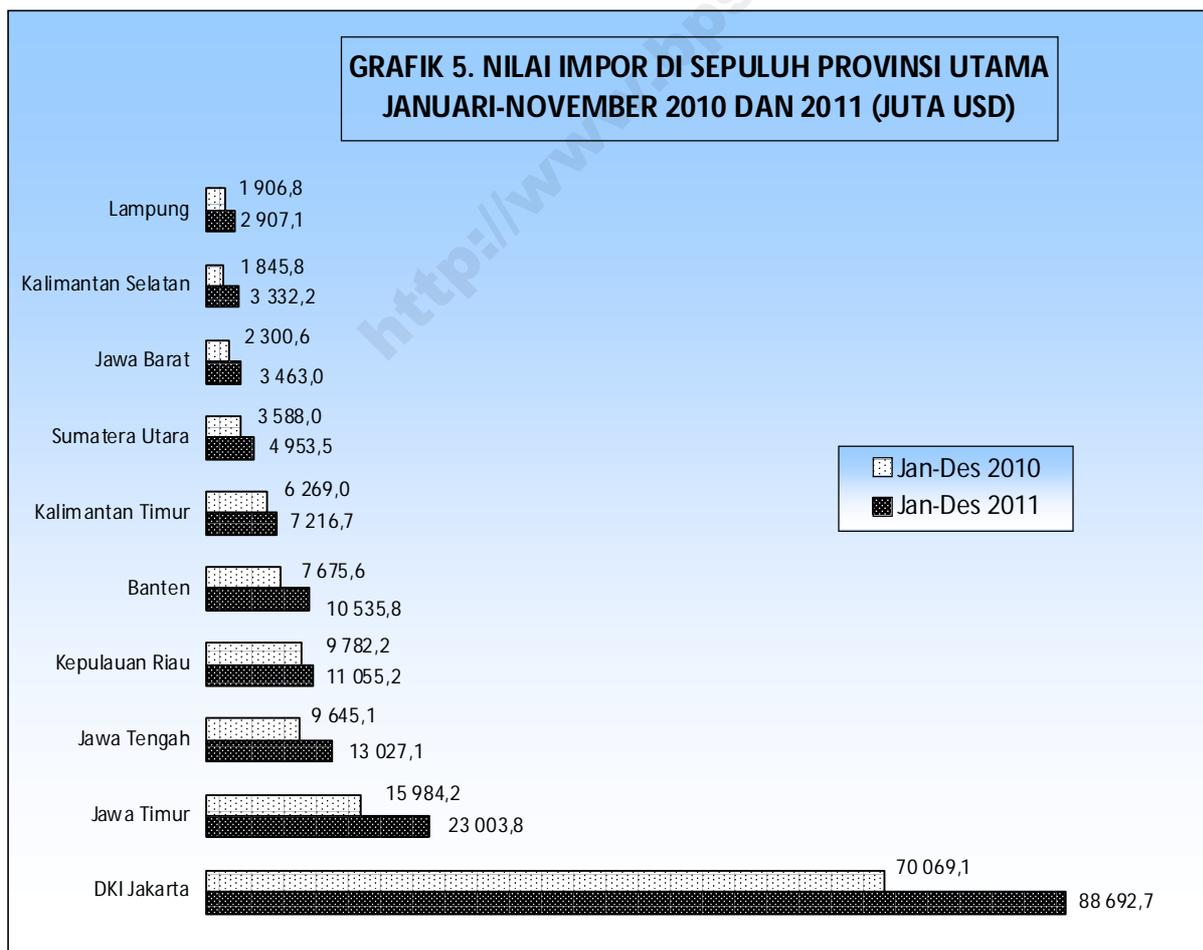
Menurut golongan barang SITC (*Standard International Trade Classification*) 1 dijit, kelompok barang utama impor selama Januari-Desember 2011 adalah kelompok *mesin dan alat angkutan* dengan nilai sebesar USD57.787,7 juta dan memberikan peran sebesar 32,57 persen dari total impor Indonesia. Dilihat dari nilainya, maka nilai impor kelompok ini meningkat sebesar 19,09 persen jika dibandingkan bulan yang sama tahun sebelumnya. Namun, dilihat dari peranan impor kelompok barang ini mengalami penurunan sebesar 3,20 poin yaitu dari 35,77 persen menjadi 32,57 persen.

**TABEL 5. IMPOR MENURUT SITC-1 DIJIT  
JANUARI-DESEMBER 2010 DAN 2011**

SITC	Januari-Desember 2010		Januari-Desember 2011		Perubahan Jan-Des 2011 thd Jan-Des 2010 (%)
	Nilai (Juta USD)	Peranan (%)	Nilai (Juta USD)	Peranan (%)	
0 Bahan Makanan dan Binatang Hidup	9 675,4	7,13	14 335,4	8,08	48,16
1 Minuman dan Tembakau	535,0	0,39	656,8	0,37	22,77
2 Bahan Baku dan Hasil Tambang	7 288,3	5,37	9 993,9	5,63	37,12
3 Minyak dan Bahan Bakar Mineral	27 505,8	20,28	40 821,0	23,01	48,41
4 Minyak Nabati dan Hewani	160,1	0,12	186,6	0,10	16,55
5 Bahan Kimia dan produknya	16 698,8	12,31	22 237,8	12,53	33,17
6 Barang-barang Buatan Pabrik	20 461,1	15,08	25 864,7	14,58	26,41
7 Mesin dan Alat Angkutan	48 524,3	35,77	57 787,7	32,57	19,09
8&9 Lainnya	4 814,5	3,55	5 551,7	3,13	15,31
<b>TOTAL IMPOR</b>	<b>135 663,3</b>	<b>100,00</b>	<b>177 435,6</b>	<b>100,00</b>	<b>30,79</b>

Impor kelompok barang SITC 1 dijit yang terbesar berikutnya adalah *minyak dan bahan bakar mineral* dengan nilai USD40.821,0 juta dengan peran sebesar 23,01 persen, diikuti oleh *barang-barang buatan pabrik* sebesar USD25.864,7 juta (14,58 persen). Selanjutnya yaitu *bahan kimia dan produknya* sebesar USD22.237,8 juta (12,53 persen), *bahan makanan dan binatang hidup* sebesar USD14.335,4 juta (8,08 persen), *bahan baku dan hasil tambang* sebesar USD9.993,9 juta (5,63 persen), *kelompok barang lainnya* sebesar USD5.551,7 juta (3,13 persen), *minuman dan tembakau* sebesar USD656,8 juta (0,37 persen), dan *minyak nabati dan hewani* sebesar USD186,6 juta (0,10 persen).

Selama Januari-Desember 2011, pelabuhan di DKI Jakarta membongkar barang impor terbesar dibanding dengan pelabuhan di provinsi lain, yaitu sebesar USD88.692,7 juta atau 49,99 persen dari total impor Indonesia. Provinsi dengan impor terbesar kedua adalah Jawa Timur yang mencapai USD23.003,8 juta (12,96 persen), diikuti Jawa Tengah USD13.027,1 juta (7,34 persen), Kepulauan Riau USD11.055,2 juta (6,23 persen), Banten USD10.535,8 juta (5,94 persen), Kalimantan Timur USD7.216,7 juta (4,07 persen), Sumatera Utara USD4.953,5 juta (2,79 persen), dan Jawa Barat sebesar USD3.463,0 juta (1,95 persen). Kemudian nilai impor yang masuk melalui provinsi Kalimantan Selatan dan Lampung masing-masing sebesar US\$3.332,2 juta (1,88 persen) dan US\$2.907,1 juta (1,64 persen). Sementara nilai impor ke provinsi lainnya masih berada di bawah USD2,1 miliar.



Jika dibanding dengan periode yang sama tahun sebelumnya, maka selama Januari-Desember 2011 nilai impor di sepuluh pelabuhan utama di atas mengalami peningkatan. Tiga provinsi diantaranya mengalami peningkatan di atas 50,0 persen, yaitu Kalimantan Selatan sebesar 80,53 persen, Lampung sebesar 52,46 persen, dan Jawa Barat sebesar 50,53 persen. Kemudian, lima provinsi utama berikutnya meningkat antara 25,0 persen sampai dengan 50,0 persen, yaitu Jawa Timur sebesar 43,92 persen, Banten sebesar 37,26 persen, Sumatera Utara sebesar 38,06 persen, Jawa Tengah sebesar 35,06 persen, dan DKI Jakarta sebesar 26,58 persen. Sementara itu, dua provinsi lainnya meningkat dibawah 25,0 persen, yaitu Kalimantan Timur dan Kepulauan Riau masing-masing sebesar 15,12 persen dan 13,01 persen.

**TABEL 6. NILAI DAN PERANAN IMPOR MENURUT PROVINSI\*)  
JANUARI-DESEMBER 2010 DAN 2011**

Provinsi	Januari-Desember 2010		Januari-Desember 2011		Perubahan Jan-Des 2011 thd Jan-Des 2010 (%)
	Nilai (Juta USD)	Peranan (%)	Nilai (Juta USD)	Peranan (%)	
Aceh	38,4	0,03	114,2	0,06	197,40
Sumatera Utara	3 588,0	2,65	4 953,5	2,79	38,06
Sumatera Barat	751,4	0,55	1 076,7	0,61	43,29
Riau	1 118,6	0,83	2 039,4	1,15	82,32
Jambi	252,5	0,19	179,3	0,10	-28,99
Sumatera Selatan	365,8	0,27	553,9	0,31	51,42
Bengkulu	5,8	0,00	33,2	0,02	472,41
Lampung	1 906,8	1,41	2 907,1	1,64	52,46
Bangka Belitung	73,7	0,05	91,6	0,05	24,29
Kepulauan Riau	9 782,2	7,21	11 055,2	6,23	13,01
DKI Jakarta	70 069,1	51,65	88 692,7	49,99	26,58
Jawa Barat	2 300,6	1,70	3 463,0	1,95	50,53
Jawa Tengah	9 645,1	7,11	13 027,1	7,34	35,06
D I Yogyakarta	1,4	0,00	1,3	0,00	-7,14
Jawa Timur	15 984,2	11,78	23 003,8	12,96	43,92
Banten	7 675,6	5,66	10 535,8	5,94	37,26
B a l i	952,6	0,70	1 048,9	0,59	10,11
Nusa Tenggara Barat	300,4	0,22	356,4	0,20	18,64
Nusa Tenggara Timur	50,6	0,04	14,1	0,01	-72,13
Kalimantan Barat	153,8	0,11	298,7	0,17	94,21
Kalimantan Tengah	58,8	0,04	88,8	0,05	51,02
Kalimantan Selatan	1 845,8	1,36	3 332,2	1,88	80,53
Kalimantan Timur	6 269,0	4,62	7 216,7	4,07	15,12
Sulawesi Utara	71,3	0,05	144,4	0,08	102,52
Sulawesi Tengah	18,7	0,01	13,1	0,01	-29,95
Sulawesi Selatan	987,3	0,73	1 398,9	0,79	41,69
Sulawesi Tenggara	1,7	0,00	204,2	0,11	11 911,76
Gorontalo	17,4	0,01	29,9	0,02	71,84
Maluku	334,0	0,25	362,3	0,20	8,47
Maluku Utara	17,2	0,01	46,0	0,03	167,44
Papua Barat	49,1	0,04	40,3	0,02	-17,92
Papua	976,4	0,72	1 112,9	0,63	13,98
<b>TOTAL IMPOR</b>	<b>135 663,3</b>	<b>100,00</b>	<b>177 435,6</b>	<b>100,00</b>	<b>30,79</b>

Keterangan : \*) = melalui pelabuhan bongkar yang terdapat di provinsi



**I-1. IMPOR MENURUT GOLONGAN BARANG HS / IMPORT BY HS COMMODITY GROUPS**  
**A. MENURUT 21 GOLONGAN BARANG (HS) / BY 21 HS COMMODITY GROUP**  
**\*\*\* DESEMBER/DECEMBER 2011 \*\*\***

H S	Uraian golongan barang Group description	Berat bersih / Net weight (Kg)		Nilai / Value C.I.F (U S \$)	
		Bulan ini Current month	Kumulatif Cum. Jan. to	Bulan ini Current month	Kumulatif Cum. Jan. to
I	Live animals; animal product	58 679 385	812 830 411	173 619 672	2 120 465 823
II	Vegetable products	1 507 392 684	17 182 069 989	789 458 045	8 906 012 682
III	Fats, oils, waxes of animal/vegetable	9 080 510	123 171 254	17 776 785	217 767 321
IV	Foodstuffs, beverages, spirits and tobacco	689 673 976	7 709 820 743	489 003 981	5 903 680 784
IX	Wood and its articles, plaiting materials	65 269 216	792 847 150	36 714 709	417 264 335
V	Mineral products	4 661 068 788	55 953 886 667	3 802 781 777	42 337 832 910
VI	Prod. of chemical or allied industries	1 377 663 499	15 349 585 176	1 435 432 603	16 359 328 704
VII	Plastics, rubber and articles there of	307 169 940	3 587 861 605	741 054 783	9 034 206 814
VIII	Raw hides, skins, leather and articles	7 374 616	92 755 123	48 608 711	632 959 006
X	Pulp, paper and articles there of	319 509 641	4 367 955 498	254 968 170	3 259 084 992
XI	Textiles & textile articles	130 443 884	1 637 703 991	659 304 930	8 530 466 277
XII	Footwear, umbrellas, artificial flowers	6 593 215	73 910 611	38 033 514	402 815 362
XIII	Cement, plaster, glass, ceramic products	131 121 619	1 140 383 980	87 434 955	840 937 448
XIV	Pearls & precious/semiprecious stones	489 333	7 849 629	9 048 396	153 590 505
XIX	Arms and amunition; parts & accesories	22 418	640 459	9 658 797	99 657 971
XV	Base metals and articles there of	1 355 283 441	12 978 891 926	1 680 191 475	17 247 731 163
XVI	Machinery, electric, electronic equipments	347 052 397	3 607 073 373	4 160 795 162	42 974 027 854
XVII	Vehicles, aircraft, and vessels	361 658 160	2 401 668 796	1 714 866 739	14 905 276 674
XVIII	Optical, photographic, musical instruments	13 107 520	107 098 728	234 184 181	2 053 008 546
XX	Miscellaneous manufactures articles.	27 481 993	292 153 526	92 355 518	1 036 732 298
XXI	Works of art, antiques special provisions	177 013	1 475 831	277 828	2 708 267
<b>TOTAL IMPORT</b>		<b>11 376 313 248</b>	<b>128 221 634 466</b>	<b>16 475 570 731</b>	<b>177 435 555 736</b>

**I-1. IMPOR MENURUT GOLONGAN BARANG (HS) / IMPORT BY HS COMMODITY GROUPS**  
**B. MENURUT GOLONGAN BARANG 2 DIJIT HS / BY COMMODITY 2 DIGITS HS**  
**\*\*\* DESEMBER/DECEMBER 2011 \*\*\***

H S	Uraian golongan barang Group description	Berat bersih / Net weight (Kg)		Nilai / Value C.I.F (U S \$)	
		Bulan ini Current month	Kumulatif Cum. Jan. to	Bulan ini Current month	Kumulatif Cum. Jan. to
01	Live animals	10 587 854	122 467 554	29 924 156	328 661 067
02	Meat and edible meat offal	14 138 751	105 003 138	42 778 866	331 854 077
03	Fish and crustaceans	10 092 721	236 416 053	14 540 907	251 158 776
04	Dairy products, bird's eggs, natural honey	23 422 562	338 711 708	83 656 247	1 162 995 358
05	Products of animal origin	437 497	10 231 958	2 719 496	45 796 545
06	Live trees and other plants	120 935	1 067 720	566 471	3 379 917
07	Edible vegetables and certain roots and tubers	67 622 777	945 283 089	40 218 068	599 083 558
08	Edible fruits and nuts	72 214 021	807 076 618	72 644 521	829 003 106
09	Coffee, tea, mate, and spices	16 003 212	124 003 697	24 163 467	482 480 296
10	Cereals	893 822 287	11 606 197 278	394 353 419	4 753 078 257
11	Products of the milling industry; malt, starches	150 639 706	1 307 354 659	68 246 983	616 596 227
12	Oil seeds and oleaginous fruits; grains, seed, and fruits	306 087 820	2 378 294 801	184 617 263	1 550 137 793
13	Lac; gums; resins and other vegetable saps and extracts	829 802	11 524 958	4 599 514	71 202 787
14	Vegetable plaiting materials; vegetable products	52 124	1 267 169	48 339	1 050 741
15	Animal or vegetable oils/fats and their cleavage products	9 080 510	123 171 254	17 776 785	217 767 321
16	Preparations of meat/fish/crustaceans/molluscs or other aquatic	669 417	5 509 426	2 343 200	17 518 409
17	Sugar and sugar confectionery	194 452 304	2 727 266 160	130 240 469	1 900 286 701
18	Cocoa and cocoa preparations	2 866 034	43 662 722	11 248 763	175 507 454
19	Preparations of cereals, flour, starch or milk; pastrycooks'	6 592 401	70 719 149	17 062 841	185 393 839
20	Preparations of vegetables, fruits, nuts or other part of plants	6 990 445	73 974 319	9 538 538	102 972 857
21	Miscellaneous edible preparations	14 044 184	196 268 119	51 402 168	643 066 655
22	Beverages, spirit, and vinegar	7 856 148	69 624 643	6 562 745	67 974 204
23	Residues and waste from the food industries	445 647 039	4 405 670 109	210 053 817	2 219 243 872
24	Tobacco and manufactured tobacco substitutes	10 556 004	117 126 096	50 551 440	591 716 793
25	Salts; sulphur; earths and stone; plastering materials, lime and	621 985 804	10 127 190 656	65 930 228	938 042 571
26	Ores, slag, and ash	40 261 664	1 874 476 215	72 698 018	559 580 312
27	Mineral fuels, mineral oils and products of their distillation	3 998 821 320	43 952 219 796	3 664 153 531	40 840 210 027
28	Inorganic chemicals	313 654 611	3 480 554 599	154 567 754	1 820 540 117
29	Organic chemicals	380 617 429	3 964 542 244	560 708 272	6 634 814 759
30	Pharmaceutical products	1 726 414	20 201 736	44 243 487	521 489 629
31	Fertilizers	564 278 916	6 406 772 391	285 035 861	2 587 532 827
32	Tanning or dyeing extracts	28 357 664	348 652 472	96 235 519	1 205 197 030
33	Essential oils and resinoids; perfumery, cosmetic or toilet	6 775 563	87 414 571	54 788 457	752 540 363
34	Soap, organic surface-active agents, washing, and lubricating	13 793 313	187 630 327	41 151 982	526 791 663
35	Albuminoidal substances; modified starches; glues; enzymes	14 365 029	197 331 718	34 619 938	401 864 317
36	Explosives; pyrotechnic products; matches; certain combustible	2 377 988	30 852 630	14 614 069	121 540 723
37	Photographic and cinematographic goods	1 178 677	14 275 546	7 560 191	89 747 394
38	Miscellaneous chemical products	50 537 895	611 356 942	141 907 073	1 697 269 882

**I-1. IMPOR MENURUT GOLONGAN BARANG (HS) / IMPORT BY HS COMMODITY GROUPS**  
**B. MENURUT GOLONGAN BARANG 2 DIJIT HS / BY COMMODITY 2 DIGITS HS**  
**\*\*\* DESEMBER/DECEMBER 2011 \*\*\***

HS	Uraian golongan barang Group description	Berat bersih / Net weight (Kg)		Nilai / Value C.I.F (US \$)	
		Bulan ini Current month	Kumulatif Cum. Jan. to	Bulan ini Current month	Kumulatif Cum. Jan. to
39	Plastics and articles thereof	258 215 202	3 043 088 790	533 439 046	6 687 478 684
40	Rubber and articles thereof	48 954 738	544 772 815	207 615 737	2 346 728 130
41	Raw hides, skins, and leather	4 446 013	58 363 061	32 594 046	459 834 222
42	Articles of leather; saddlery and harness; travel goods and similar	2 912 654	34 212 972	15 866 464	169 316 063
43	Furskins and artificial fur; manufactures thereof	15 949	179 090	148 201	3 808 721
44	Wood and articles of wood; wood charcoal	65 123 414	790 475 383	36 306 244	409 188 012
45	Cork and articles of cork	65 457	894 405	268 473	3 827 659
46	Manufactured of straw or other plaiting materials; basketware	80 345	1 477 362	139 992	4 248 664
47	Pulp of wood or of other fibrous cellulosic material; recovered	260 953 886	3 642 427 041	128 634 415	1 800 656 596
48	Paper and paperboard; articles of paper pulp or of	58 050 364	718 565 506	120 407 340	1 369 541 003
49	Printed books, newspapers, pictures, and other products of	505 391	6 962 951	5 926 415	88 887 393
50	Silk	65 944	814 598	977 696	9 466 522
51	Wool, fine or coarse animal hair; horse hair yarn, woven fabrics	403 425	4 821 966	9 348 834	100 117 388
52	Cotton	55 544 176	684 627 243	226 984 169	3 169 085 613
53	Other vegetable textile fibres; paper yarns and woven fabrics of	1 650 216	19 506 544	4 680 621	39 799 029
54	Man-made filaments	17 490 101	187 967 695	104 627 804	1 197 011 054
55	Man-made staple fibres	20 901 343	321 511 651	80 785 384	1 179 407 680
56	Wadding, felt, and non-wovens	7 173 830	82 948 837	22 832 998	303 767 521
57	Carpets and other textile floor coverings	1 141 286	17 623 564	2 898 460	39 345 459
58	Special woven fabrics; tufted textile fabrics; lace; tapestries;	1 577 316	21 738 114	21 701 529	293 657 929
59	Impregnated, coated, covered or laminated textile fabrics	7 475 453	88 014 842	43 724 969	528 819 801
60	Knitted or crocheted fabrics	11 614 531	137 744 379	104 779 322	1 265 382 167
61	Articles of apparel and clothing accessories, knitted or crocheted	1 775 475	18 086 108	14 329 962	144 228 391
62	Articles of apparel and clothing accessories, not knitted or	1 340 302	18 320 173	16 856 484	187 875 395
63	Other made up textile articles; sets; worn clothing and worn	2 290 486	33 978 277	4 776 698	72 502 328
64	Footwear, gaiters and the like; parts of such articles	4 554 521	56 855 526	33 351 450	352 627 843
65	Headgear and parts thereof	107 686	1 797 218	845 616	13 883 483
66	Umbrellas, walking sticks, seat-sticks, whips, riding crops and	1 594 032	12 666 180	2 268 666	20 160 400
67	Prepared feathers and articles; artificial flowers; articles of	336 976	2 591 687	1 567 782	16 143 636
68	Articles of stone, plaster, cement, asbestos, mica or similar	30 243 253	245 017 974	24 517 261	240 444 926
69	Ceramic products	62 261 035	524 040 676	32 606 718	269 581 468
70	Glass and glassware	38 617 331	371 325 330	30 310 976	330 911 054
71	Natural and cultured pearls, precious/semi precious stones, and	489 333	7 849 629	9 048 396	153 590 505
72	Iron and steel	1 078 540 468	10 170 896 924	869 461 536	8 580 545 509
73	Articles of iron and steel	159 555 910	1 459 605 596	390 778 395	3 573 278 503
74	Cooper and articles thereof	13 564 970	178 110 100	88 534 364	1 375 630 410
75	Nickel and articles thereof	261 524	2 500 348	3 946 721	45 163 779
76	Aluminium and articles thereof	58 626 186	640 061 047	164 928 935	1 895 959 137
78	Lead and articles thereof	6 624 846	102 185 258	14 031 056	258 681 592
79	Zinc and articles thereof	11 099 140	136 487 151	22 356 909	315 741 115
80	Tin and articles thereof	235 729	9 543 697	2 724 815	38 214 021
81	Other base metal; cermets; and articles thereof	499 324	4 116 271	8 908 359	58 130 269
82	Tools, implements, cutlery, spoon and forks, of base metal and	7 519 094	83 456 466	56 961 413	526 713 511
83	Miscellaneous articles of base metal	18 756 250	191 929 068	57 558 972	579 673 317
84	Nuclear reactors, boilers, machinery and mechanical appliances;	261 838 691	2 675 613 117	2 517 024 566	24 728 825 265
85	Electrical machinery and equipments; sound	85 213 706	931 460 256	1 643 770 596	18 245 202 589
86	Railway and tramway locomotive, mechanical traffic, and all	9 613 706	28 595 479	35 061 347	139 268 065
87	Vehicles other than railway/tramway, and parts and accessories	73 883 920	943 117 359	564 691 370	7 602 789 732
88	Aircraft and its components	813 145	8 421 501	614 505 529	3 420 855 114
89	Ships, boat, and floating structures	259 472 867	1 272 082 918	277 732 006	1 945 716 553
90	Optical, photographic, cinematographic, measuring, checking,	11 259 271	83 798 556	215 446 926	1 812 302 036
91	Clocks and watches and parts thereof	412 900	5 423 684	2 674 601	41 038 972
92	Musical instruments; parts and accessories of such articles	1 435 349	17 876 488	16 062 654	199 667 538
93	Arms and ammunition; parts and accessories thereof	22 418	640 459	9 658 797	99 657 971
94	Furnitures, bedding, mattress supports, cushions and stuffed	14 970 921	158 060 421	47 719 810	466 101 266
95	Toys, games and sports requisites; parts and accessories thereof	6 296 752	66 101 140	16 554 701	199 951 249
96	Miscellaneous manufactured articles	6 214 320	67 991 965	28 081 007	370 679 783
97	Works of arts, collectors' piece and antiques	177 013	1 475 831	277 828	2 708 267
98	Vehicles in ckd and their components	17 874 522	149 451 539	222 876 487	1 796 647 210
<b>TOTAL IMPORT</b>		<b>11 376 313 248</b>	<b>128 221 634 466</b>	<b>16 475 570 731</b>	<b>177 435 555 736</b>

**I-1. IMPOR MENURUT GOLONGAN BARANG (HS) / IMPORT BY HS COMMODITY GROUPS**  
**C. MENURUT 40 GOLONGAN BARANG (HS) TERBESAR / BY BIG 40 COMMODITIES (HS)**  
**\*\*\* DESEMBER/DECEMBER 2011 \*\*\***

HS	Uraian golongan barang Group description	Berat bersih / Net weight (Kg)		Nilai / Value C.I.F ( U S \$ )	
		Bulan ini Current month	Kumulatif Cum. Jan. to date	Bulan ini Current month	Kumulatif Cum. Jan. to date
2710111200	Motor Spirit, Premium Unleaded	852 363 371	11 104 822 228	835 379 935	11 550 528 762
2709001000	Crude Petroleum Oil	1 335 418 336	13 253 499 453	1 157 290 274	11 154 237 647
2710197100	High Speed Diesel Fuel	981 706 203	10 895 267 873	938 408 694	10 205 831 173
8802401000	Aeroplanes Of An Unladen Weight > 15,000 Kg	719 591	4 034 428	532 520 436	2 679 418 375
8517120000	Telephones For Cellular Networks/for Other Wireless Networks	1 388 691	17 016 264	223 341 529	2 397 714 530
1001901900	Other Wheat, For Human Consumption	372 463 717	5 475 147 998	144 029 841	2 158 893 270
5201000000	Cotton, Not Carded/combed.	44 144 984	546 996 903	118 291 313	1 785 829 829
2710197200	Other Diesel Fuel	192 824 292	1 875 247 999	183 134 531	1 769 665 422
1701110010	Cane Sugar, icumsa Minimal 1200	162 110 849	2 231 932 172	108 523 889	1 541 189 656
8704102200	Damper Designed For Off Highway, > 24 T Not Ckd	9 695 725	131 907 300	117 483 855	1 533 046 991
3104200000	Potassium Chloride	302 234 915	3 119 333 205	156 807 675	1 443 828 748
8429520000	Mach With A 360, revolving Super Struct, Mech Shovels, excavato	33 170 939	268 278 034	162 993 665	1 393 813 589
2304000000	Oil-cake&other Solid Residues, in Pellet Form, From The Extract C	322 821 715	2 938 555 836	133 070 104	1 321 037 723
1201009000	Other Soya Beans, Whether Or Not Broken	283 520 999	2 087 985 989	157 981 038	1 245 665 133
2710117000	Naphtha, Reformate Or Preparations For Preparing Spirits	137 248 748	1 267 996 292	131 102 692	1 211 803 437
1006309000	Other Milled Rice, Whether/not Polished Or Glazed	228 811 490	2 204 642 987	135 014 406	1 181 730 482
7207121000	Slabs Of Iron/non Alloy, Cont.< 0,25% Of Carbon, Other Than Squ	246 936 767	1 702 339 401	161 218 617	1 147 831 498
8542390000	Other Electronic Integrated Circuits	297 979	4 195 266	98 217 399	1 121 516 117
8471302000	Laptop Incl Notebooks	1 213 412	14 777 489	91 716 989	1 088 107 761
1005909000	Maize (corn), Other Than Seeds	197 428 807	3 144 420 852	60 908 155	1 002 242 606
2902430000	P-xylene	25 076 830	623 773 147	35 075 756	973 718 355
3902102000	Polypropylene In Granule Form	50 391 185	607 183 595	73 522 589	962 115 489
8529905900	Other Pcb	623 024	7 708 459	61 031 109	795 876 520
2710197900	Other Fuel Oils	79 077 269	1 211 252 557	55 135 126	793 974 859
2901210000	Ethylene	115 710 458	674 594 543	123 200 106	792 682 165
9801202000	Vhcls Of Head 8704 With 5 Ton < Gross Weight <= 24 Ton, Incmp	10 018 979	63 367 130	130 106 284	779 100 878
7204490000	Other Ferrous Waste And Scrap :	206 056 960	1 711 181 168	93 775 491	751 230 074
2711130000	Liquid Butanes	106 822 929	838 683 067	88 918 782	736 750 806
8431499000	Oth Parts Of Machinery Of Heading 84.26, 84.29/84.30	11 555 697	104 744 280	86 388 106	714 731 957
2710191400	Aviation Turbine Fuel (jet Fuel) Having A Flash Point Of Less Than	48 510 061	682 092 338	49 390 676	690 115 144
8517709900	Other Parts In Subheading 85.17.70	336 684	4 572 216	64 716 001	677 936 669
2711120000	Liquid Propane	67 742 354	795 084 942	52 655 022	674 627 862
7403110000	Refined Copper For Cathodes And Sections Of Cathodes	4 816 708	69 882 257	37 395 866	639 969 814
4702000000	Chemical Wood Pulp, Dissolving Grades.	37 828 408	451 549 052	42 702 748	530 636 160
8517625300	Other Transmission Apparatus For Radio- Telephony/radio-teleg	95 858	2 187 340	46 993 460	513 674 201
8443910000	Part & Accessori Of Print Machinery Used For Print By Componer	1 687 471	11 723 397	70 067 457	499 784 912
2905310000	Ethylene Glycol (ethanediol)	34 207 943	386 041 895	43 747 719	492 749 822
7601100000	Aluminium, Not Alloyed	19 785 725	197 973 338	43 570 908	491 407 732
8538902900	Other Parts Of Boards,panels Consoles, For Voltage > 1000 Volt	623 763	8 765 804	30 884 649	481 408 242
8708999300	Other Parts, acces For Other Vehicles Of Heading 87.03	3 016 061	51 952 322	33 427 892	475 433 106

**I-2 IMPOR MENURUT GOLONGAN BARANG SITC / IMPORT BY SITC COMMODITY GROUPS**  
**\*\*\* DESEMBER/DECEMBER 2011 \*\*\***

SITC	Uraian golongan barang Group description	Berat bersih / Net weight (Kg)		Nilai / Value C.I.F. (US \$)	
		Bulan ini Current month	Kumulatif Cum. Jan. to date	Bulan ini Current month	Kumulatif Cum. Jan. to date
<b>A. By Commodity 1 digit SITC</b>					
0	Bahan makanan dan binatang hidup	1 851 044 /45	22 566 390 183	1 167 091 481	14 335 343 /85
1	Minuman dan tembakau	18 345 483	185 424 644	56 980 807	656 773 848
2	Bahan mentah	1 485 648 939	20 128 560 574	851 146 246	9 993 889 522
3	Bahan bakar, bahan penyemir, dsb	3 995 896 380	43 923 089 330	3 662 317 /39	40 821 043 113
4	Minyak/lemak nabati dan hewan	8 444 070	103 511 653	15 358 186	186 634 408
5	Bahan kimia	1 644 924 860	18 250 885 526	1 909 039 827	22 237 824 469
6	Hasil industri menurut bahan	1 585 367 498	16 212 097 153	2 405 142 423	25 864 /02 569
7	Mesin dan alat pengangkutan	709 245 851	6 008 411 123	5 883 051 643	57 /87 658 951
8	Hasil industri lainnya	77 390 510	843 095 038	522 030 998	5 481 437 191
9	Barang dan transaksi khusus lainnya	4 912	169 242	3 411 381	70 247 880
<b>TOTAL IMPORT</b>		<b>11 376 313 248</b>	<b>128 221 634 466</b>	<b>16 475 570 731</b>	<b>177 435 555 736</b>
<b>B. By Commodity 2 digit SITC</b>					
00	Live animal for food	10 587 854	122 467 554	29 924 156	328 661 067
01	Meat and meat preparations	14 405 082	106 931 019	43 975 284	338 833 086
02	Dairy product and eggs	23 524 135	338 147 837	84 097 400	1 162 /64 604
03	Fish, crustaceans, molluscs and their preparations	10 490 822	239 979 104	15 /41 689	261 676 036
04	Cereals and cereal preparations	967 137 552	12 378 129 423	430 484 478	5 136 411 260
05	Fruits and vegetables	147 483 424	1 831 456 485	123 323 561	1 537 698 693
06	Sugar, sugar preparations, and honey	194 573 821	2 729 810 041	130 625 329	1 908 393 206
07	Coffee, tea, cocoa, and spices	19 947 894	179 879 489	43 176 934	737 556 220
08	Feeding stuff for animals	445 683 358	4 407 848 097	210 078 651	2 220 159 491
09	Miscellaneous food preparations	17 210 803	231 741 134	55 723 999	703 190 122
11	Beverages	7 789 479	68 298 548	6 429 367	65 057 055
12	Tobacco and tobacco manufactured	10 556 004	117 126 096	50 551 440	591 /16 793
21	Hides, skins and furskins	920 412	12 477 916	506 185	8 076 620
22	Oil seeds, nuts, and kernels	305 168 009	2 368 289 105	180 981 829	1 521 273 665
23	Crude rubber	27 912 787	312 230 059	86 539 467	1 025 348 833
24	Wood, lumber, and cork	13 472 984	232 792 124	8 773 379	136 893 281
25	Pulp and waste paper	260 953 886	3 642 427 041	128 634 415	1 800 656 596
26	Textile fibres and their waste	61 337 824	817 869 320	169 431 606	2 562 036 390
27	Crude fertilizers and crude minerals	498 147 129	8 180 864 809	67 269 752	859 964 304
28	Metalliferous ores and metal scraps	315 443 668	4 530 517 666	203 497 814	1 931 163 571
29	Crude animals and vegetable materials, nes	2 291 640	31 092 534	11 511 805	148 476 262
32	Coal, coke, and briquettes	9 175 875	115 166 331	3 819 207	41 994 933
33	Petroleum and petroleum products	3 872 134 221	42 173 521 287	3 516 745 991	39 366 431 494
34	Gas; natural and manufactured	174 576 033	1 633 933 057	141 747 582	1 412 541 437
35	Electric current	10 311	468 655	4 959	75 249
41	Animal oils and fats	2 094 398	11 952 231	3 873 227	30 493 327
42	Fixed vegetable oils/fats	3 852 001	57 237 595	6 548 481	87 651 975
43	Animal vegetable oils/fats	2 497 671	34 321 827	4 936 478	68 489 106
51	Organic chemicals	382 029 488	3 999 257 204	550 519 323	6 448 346 132
52	Inorganic chemicals	267 084 365	3 039 221 821	135 457 338	1 629 680 065
53	Dyeing, tanning, and colouring materials	28 754 324	354 312 671	96 495 678	1 210 060 536
54	Medical and pharmaceutical products	2 876 225	34 716 004	64 336 631	876 180 496
55	Essential oils and perfumery materials	13 797 278	190 804 309	75 452 300	1 036 679 904
56	Manufactured fertilizers	563 224 592	6 394 668 912	284 073 188	2 579 881 007
57	Plastics in primary forms	275 643 445	2 517 543 000	395 950 044	4 946 494 639
58	Plastics in non-primary forms	26 337 995	327 099 339	73 756 125	979 688 871
59	Chemical materials and its products, nes	145 177 148	1 393 262 266	232 999 200	2 590 812 879
61	Leather, leather med, nes	3 641 636	46 514 631	32 534 941	458 427 /30
62	Rubber manufactured, nes	20 787 951	230 279 331	119 149 746	1 305 088 216
63	Wood and cork manufactured	51 715 887	558 577 664	27 801 338	276 122 390
64	Paper, paperboard, and manufactured thereof	57 148 466	708 601 771	109 687 522	1 244 016 626
65	Textile yarns, fabrics, and their products	66 898 848	794 887 945	459 974 925	5 654 238 007
66	Non metallic minerals manufactured	267 751 226	3 149 836 105	97 571 081	956 061 332
67	Iron and steel	968 109 851	8 938 756 348	985 096 390	9 317 /26 995
68	Non ferrous metals	79 872 125	948 099 635	268 767 /01	3 504 924 533
69	Manufactured of metal, nes	75 441 508	836 543 723	304 672 /79	3 148 096 740
71	Power generating machine and equipments	44 751 797	504 600 559	449 376 594	4 625 069 618
72	Machinery specialized for particular industry	111 807 448	1 070 003 519	942 305 047	8 646 288 551
73	Metalworking machinery	14 236 252	139 357 150	136 440 242	1 261 270 661
74	General industrial machinery and equipments	96 198 545	1 004 871 668	859 075 645	8 366 426 936
75	Office machinery and automatic data processing	8 042 832	98 240 591	259 123 309	3 040 336 823
76	Telecommunication and reproducers apparatus	14 423 543	170 597 775	681 662 655	7 443 490 770
77	Electrical machinery and apparatus	59 390 655	636 307 975	849 476 404	9 649 867 655
78	Road vehicles	97 448 528	1 078 694 235	785 975 931	9 278 /59 209
79	Other transportation equipments	268 946 251	1 305 743 651	919 675 876	5 476 148 728
81	Sanitary, plumbing, and fittings	6 481 066	79 678 294	23 885 993	260 877 /116
82	Furniture	11 145 886	113 779 530	29 056 245	294 362 041
83	Traveling goods	2 640 126	31 848 952	13 590 413	147 969 141
84	Clothing	4 255 755	49 199 623	38 328 191	416 542 031
85	Footwear	4 554 521	56 855 526	33 351 450	352 627 843
87	Professional, scientific, and contractor instruments	10 192 875	68 102 750	164 529 141	1 374 127 /199
88	Photographic apparatus, equipments and optics	2 495 771	35 057 486	37 899 413	356 476 /31
89	Miscellaneous manufactured articles	35 624 570	409 772 877	181 390 152	2 278 455 089
96	Coin; not being legal tender	4 572	159 116	27 386	654 /20
97	Gold; non monetary	340	10 126	3 383 995	69 593 160
<b>TOTAL IMPORT</b>		<b>11 376 313 248</b>	<b>128 221 634 466</b>	<b>16 475 570 731</b>	<b>177 435 555 736</b>

**I-2. IMPOR MENURUT GOLONGAN BARANG SITC / IMPORT BY SITC COMMODITY GROUPS**  
**\*\*\* DESEMBER/DECEMBER 2011 \*\*\***

SITC	Uraian golongan barang Group description	Berat bersih/ Net weight (Kg)		Nilai/Value C.I.F (US\$)	
		Bulan ini Current month	Kumulatif Cum.Jan.to date	Bulan ini Current month	Kumulatif Cum.Jan.to date
<b>C. By Commodity 3 digit SITC</b>					
001	Live Animals Other Than Fish	10 587 854	122 467 554	29 924 156	328 661 067
011	Meat Of Bovine Animals Fresh, Chilled Or Frozen	7 866 290	65 022 487	27 929 382	234 265 843
012	Other Meat, Other Edible Meat Offal, Fresh, Chilled Or Frozen	6 237 521	39 852 050	14 626 234	96 699 886
016	Meat And Edible Meat Offal, Salted, Dried, Edible Flour Of Meat	34 940	128 871	223 250	888 633
017	Meat And Edible Meat Offal, Prepared Or Preserved	266 331	1 927 611	1 136 418	6 978 724
022	Milk,cream, And Milk Products Other Than Butter Or Cheese	21 268 957	304 331 410	72 550 330	986 095 241
023	Butter And Other Fats From Milk	637 741	14 840 472	3 484 612	85 887 259
024	Cheese And Curds	1 528 238	17 717 022	7 553 360	84 356 377
025	Eggs, Birds, And Egg Yolks; Fresh, Dried Or Otherwise Preserved	89 199	1 258 933	509 098	6 425 727
034	Fish, Fresh, Chilled Or Frozen	9 228 232	213 565 839	8 819 933	178 791 509
035	Fish, Dried Salted Or In Brine; Smoked Fish	24 056	9 910 638	260 930	10 480 001
036	Crustaceans, Molluscs, And Aquatic Invertebrates	840 433	12 939 306	5 460 044	61 886 981
037	Fish, Crustaceans, Molluscs, And Other Aquatic Invertebrates;	398 101	3 563 321	1 200 782	10 517 545
041	Wheat And Meslin, Unmilled	373 738 578	5 604 860 389	144 426 847	2 193 986 487
042	Rice	295 212 449	2 750 476 180	178 306 921	1 513 163 507
043	Barley, Unmilled	0	22 500	0	9 500
044	Maize, Unmilled	197 815 860	3 207 656 525	61 193 343	1 028 526 693
045	Cereals, Unmilled	27 055 400	43 181 684	10 426 308	17 392 070
046	Meal And Flour Of Wheat And Flour Of Meslin	64 098 078	686 003 352	26 150 630	284 645 938
047	Other Cereal Meals And Flours	855 330	7 788 692	371 340	3 298 028
048	Cereal Preparations And Preparations Of Flours/starchs Of Fruit	8 361 857	78 140 101	9 609 089	95 389 037
054	Vegetables, Fresh, Chilled, Frozen Or Simply Preserved	66 800 239	935 665 417	38 203 991	577 756 733
056	Vegetables, Roots And Tubers, Prepared Or Preserved Nes	4 816 124	53 631 270	7 235 052	76 029 034
057	Fruit And Nut; Fresh Or Dried	72 171 765	806 345 172	72 421 603	826 476 831
058	Fruits, Preserved And Preparations	2 660 200	22 846 445	3 350 206	31 736 456
059	Fruit And Vegetable Juices	1 035 096	12 968 181	2 112 709	25 699 639
061	Sugar, Molasses, And Honey	193 578 714	2 719 315 142	127 517 218	1 877 118 270
062	Sugar Confectionery	995 107	10 494 899	3 108 111	31 274 936
071	Coffee And Coffee Substitutes	4 506 475	29 260 796	15 264 127	122 242 645
072	Cocoa	2 410 407	34 774 906	9 467 761	136 750 877
073	Chocolate And Other Food Preparations Containing Cocoa	455 627	8 887 816	1 781 002	38 756 577
074	Tea And Mate	2 804 039	20 871 431	3 165 208	33 763 303
075	Spices	9 771 346	86 084 540	13 498 836	406 042 818
081	Feeding Stuff For Animals	445 683 358	4 407 848 097	210 078 651	2 220 159 491
091	Margarine And Shortening	632 150	7 384 982	2 396 096	27 968 410
098	Edible Products And Preparations	16 578 653	224 356 152	53 327 903	675 221 712
111	Non-alcoholic Beverages, Nes	7 659 794	67 125 099	5 344 993	54 424 493
112	Alcoholic Beverages	129 685	1 173 449	1 084 374	10 632 562
121	Tobacco, Unmanufactured And Refused	9 589 894	106 570 455	41 660 027	507 188 013
122	Tobacco, Manufactured	966 110	10 555 641	8 891 413	84 528 780
211	Hides And Skins, Raw	920 412	12 475 488	506 185	7 603 798
212	Furskins, Raw	0	2 428	0	472 822
222	Oil Seeds Use For Extraction Ofsoft Fixed Vegetable Oils	304 968 758	2 362 997 061	180 119 050	1 514 434 072
223	Oil Seeds Use For Extraction Of Other Fixed Vegetable Oils	199 251	5 292 044	862 779	6 839 593
231	Natural Rubber Latex;natural Rubber And Similar Natural Gums	1 882 149	16 668 040	6 094 105	62 547 022
232	Synthetic Rubber Latex, Synthetic/reclaimed Rubber	26 030 638	295 562 019	80 445 356	962 801 811
244	Cork,natural,raw And Waste	7 189	118 508	17 388	362 767
245	Fuel Wood And Wood Charcoal	780 768	19 742 026	244 840	5 844 726
246	Wood In Chips Or Particles And Waste	23 393	12 675 759	30 265	2 502 239
247	Wood In The Rough Or Roughly Squared	1 668 091	39 485 799	723 743	15 336 107
248	Wood, simply Worked And Railway Sleeper Of Wood	10 993 543	160 770 032	7 757 143	112 847 442
251	Pulp And Waste Paper	260 953 886	3 642 427 041	128 634 415	1 800 656 596
261	Silk	2 127	10 740	1 027	44 435
263	Cotton	44 162 973	547 420 561	118 420 679	1 788 223 154
264	Jute And Other Textile Bast Fibres	315 033	2 086 876	464 570	3 338 783
265	Vegetable Textile Fibres,raw Or Processed;waste Of These Fibres	89 249	1 971 701	72 087	1 878 698
266	Synthetic Fibres Suitable For Spinning	10 795 599	195 056 713	27 497 952	489 614 366
267	Other Man-made Fibres Suitable For Spinning And Waste	5 241 309	63 972 633	20 719 010	254 557 137
268	Wool And Other Animal Hair	131 580	1 444 198	1 714 652	16 732 373
269	Old Clothing And Other Old Textile Articles; Rags	599 954	5 905 898	541 629	7 647 444
272	Fertilizers, Crude	1 110 238	909 440 572	1 169 393	137 929 767
273	Stone, Sand And Gravel	184 197 924	2 431 648 415	8 615 905	107 669 446
274	Sulphur And Unroasted Iron Pyrites	22 089 566	406 477 160	5 196 822	92 026 165
277	Natural Abrasives	5 400 121	25 512 624	1 903 578	8 776 067
278	Other Crude Minerals	285 349 880	4 407 786 038	44 384 054	513 562 859
281	Iron Ore And Concentrates	16 941 850	1 804 264 527	2 062 344	406 683 074
282	Waste And Scrap Metal Of Iron/steel	224 300 528	2 156 937 848	102 593 398	968 804 486
283	Copper Ores And Concentrates	21 605 287	33 234 729	67 771 198	107 019 405
284	Nickel Ores And Concentrates	1	1 787	109	14 209
285	Aluminium Ores And Concentrates	46 609 271	441 864 298	19 145 037	191 280 909
286	Ores And Concentrates Of Uraniumand Thorium	0	8	0	3 232
287	Ores And Concentrates Of Basemetals	1 675 472	36 713 970	2 810 523	48 401 536
288	Non-ferrous Base Metal Waste And Scraps	4 311 227	57 497 557	9 095 831	208 702 997
289	Ores And Concentrates Of Precious Metals; Waste,scraps	32	2 942	19 374	253 723
291	Crude Animal Materials	437 497	10 231 958	2 719 496	45 796 545
292	Crude Vegetable Materials	1 854 143	20 860 576	8 792 309	102 679 717
321	Coals, Pulverized Or Not	2 711 433	42 449 206	940 197	12 547 751

**I-2. IMPOR MENURUT GOLONGAN BARANG SITC / IMPORT BY SITC COMMODITY GROUPS**  
**\*\*\* DESEMBER/DECEMBER 2011 \*\*\***

SITC	Uraian golongan barang Group description	Berat bersih/ Net weight (Kg)		Nilai/ Value C.I.F (US\$)	
		Bulan ini Current month	Kumulatif Cum.Jan.to date	Bulan ini Current month	Kumulatif Cum.Jan.to date
<b>C. By Commodity 3 digit SITC</b>					
322	Briquettes, Lignite And Peat	285 096	3 337 899	264 123	1 362 801
325	Coke And Semi Coke Of Coal/lignite/peat	6 179 286	69 379 226	2 614 887	28 084 381
333	Petroleum Oil, Crude	1 335 432 593	13 253 587 806	1 157 322 854	11 154 455 409
334	Petroleum Products, Refined	2 344 404 381	28 195 118 024	2 278 331 592	27 721 792 822
335	Residual Petroleum Products, And Related Materials	132 297 247	724 815 457	81 091 545	490 183 263
342	Liquefied Propane And Butane	174 565 283	1 633 768 009	141 573 804	1 411 378 668
343	Natural Gas, Liquefied Or Not	0	14 804	0	17 129
344	Petroleum Gases And Other Gas	10 201	147 771	162 543	1 083 837
345	Coal Gas, Water Gas And Similar Gas	549	2 473	11 235	61 803
351	Electric Currents	10 311	468 655	4 959	75 249
411	Animal Oils And Fats	2 094 398	11 952 231	3 873 227	30 493 327
421	Fixed Vegetable Fats And Oils Soft,crude,refined Or Fractioned	3 396 203	27 179 441	5 627 530	47 617 591
422	Fixed Vegetable Fats And Oils Solid,crude,refined Or Fractioned	455 798	30 058 154	920 951	40 034 384
431	Animal And Vegetable Oil; Fat Processed And Their Wax	2 497 671	34 321 827	4 936 478	68 489 106
511	Hydrocarbon And Their Halogenated, Nitrated Derivatives	241 313 023	2 148 622 465	289 273 585	2 935 025 706
512	Alcohols,phenols,phenol-alcohols And Their Halogenated	64 049 237	897 342 574	79 228 111	1 065 418 118
513	Carboxylic Acids,and Their Anhydrides,halides,peroxides	40 167 193	451 257 601	60 577 657	749 090 329
514	Nitrogen-function Compounds	15 761 589	189 554 762	38 509 425	539 477 224
515	Organo-inorganic And Heterocyclic Compounds	11 652 453	168 052 768	56 231 396	790 782 493
516	Other Organic Chemicals	9 085 993	144 427 034	26 699 149	368 552 262
522	Inorganic Chemical Elements, Oxides And Halogen Salts	87 473 907	1 183 490 790	67 404 864	880 625 590
523	Metallicsalts And Peroxysalts	176 084 295	1 824 888 408	64 716 070	703 827 638
524	Other Inorganic Chemicals;chemical Compound Of Precious Metals	3 523 020	30 738 175	3 178 039	37 334 766
525	Radioactive And Associated Materials	3 143	104 448	158 365	7 892 071
531	Synthetic Organic; Colouring Matter	5 039 066	65 600 113	26 041 045	356 306 374
532	Dyeing/tanning Extracts And Synthetic Tanning Materials	389 173	6 673 226	812 035	14 206 550
533	Pigments, Paints, Varnishes, And Related Materials	23 326 085	282 039 332	69 642 598	839 547 612
541	Medicinal And Pharmaceutical Products	1 368 515	17 962 324	35 075 465	456 391 646
542	Medicaments, Including Veterinary Medicaments	1 507 710	16 753 680	29 261 166	359 788 850
551	Essential Oils, Perfumes, And Flavour Materials	1 687 551	29 749 414	24 413 872	359 959 724
553	Perfumery, Cosmetics, And Toilet Preparations	5 088 012	57 665 157	30 374 585	392 580 639
554	Soap,cleansing And Polishing Preparations	7 021 715	103 389 738	20 663 843	284 139 541
562	Fertilizers, Manufactured	563 224 592	6 394 668 912	284 073 188	2 579 881 007
571	Polymers Of Ethylene In Primary Forms	65 120 688	677 310 557	93 720 048	1 069 589 266
572	Polimers Of Styrene In Primary Forms	16 548 277	180 722 117	35 237 916	412 999 549
573	Polimers Of Vinyl Chloride In Primary Forms	4 776 235	67 992 622	6 240 049	104 602 784
574	Poliacetals And Polycarbon In Primary Forms	25 565 366	273 613 517	62 686 377	729 143 006
575	Other Plastics In Primary Forms	97 979 795	1 227 369 429	194 108 993	2 564 045 582
579	Waste And Scrap Of Plastics	5 653 084	90 534 758	3 956 661	66 114 452
581	Tubes, Pipes, And Hoses Of Plastics	2 134 342	27 391 928	10 267 749	144 523 118
582	Plates, Sheets, And Film Of Plastics	23 775 519	296 007 437	61 623 698	815 294 321
583	Monofilament And Rod Of Plastics	428 134	3 699 974	1 864 678	19 871 372
591	Disinfectants, Insecticides, And Fungicides Put In Forms	4 416 021	54 708 723	23 417 761	280 391 816
592	Starches, Inulin, And Wheat Glutental Buminoidal Substances; Glues	93 386 581	752 365 040	66 268 665	659 868 712
593	Explosive And Pyrotechnic Products	2 368 417	30 683 898	14 429 252	118 917 768
597	Additive For Mineral Oils	9 547 903	143 983 928	34 967 909	443 600 592
598	Miscellaneous Chemical Products	35 458 221	411 512 186	93 915 363	1 087 922 239
599	Residuall Products Of The Chemical Or Allied Industries, N.e.s	5	8 491	250	111 752
611	Leathers	3 525 601	45 887 573	32 087 861	452 230 424
612	Manufactures And Composition Leathers	115 897	589 798	442 077	4 794 499
613	Furskins, Tanned Or Dressed	138	37 260	5 003	1 402 807
621	Materials Of Rubber	3 819 014	48 365 159	25 923 148	273 719 409
625	Rubber Tyre,tyre Cases,tyre Treads,inner Tubes, And Tyre Flaps	11 958 526	131 739 506	54 274 572	584 222 758
629	Articles Of Rubbers	5 010 411	50 174 666	38 952 026	447 146 049
633	Cork Manufactures	58 268	775 897	251 085	3 464 892
634	Veneers,plywood,improved/reconstituted Wood Worked	50 064 855	543 331 841	25 301 929	249 509 290
635	Wood Manufactures	1 592 764	14 469 926	2 248 324	23 148 208
641	Papers And Paperboards	45 029 928	573 022 985	69 598 007	812 282 144
642	Paper And Paperboard Cut To Size/shape And Article Of Papers	12 118 538	135 578 786	40 089 515	431 734 482
651	Textile Yarns	14 394 668	152 679 378	46 222 008	555 190 406
652	Cotton Fabrics, Woven	9 986 084	119 622 072	103 219 588	1 297 765 435
653	Fabrics, Woven, Of Man-made Fibres	11 250 922	140 061 306	99 261 878	1 205 418 066
654	Textile Fabrics, Woven, Other Than Of Cotton Or Man-made Fibres	781 914	8 542 904	12 335 202	117 958 890
655	Knitted Or Crocheted Fabrics	11 614 531	137 744 379	104 779 322	1 265 382 167
656	Tulle,lace,embroidery,ribbons,trimmings And Other Small Wares	1 490 660	19 694 069	20 503 749	268 267 915
657	Special Yarns, textile Fabrics	14 537 925	170 694 936	66 406 734	839 191 225
658	Made-up Articles, Wholly/chiefly Of Textile Materials	1 691 138	28 082 735	4 239 770	64 984 092
659	Floor Coverings	1 151 006	17 766 166	2 946 674	40 079 811
661	Lime,cement And Fabricated Construction Materials	137 976 634	2 084 599 516	13 390 989	149 001 572
662	Clay And Refractory Construction Materials	61 640 493	508 119 517	29 629 315	231 298 395
663	Mineral Manufactures	22 804 429	173 261 199	24 001 209	247 466 371
664	Glass	26 213 260	241 646 805	18 437 953	198 163 429
665	Glassware	11 495 506	118 243 165	10 644 976	114 840 170
666	Pottery	1 618 361	23 929 518	1 360 610	14 449 004
667	Pearl, Precious And Semi Precious Stones	2 543	36 385	52 029	842 391
671	Pig Iron,spiegeleisen,sponge Iron, And Ferro-alloys	16 474 326	300 063 366	14 166 539	224 418 878
672	Ingots And Other Iron/steel In Primary Forms	321 084 847	2 175 153 943	216 905 083	1 560 976 166

**I-2. IMPOR MENURUT GOLONGAN BARANG SITC / IMPORT BY SITC COMMODITY GROUPS**  
**\*\*\* DESEMBER/DECEMBER 2011 \*\*\***

SITC	Uraian golongan barang Group description	Berat bersih/ Net weight (Kg)		Nilai/ Value C.I.F (US\$)	
		Bulan ini Current month	Kumulatif Cum.Jan.to date	Bulan ini Current month	Kumulatif Cum.Jan.to date
<b>C. By Commodity 3 digit SITC</b>					
673	Flat Rolled Products, Not Clad	277 423 092	2 913 253 594	241 291 396	2 545 772 687
674	Flat Rolled Products, Clad Or Plated	65 780 959	763 742 856	74 343 443	877 592 892
675	Flat Rolled Products And Alloy Steels	48 696 865	650 564 546	86 101 667	1 020 408 485
676	Iron/steel Bars, Rods, Angels, Shaped And Sections	114 249 103	1 047 996 025	116 585 446	1 124 016 459
677	Rail/railway And Tractor Construction Of Iron/steel Materials	3 073 315	42 398 002	7 034 088	60 803 682
678	Wire Of Iron/steel	11 612 426	176 393 071	18 423 726	272 728 481
679	Tubes, Pipes, Hollow Profile, Pipe Fitting Of Iron/steel	109 714 918	869 190 945	210 245 002	1 631 009 265
681	Silver, Platinum, And Other Metal Of The Platinum Groups	3 870	144 133	1 289 134	27 352 214
682	Copper	12 064 209	153 341 655	79 726 424	1 171 376 926
683	Nickel	185 350	1 784 061	2 847 998	33 829 004
684	Aluminium	50 415 654	557 661 900	142 550 424	1 657 339 560
685	Lead	6 306 340	99 816 584	13 405 140	250 836 525
686	Zinc	10 439 778	129 958 465	20 440 731	299 640 059
687	Tin	89 865	2 078 438	2 010 196	26 403 508
689	Miscellaneous Non-ferrous Basemetals Employed In Metallurgy	367 059	3 314 399	6 497 654	38 146 737
691	Structures And Parts Of Iron/steel Or Aluminium	10 887 607	114 183 907	23 594 767	308 328 339
692	Metal Containers For Storage And Transportations	4 223 516	46 125 009	26 585 137	194 676 342
693	Wire Products And Fencing Grills	5 936 334	78 788 015	15 674 152	167 878 248
694	Nails, Screws, Nuts, Bolts, Rivets Of Iron/steel Or Copper	11 064 046	116 150 262	58 537 783	617 629 222
695	Tools For Used In The Hand Or In Machines	6 064 898	64 868 241	52 366 456	466 574 632
696	Cutlery	1 225 816	16 112 134	4 360 225	57 534 620
697	Household Equipment Of Base Metals	5 290 745	52 896 972	13 181 499	132 826 415
699	Manufactures Of Base Metals	30 748 546	347 419 183	110 372 760	1 202 648 922
711	Steam And Other Vapour Generating Boilers And Parts	7 644 304	91 949 475	41 245 494	471 280 637
712	Steam Or Other Generating Boilers And Parts	4 514 020	42 403 125	47 122 168	408 298 261
713	Internal Combustion Piston Engines And Parts	16 756 565	196 113 662	187 182 878	1 969 717 426
714	Engines And Motors, Non-electric And Parts	863 614	5 386 036	46 189 083	457 977 825
716	Rotating Electric Plants And Parts	13 957 984	153 812 437	112 933 927	1 127 938 443
718	Other Power Generating Machines And Parts	1 015 310	14 935 824	14 703 044	189 857 026
721	Agricultural Machinery And Parts	2 183 788	28 324 168	15 138 651	196 527 946
722	Tractors	575 369	8 549 096	4 369 463	59 653 584
723	Civil Engineering And Contractor Plants And Equipments/parts	67 452 948	604 432 161	461 029 742	3 831 072 397
724	Textile/leather Machinery And Parts	10 577 354	112 127 277	86 168 052	952 077 337
725	Papermill/pulpmill Machinery And Paper Cutting Machines	3 807 614	44 520 135	57 510 679	519 852 230
726	Printing/book Binding Machinery And Parts	3 354 528	26 630 613	90 187 457	679 155 325
727	Food Processing Machines And Parts	5 132 276	46 532 394	40 028 411	403 888 208
728	Other Machines And Equipment Specialized For Particular Industry	18 723 571	198 887 675	187 872 592	2 004 061 524
731	Machine Tools By Removing Metal	3 773 539	38 156 989	43 837 055	439 417 861
733	Machine Tool For Working Metals	5 972 515	45 603 405	38 373 026	335 340 165
735	Parts Of Machine Tools	549 060	5 314 498	13 697 809	118 991 944
737	Metalworking Machinery And Parts	3 941 138	50 282 258	40 532 352	367 520 691
741	Heating And Cooling Equipments And Parts	19 435 042	191 650 269	160 990 343	1 432 078 535
742	Pumps For Liquid And Parts	8 170 445	86 703 336	105 727 600	911 013 225
743	Pumps, Compressors, Fans, Blowers, Centrifuges, And Parts	14 290 609	162 247 712	131 849 603	1 223 645 098
744	Mechanical Handling Equipments And Parts	26 183 128	253 865 482	142 850 727	1 276 424 190
745	Other Non-electical Machinery, Tools, And Mechanical Apparatus	4 007 815	41 127 134	44 732 519	559 818 584
746	Ball Or Roller Bearings	3 939 537	48 014 489	44 598 422	511 260 383
747	Taps, Cocks, And Valves For Pipes	5 209 943	56 785 957	65 684 742	682 456 687
748	Transmission Shafts And Cranks	11 038 215	129 621 240	110 640 307	1 273 868 811
749	Non-electric Parts And Accessories Of Machineries	3 923 811	34 856 049	52 001 382	495 861 423
751	Office Machines	3 192 209	35 849 469	48 888 201	527 625 099
752	Automatic Data Processing Machines And Their Units	6 679 679	47 496 483	192 984 482	2 193 619 238
759	Parts And Accessories For Machine Of Heading 751 Or 752	1 170 944	14 894 639	17 250 626	319 092 486
761	Television Receivers	1 551 923	22 099 253	41 109 228	594 239 367
762	Radio Broadcast Receivers	178 123	2 126 541	8 525 511	117 921 291
763	Sound Recorders Or Reproducers	176 328	2 463 957	3 324 824	41 398 593
764	Telecommunication Equipments And Parts	12 517 169	143 908 024	628 703 092	6 689 931 519
771	Electric Power Machinery And Parts	5 919 676	51 331 159	55 287 483	575 731 120
772	Electrical Apparatus For Making And Breaking Electrical Circuits	10 901 109	109 581 633	223 760 020	2 680 057 512
773	Equipment For Distributing Electricity	11 672 664	114 909 593	85 131 017	1 029 063 472
774	Electrical Apparatus For Medical Purposes And Radiological	475 125	2 110 104	25 631 449	153 802 995
775	Household Type, Electrical/non-electrical Equipments	8 287 293	104 005 470	42 443 527	474 180 041
776	Thermionic, Cold Cathode, And Photo Cathode Valves/tubes	3 390 414	57 056 467	189 265 924	2 303 238 165
778	Electrical Machinery And Apparatus	18 744 374	197 307 549	227 956 984	2 433 794 350
781	Passenger Motor Cars	10 584 137	179 436 685	123 992 186	2 058 344 048
782	Motor Vehicle For The Transportation Of Goods	32 760 178	348 509 557	371 603 548	3 715 669 652
783	Road Motor Vehicles	1 882 055	21 923 140	14 291 529	167 559 040
784	Parts And Accessories Of The Motor Vehicles	21 508 164	272 490 781	190 030 827	2 383 054 923
785	Motorcycles, Scooters, And Other Cycles Motorized/non Motorized	20 377 216	225 012 746	71 231 857	872 206 015
786	Trailers And Other Vehicles, Not Motorized	4 336 778	31 321 326	14 765 984	81 925 531
791	Railway Vehicles And Associated Equipments	8 660 304	25 302 823	27 545 656	118 320 617
792	Aircraft And Associated Equipments And Parts	813 080	8 357 910	614 398 154	3 412 111 558
793	Ships, Boats, And Floating Structures	259 472 867	1 272 082 918	277 732 006	1 945 716 553
811	Prefabricated Buildings	1 600 960	22 839 244	4 939 512	55 038 089
812	Sanitary, Plumbing, Heating, And Lighting Fixtures/fittings	2 159 083	28 066 623	6 503 875	80 677 399
813	Lighting Fixtures And Fittings	2 721 023	28 772 427	12 442 606	125 161 628
821	Furnitures And Parts	11 145 886	113 179 530	29 056 245	294 362 041

**I-2. IMPOR MENURUT GOLONGAN BARANG SITC / IMPORT BY SITC COMMODITY GROUPS**  
**\*\*\* DESEMBER/DECEMBER 2011 \*\*\***

SITC	Uraian golongan barang Group description	Berat bersih/ <i>Net weight</i> (Kg)		Nilai/ <i>Value C.I.F</i> (US\$)	
		Bulan ini <i>Current month</i>	Kumulatif <i>Cum.Jan.to date</i>	Bulan ini <i>Current month</i>	Kumulatif <i>Cum.Jan.to date</i>
<b>C. By Commodity 3 digit SITC</b>					
831	Travel Goods	2 640 126	31 848 952	13 590 413	147 969 141
841	Men's Coats/jackets, Not Knitted	336 970	5 106 752	3 851 904	47 234 224
842	Women's Coats/jacket, Not Knitted	445 956	5 401 873	5 867 149	58 670 123
843	Men's Coats/jackets, Knitted	233 798	2 652 329	2 438 580	23 209 249
844	Women's Coats/jackets, Knitted	1 106 081	11 051 424	5 909 203	55 376 851
845	Articles Of Apparel	681 027	7 960 537	8 036 059	89 625 203
846	Clothing Accessories Of Textiles Fabrics	311 945	4 233 366	5 083 551	57 988 136
848	Articles Of Apparel And Clothing Accessories Of Other Than Textile	1 139 978	12 793 342	7 141 745	84 438 245
851	Footwears	4 554 521	56 855 526	33 351 450	352 627 843
871	Optical Instrument And Apparatus	110 270	812 247	7 020 951	52 815 578
872	Medical Instruments And Appliances	1 804 231	18 358 086	27 361 967	205 024 981
873	Meters And Counters	759 591	11 347 916	15 944 925	217 857 887
874	Measuring, Checking, Analysing, And Controlling Instrument And	7 518 723	37 584 501	114 201 298	898 428 753
881	Photographic Apparatus And Equipments	423 655	3 262 429	10 487 930	55 502 767
882	Photographic And Chinematographic Supplies	1 170 818	14 206 647	7 022 053	85 038 803
883	Cinematograph Film, Exposed And Developed	7 859	68 899	538 138	4 708 591
884	Optical Goods	480 539	12 095 827	17 176 691	170 187 598
885	Watches And Clocks	412 900	5 423 684	2 674 601	41 038 972
891	Arms And Ammunitions	22 418	743 677	9 658 797	106 654 072
892	Printed Matter	1 407 289	16 926 686	16 646 233	214 411 770
893	Article Of Plastics	15 635 951	191 675 630	61 259 276	725 326 931
894	Baby Carriages, Toys, Games, And Sporting Goods	6 529 396	68 649 535	17 365 113	207 251 212
895	Office And Stationery Supplies	2 430 682	27 397 551	8 756 272	112 577 697
896	Works Of Art, Collectors Pieces And Antiques	177 013	1 475 831	277 828	2 708 267
897	Jewellery, Goldsmith, Silversmith Wares, And Other Articles	477 674	7 497 184	4 248 697	54 653 082
898	Musical Instrument And Parts/accessories	1 799 439	23 560 557	33 810 470	419 490 644
899	Other Miscellaneous Manufactured Articles	7 144 708	71 246 226	29 367 466	435 381 414
961	Coin Not Being Legal Tender	4 572	159 116	27 386	654 720
971	Gold, Non-monetary	340	10 126	3 383 995	69 593 160
<b>TOTAL IMPORT</b>		<b>11 376 313 248</b>	<b>128 221 634 466</b>	<b>16 475 570 731</b>	<b>177 435 555 736</b>

**I.3. IMPOR MENURUT KOMODITI / IMPORT BY HS COMMODITY**  
**\*\*\* DESEMBER/DESEMBER 2011 \*\*\***

HS	Uraian Komoditi Commodity Description	Berat Bersih / Net Weight (Kg)		Nilai / Value C.I.F (US\$)	
		Bulan ini Current Month	Kumulatif Cum.Jan. to date	Bulan ini Current Month	Kumulatif Cum.Jan. to date
0102901000	Live oxen, other than pure-bredbreeding animals	10 586 700	118 920 656	29 890 495	321 001 069
0102902000	Live buffaloes, other than pure-bredbreeding animals	0	3 538 838	0	7 299 906
0103100000	Live swine, pure-bred breeding animals	0	107	0	10 207
0105119000	Fowls spec.gallus domesticus, live, weight <=185g, other than breec	0	92	0	4 554
0105199000	Breeding guinea fowls, live, weight<=185g	0	170	0	7 322
0105941000	Breed. fowl of the spec.gallus domesticus, oth than fighting cock, w	0	2 464	0	186 140
0106190000	Live mammals, oth than primates, dolphinporpoises, manatees an	0	46	0	1 202
0106200000	Live reptiles (including snakes and turtles)	0	101	0	949
0106390000	Other birds, live	1 070	3 315	30 089	94 922
0106900000	Other live animals, for human consumption	84	1 765	3 572	54 796
0201200000	Oth cuts with bone in of bovine animals, fresh or chilled	516	2 888	6 493	21 017
0201300000	Meat of bovine animals, boneless, fresh or chilled	742 745	2 843 832	3 719 418	14 346 716
0202100000	Carcasses & half-carcasses of bovine animals, frozen	79 822	750 884	201 206	2 367 948
0202200000	Oth cuts with bone in of bovine animals, frozen	1 129 666	6 011 528	2 472 293	13 303 034
0202300000	Meat of bovine animals, boneless, frozen	5 913 541	55 413 355	21 529 972	204 227 128
0203290000	Other meat of swine, frozen	0	134 216	0	653 163
0204100000	Carcasses & half-carcasses of lamb, fresh or chilled	0	18 368	0	78 981
0204220000	Oth cuts with bone in of sheep, fresh or chilled	276	13 591	4 024	173 382
0204230000	Other meat of sheep, boneless, fresh or chilled	32	6 457	488	71 546
0204300000	Carcasses & half-carcasses of lamb, frozen	0	1 710	0	13 807
0204410000	Carcasses & half-carcasses of sheep, frozen	16 424	92 263	100 588	649 874
0204420000	Oth cuts with bone in of sheep, frozen	44 219	431 989	257 772	3 427 022
0204430000	Other meat of sheep, boneless, frozen	15 091	203 452	59 825	1 630 015
0204500000	Meat of goats, fresh, chilled or frozen	0	226 621	0	510 336
0206210000	Tongues of bovine animals, frozen	8 253	53 094	19 930	155 014
0206220000	Livers of bovine animals, frozen	691 470	2 612 153	1 457 372	5 451 911
0206290000	Other edible offal of bovine animals, frozen	5 368 200	35 162 702	12 459 329	81 547 300
0206300000	Edible offal of swine, fresh or chilled	169	169	690	690
0206900000	Edible offal of sheep, goats, horses, asses, mules or hinnies, frozen	0	1 033	0	6 159
0207149000	Oth cuts & offals of fowl of the species gallus domesticus, frozen	0	8 980	0	29 236
0207250000	Meat and edible offal of turkeys, not cut in pieces, frozen	0	169 526	0	502 765
0207279000	Oth cuts and offal of turkeys, frozen	0	33	0	446
0207331000	Meat and edible offal of ducks, not cut in pieces, frozen	47 937	513 050	51 041	826 912
0207340000	Fatty livers of ducks, geese or guinea fowls, fresh or chilled	0	3 460	0	100 560
0207369000	Oth cut & offal of ducks, geese/guinea fowls, frozen	0	18 100	0	28 606
0208300000	Meat and edible offal of primates, fresh, chilled or frozen	0	14 998	0	48 349
0208900010	Frogs legs	45 450	165 779	215 175	793 477
0208900090	Oth meat & edible offal, fresh, chilled or frozen	0	36	0	50
0210199000	Other of swine, salted, in brine, dried or smoked	18 306	34 250	95 079	176 766
0210999000	Oth meat & edible, incl. froures & meal salted, in brine, dried or sm	16 634	94 621	128 171	711 867
0301101000	Ornamental fish fry, live	0	808	0	4 665
0301102000	Ornamental marine fish, live	0	823	0	8 700
0301103000	Freshwater ornamental fish, live	1 506	3 762	17 307	38 422
0301992100	Other live fish fry, for breeding	150	810	5 662	28 594
0301994090	Other freshwater fish, live	0	225 920	0	208 110
0302120000	Pacific/atlanctic/danube salmon, excl. fillets, livers/roes, fresh or chi	0	23 080	0	219 257
0302190000	Oth salmonidae fish, excl. fillet, liver and roes, fresh or chilled	0	20 159	0	19 192
0302290000	Oth flat fish, excl. fillet, liver & roes fresh or chilled	168	46 620	3 861	81 336
0302320000	Yellowfin tunas, excl. fillets, livers & roes, fresh or chilled	0	198 714	0	147 315
0302330000	Skipjack or stripe-bellied bonito, excl. fillets, livers & roes, fresh or ch	0	52 364	0	82 347
0302390000	Oth tunas, excl. fillets, livers & roes, fresh or chilled	48 000	77 566	28 944	57 907
0302500000	Cod, excluding fillets, livers & roes, fresh or chilled	0	13	0	28
0302610000	Sardines, excl. fillets, livers & roes, fresh or chilled	189 000	857 834	121 500	590 505
0302640000	Mackerel, excl. fillets livers & roes, fresh or chilled	9 030	518 290	8 576	422 930
0302660000	Eels, excl. fillets, livers and roes, fresh or chilled	0	7 800	0	35 100
0302691090	Other marine fish excl. fillets, livers and roes, fresh or chilled	0	48 868	0	47 814
0302692010	Tilapia, excl. fillets, livers and roes, fresh or chilled	0	11 897	0	11 631
0302692090	Other freshwater fish, excl. fillets, livers and roes, fresh or chilled	0	28 277	0	28 400
0302700000	Livers & roes of fish, fresh/chilled	11	5 514	262	13 378
0303110000	Sockeye salmon, excl. fillets, livers & roes, frozen	0	33 995	0	96 605
0303190000	Oth pacific salmon, excl. fillet, liver and roes, frozen	22 719	264 329	72 624	1 045 927
0303210000	Trout, excl. fillets, livers and roes, frozen	0	24 920	0	172 931
0303220000	Atlantic & danube salmon, excl. fillets, livers and roes, frozen	121 447	392 768	969 374	3 408 781
0303290000	Other salmonidae, excl. fillets, livers and roes, frozen	0	6 824	0	40 183
0303310000	Halibut, excl. fillets, livers and roes, frozen	0	20 637	0	111 245
0303330000	Sole, excl. fillets, livers & roes, frozen	0	424	0	6 840
0303390000	Oth flat fish, excl. fillets, livers & roes, frozen	16 136	557 224	118 065	2 189 274
0303410000	Albacore/longfinned tunas, excl. fillet, livers and roes, frozen	13 928	750 841	34 820	1 762 379
0303420000	Yellow fin tunas, excl. fillet, liver & roes, frozen	150 333	2 998 980	340 040	7 810 863
0303430000	Skipjack or stripe-bellied bonito, excl. fillets, livers and roes, frozen	417 500	22 216 292	300 600	25 208 638
0303490000	Oth tunas, excl. fillets, livers & roes, frozen	0	765 604	0	695 714

**I.3. IMPOR MENURUT KOMODITI / IMPORT BY HS COMMODITY**  
**\*\*\* DESEMBER/DESEMBER 2011 \*\*\***

H S	Uraian Komoditi Commodity Description	Berat Bersih / Net Weight (Kg)		Nilai / Value C.I.F (US\$)	
		Bulan ini Current Month	Kumulatif Cum.Jan. to date	Bulan ini Current Month	Kumulatif Cum.Jan. to date
0303510000	Herring clupea harengus,clupea pallasii),excl.filletts,livers and roes,;	0	18	0	259
0303520000	Cod (gadus morhua, ogac, macrocephalu),excl.filletts,livers and roe	5 165	72 217	30 850	562 027
0303610000	Swordfish (xiphias gladius),excl.filletts,livers and roes,frozen	112 190	662 188	280 475	764 009
0303710000	Sardines, excl.filletts, livers and roes,frozen	2 373 232	74 743 948	1 165 754	43 358 659
0303740000	Mackerel, excl.filletts, livers and roes,frozen	5 261 675	91 249 658	4 059 489	69 653 542
0303750000	Dogfish and other sharks, excl.filletts,livers and roes, frozen	8 935	206 417	80 148	814 524
0303760000	Eels, excl.filletts, livers & roes,frozen	12 000	79 262	27 316	197 696
0303770000	Sea bass, excl.filletts, livers and roes,frozen	0	27 064	0	75 179
0303791090	Other marine fish, excl.filletts, liversand roes, frozen	146 595	12 030 594	306 633	9 694 870
0303792010	Tilapia, excl.filletts, livers and roes,frozen	0	604 600	0	543 636
0303792090	Other freshwater fish, excl.filletts,livers and roes, frozen	0	407 458	0	333 928
0303802000	Roes of fish, frozen	0	833	0	940
0304190000	Other fish filletts,fresh or chilled	0	10 271	0	21 987
0304210000	Swordfish (xiphias gladius)frozen filletts	0	38 048	0	335 650
0304290000	Other fish filletts,frozen	235 428	2 282 389	755 297	6 936 371
0304990000	Other fish meat (whether or not minced)frozen	83 084	988 917	92 336	903 221
0305100000	Flours, meals and pellets of fish,fit for human consumption	147	80 789	3 306	151 597
0305201000	Livers & roes of freshwater fish, dried,salted or salted or in brine	0	469 887	0	375 909
0305209000	Others livers & roes of fish, dried,smoked, salted or in brine	106	182 528	2 764	145 105
0305300000	Fish filletts, dried,salted or in brine,but not smoked	0	5 490	0	29 262
0305420000	Herrings, smoked, including filletts	0	6 602	0	9 900
0305490000	Other smoked fish, including filletts	0	287 359	0	491 950
0305510000	Cod(gadus morhua/ogac/macrocephalus),dried,salted/unsalted bu	0	500	0	3 839
0305591000	Sharks fins, dried, salted/unsaltedbut not smoked	23 303	100 628	246 132	1 761 726
0305592000	Marine fish, including anchovies, dried,salted/unsalted, but not sr	0	7 946 600	0	6 728 506
0305599000	Other dried fish, salted/unsalted butnot smoked	500	830 255	8 728	782 207
0306110000	Rock lobsters and oth sea crawfish, ( Ja,Palinurus,Panulirus spp.) fr	22 676	161 876	318 768	1 004 085
0306130000	Shrimps and prawns, frozen	432 292	2 669 791	2 367 685	12 824 388
0306140000	Crabs, frozen	283 526	3 667 999	2 517 674	37 914 540
0306190000	Other, incl flours, meals & pellets ofcrustac, fit for human consumj	0	49 720	0	415 766
0306231000	Shrimps and prawns, breeder	950	7 365	24 313	204 053
0306232000	Shrimps and prawns,other than breeder,live	0	1 668	0	69 742
0306239900	Oth shrimps and prawns, not frozenin oth than airtight containers	0	4 500	0	6 300
0306249900	Other crabs, not frozennot in airtight containers	0	30 047	0	480 765
0306299900	Other crustaceans, not frozenin oth than airtight containers	276	16 213	10 287	123 683
0307101000	Oysters, live	0	128	0	1 247
0307102000	Oysters, fresh, chilled or frozen	0	40 204	0	212 464
0307212000	Scallops, fresh or chilled	0	2 721	0	58 464
0307291000	Scallops, frozen	53 987	1 080 548	171 766	2 579 563
0307312000	Mussels, fresh or chilled	0	235	0	2 108
0307391000	Mussels, frozen	0	59 962	0	165 793
0307392000	Mussels, dried, salted or in brine	0	11	0	4
0307412000	Cuttle fish and squid,fresh or chilled	0	1 512	0	2 810
0307491000	Cuttle fish and squid, frozen	38 383	4 573 566	37 035	4 740 759
0307492000	Cuttlefish&squid,dried,salted/in brine	0	3 314	0	10 275
0307512000	Octopus, fresh or chilled	0	160	0	368
0307591000	Octopus, frozen	8 343	565 095	12 516	1 062 974
0307602000	Snails, other than sea snails, fresh,chilled or frozen	0	270	0	285
0307991000	Other molluscs, frozen	0	902	0	2 970
0307999000	Oth aquatic invertebrates not crstceans,for human consumpt drier	0	1 769	0	3 860
0401100000	Milk and cream, not concentrated, no addsugar, of a fat content, t	279 516	1 942 989	1 148 103	7 518 438
0401200000	Milk and cream, not concentrated, no addsugar, of a fat content, t	56 082	468 346	109 087	880 325
0401300000	Milk and cream, not concentrated, no addsugar, of a fat content, t	311 386	3 076 186	1 002 897	9 507 424
0402103000	Milk&cream fat cont<=1.5%,in solid formadded sugar/oth sweet,ir	8 307 422	115 731 513	30 151 015	399 368 970
0402109000	Milk&cream fat cont<=1.5%,in solid formadded sugar/oth sweet,ir	655 361	12 038 441	2 161 315	42 847 439
0402212000	Milk&cream fat cont> 1.5%,in solid formnot added sugar/oth swee	2 259 396	31 112 898	8 839 401	127 551 366
0402219000	Milk&cream fat cont> 1.5%,in solid formnot added sugar/oth swee	1 775 619	14 780 631	7 414 028	62 289 556
0402292000	Milk&cream fat cont> 1.5%,in solid formadded sugar/oth sweet,in	126 000	10 137 175	415 226	36 677 404
0402299000	Milk&cream fat cont> 1.5%,in solid formadded sugar/oth sweet,in	1 065 135	11 559 545	8 621 711	100 769 694
0402910000	Other milk & cream, not containingadded sugar/other sweetening	18 000	18 000	60 480	60 480
0402990000	Other milk&cream, containing addeddsugar/other sweetening	1 130 154	6 520 579	1 421 893	8 935 606
0403101100	Yoghurt in liquid form, incl. condensedform,cont.fruits, nuts, coco:	0	24 556	0	78 055
0403101900	Yoghurt in other form, containing fruits,nuts, cocoa or flavoring m:	13 248	76 295	42 632	280 690
0403109100	Yoghurt in condensed form, not contain frut, cocoa, or flavoring n:	20 218	69 543	27 282	72 967
0403109900	Yoghurt in other form, not contain fruitnut, cocoa, or flavoring ma	0	76 874	0	145 947
0403901000	Buttermilk	76 975	6 116 004	256 666	21 090 007
0403909000	Curdled milk and cream, kephir & otherfermented milk and cream	39 623	311 000	71 218	633 773
0404101100	Whey, whether/not concentrated/containadd sugar/sweetening,fr	3 736 115	68 945 588	7 519 520	118 139 477
0404101900	Modified whey,whether/not concentr/contadd sugar/sweetening,	1 169 711	18 594 702	2 490 704	40 398 321
0404900000	Oth products consisting of natural milk	44 278	1 023 578	73 868	1 467 667
0405100000	Butter derived from milk	374 551	8 208 184	2 100 463	44 113 112

**I.3. IMPOR MENURUT KOMODITI / IMPORT BY HS COMMODITY**  
**\*\*\* DESEMBER/DESEMBER 2011 \*\*\***

HS	Uraian Komoditi Commodity Description	Berat Bersih / Net Weight (Kg)		Nilai / Value C.I.F (US\$)	
		Bulan ini Current Month	Kumulatif Cum.Jan. to date	Bulan ini Current Month	Kumulatif Cum.Jan. to date
0405200000	Dairy spreads derived from milk	0	12 855	0	39 843
0405901000	Anhydrous butterfat derived from milk	229 800	6 032 448	1 202 108	38 064 860
0405902000	Butter oil derived from milk	0	98 430	0	700 777
0405903000	Ghee derived from milk	0	135	0	2 816
0405909000	Other fats and oils derived from milk	33 390	488 420	182 041	2 965 851
0406101000	Fresh cheese (unripened or uncured),including whey cheese	805 254	10 357 980	3 838 490	47 155 317
0406109000	Fresh curd (unripened or uncured)	0	878	0	101
0406201000	Grated/powdered cheese,in packages ofa gross weight exceeding :	25 000	152 416	226 062	1 269 020
0406209000	Grated/powdered cheese,in packages ofa gross weight <= 20 kg	31 603	322 143	233 502	2 036 643
0406300000	Processed cheese,not grated or powdered	584 137	6 236 206	2 885 322	30 619 948
0406400000	Blue veined cheese and oth cheesecont veins prod by penicillium r	0	294	0	2 967
0406900000	Other cheese	82 244	647 105	369 984	3 272 381
0407001100	Hens' eggs, fresh for hatching	0	2	0	183
0407009900	Other birds' eggs, in sheel ,preserved or cooked	0	3	0	232
0408110000	Egg yolks, dried	17 215	328 991	97 100	1 501 410
0408190000	Egg yolks, other than dried	0	44 959	0	124 600
0408910000	Birds' eggs, not in shell, dried	69 836	854 206	389 865	4 559 873
0408990000	Birds eggs, not in shell, oth than dried	0	1 354	0	3 490
0409000000	Natural honey	85 293	2 299 016	304 264	7 792 660
0410009000	Other edible products of animal origin,not elsewhere specified or i	0	1 240	0	55 668
0501000000	Human hair, unworked, whether or notwashed or scoured; waste	10 898	84 440	1 159 250	7 184 802
0502900000	Badger hair and other brush making hairand waste thereof	121 750	1 300 614	518 801	7 442 065
0505101000	Duck feathers and down, of a kind usedfor stuffing	10 234	591 646	454 382	17 167 908
0505109000	Feathers and down other than duck, ofa kind used for stuffing	5	1 762	168	102 706
0505901000	Duck feathers and down, used other thanfor stuffing	13 718	244 993	94 804	3 983 058
0505909000	Other skins and parts of birds; powderand wsate of feather or part	13 520	3 287 399	58 136	3 389 496
0506900000	Other bones and horn-cores	0	4	0	20
0507101000	Rhinoceros horns; ivory powder andwaste	0	172	0	16 553
0507901000	Horns,antlers,hooves,nails,claws andbeaks, unworked/simply prep	0	435	0	2 459
0507909000	Whalebone and whalebone hair; powderand waste of these produ	0	40	0	229
0508001000	Coral&similar material,unworked/simplyprepared but not otherwi	0	5 100	0	100 950
0508002000	Shells of molluscs, crustaceans/echinoderms,unworked/simply pre	3 330	37 249	63 600	176 346
0508009000	Cuttle-bone,unworked/simply preparednot cut to shape,powder&	0	160 760	0	107 671
0511100000	Bovine semen	44	250	43 720	226 527
0511912000	Roes	10	410	493	2 001
0511913000	Artemia egg (brine shrimp egg)	3 780	80 010	15 795	1 604 869
0511919000	Oth.product of fish or crustaceans,moluscs or oth.aqua invertabra	30 910	734 745	64 331	1 001 237
0511991100	Semen of swine, sheep or goats	258	663	22 371	62 648
0511999000	Other animal products not elsewherespecified or included	229 040	3 701 266	223 645	3 225 000
0601100000	Bulbs, tubers, tuberous roots, corms,crowns & rhizomes, dormant	77 348	330 632	32 855	219 578
0601209000	Bulbs,tubers,tuberous roots, cormscrowns & rhizomes, in growth o	312	179 032	1 042	324 845
0602101000	Orchid cuttings and slips, unrooted	0	1 005	0	1 139
0602109000	Unrooted cutting and slips of oth plants	21 546	240 913	15 713	131 124
0602400000	Roses, grafted or not	567	1 457	25 688	64 444
0602902000	Orchid seedlings	0	12 577	0	47 749
0602904000	Budded rubber stumps	0	58	0	2 061
0602909000	Other live plants; mushroom spawn	6 472	199 132	469 375	2 320 879
0603110000	Roses, fresh flowers of a kind suitablefor bouquets/ornamental pu	7	7	6	6
0603120000	Carnations, fresh flowers of a suitablefor bouquets/ornamental pu	9	9	8	8
0603130000	Orchids, fresh flowers of a suitablefor bouquets/ornamental purpc	14	14	11	11
0603140000	Chrysanthenums, fresh flowers of a kindsuitable for bouquets/orn.	1 200	4 424	10 200	71 808
0603190000	Other fresh flowers of a kind suitablefor bouquets/ornamental pur	12 430	12 430	9 323	9 323
0603900000	Flowers of a suitable for ornamental, dried, dyed, bleached / othw	0	4 298	0	14 334
0604100000	Mosses and lichens	1 030	55 716	2 250	147 495
0604910000	Foliage, branches & oth parts of plants,fresh	0	24 919	0	23 496
0604990000	Foliage, branches & oth parts of plants,other than fresh	0	1 097	0	1 617
0701100000	Potatoes seed, fresh or chilled,	200 000	2 457 045	158 131	2 374 003
0701900000	Potatoes, other than seed, fresh or chilled	10 021 154	78 418 905	5 747 557	46 412 156
0702000000	Tomatoes, fresh or chilled	0	17 837	0	74 132
0703101900	Onions,fresh/chilled,oth.than bulbsfor propagation	2 619 655	74 651 459	1 037 110	32 064 032
0703102100	Shallots bulbs for propagationfresh or chilled	0	4 086 360	0	1 922 195
0703102900	Shallots,fresh/chilled,oth than bulbsfor propagation	2 230 755	156 381 011	970 970	75 521 743
0703209000	Garlic,fresh/chilled, oth than bulbsfor propagation	37 317 952	419 089 953	20 589 436	272 818 908
0703909000	Leeks & oth.alliaceous, fresh/chilledoth than bulbs for propagatio	28 085	581 299	43 619	796 420
0704101000	Cauliflowers, fresh or chilled	12 770	269 121	16 453	292 710
0704102000	Headed broccoli, fresh or chilled	49 179	774 326	61 223	944 967
0704200000	Brussels sprouts, fresh or chilled	0	150	0	674
0704901000	Cabbages, fresh or chilled	1 151 030	1 869 969	761 123	1 395 729
0704909000	Kohlrabi, kale and similar ediblebrassicas, fresh or chilled	79 095	308 383	73 733	434 700
0705110000	Cabbage lettuce (head lettuce), freshor chilled	1 325	65 591	1 275	116 896
0705190000	Other lettuce, fresh or chilled	2 095	39 647	2 882	41 743

**I.3. IMPOR MENURUT KOMODITI / IMPORT BY HS COMMODITY**  
**\*\*\* DESEMBER/DESEMBER 2011 \*\*\***

H S	Uraian Komoditi Commodity Description	Berat Bersih / Net Weight (Kg)		Nilai / Value C.I.F (US\$)	
		Bulan ini Current Month	Kumulatif Cum.Jan. to date	Bulan ini Current Month	Kumulatif Cum.Jan. to date
0705290000	Other chicory, fresh or chilled	0	6 506	0	2 317
0706101000	Carrots, fresh or chilled	5 544 764	41 868 138	2 861 714	21 934 836
0706102000	Turnips, fresh or chilled	0	8	0	36
0706900000	Salad beetroot,salsify,celeriac,radishand similar edible roots,fresh/	2 331	9 594	1 655	10 081
0707000000	Cucumbers and gherkins, fresh/chilled	811	28 916	1 693	50 005
0708100000	Peas (pisum sativum), fresh/chilled	279 088	9 395 311	145 141	3 844 115
0708200000	Beans (vigna spp., phaseolus spp.),fresh or chilled	46 000	161 000	63 940	229 310
0708900000	Other leguminous vegetables, fresh orchilled	16 066	113 683	22 235	151 117
0709200000	Asparagus, fresh or chilled	93	3 497	144	5 198
0709300000	Aubergines (egg-plants),fresh/chilled	0	162	0	191
0709400000	Celery oth than celeriac,fresh/chilled	2 740	48 547	2 723	108 220
0709510000	Mushrooms of the genus agaricus, freshor chilled	66 838	560 711	102 950	862 170
0709590000	Other mushrooms, fresh or chilled	89 170	550 527	117 997	750 620
0709601000	Chillies, other than giant chillies,fresh or chilled	89 998	5 344 941	71 553	5 026 481
0709609000	Other fruits of the genus capsicum orof the genus pimenta, fresh c	0	2 156 196	0	1 927 211
0709700000	Spinach, new zealand spinach & orachespinach, fresh or chilled	2 130	16 619	4 532	24 706
0709909000	Other vegetables, fresh or chilled	120 483	1 358 839	145 824	1 535 060
0710100000	Potatoes, frozen	572 711	11 987 861	491 009	9 077 317
0710210000	Peas (pisum sativum), frozen	50 910	1 807 169	60 962	1 148 424
0710290000	Other leguminous vegetable, frozen	93 155	1 008 965	118 675	1 194 298
0710300000	Spinach,new zealand spinach and orachespinach (garden spinach),	3 981	32 459	11 240	97 549
0710400000	Sweet corn, frozen	29 559	1 010 178	42 458	1 152 883
0710800000	Other vegetables, frozen	81 614	993 638	111 955	1 227 122
0710900000	Mixtures of vegetables, frozen	60 220	983 379	66 774	1 078 433
0711201000	Olives, preserved by sulphur dioxide gas	0	1	0	28
0711209000	Olives, preserved in other preservation	0	9 877	0	57 634
0711409000	Cucumber and gherkins, preserved inother preservation	2 713	11 571	2 626	10 470
0711519000	Mushrooms of the genus agaricuspreserved in other preservation	0	8 022	0	10 987
0711599000	Other mushrooms and trufflespreserved in other preservation	0	1 508	0	4 450
0711901000	Sweet corn, provisionally preserved	0	23 697	0	134 142
0711902000	Chillies, provisionally preserved	53 250	862 472	33 974	832 081
0711903000	Capers, provisionally preserved	0	2 693	0	10 229
0711909000	Oth vegetables, mixtures of vegetablesprovisionally preserved	15 353	1 186 930	14 861	1 052 089
0712200000	Onios, dried, whole, cut, sliced,broken/in powder, but not further	315 871	3 797 088	902 290	10 974 878
0712310000	Mushrooms (genus agaricus), dried,whole,broken/in powder, but i	4 410	17 415	8 842	65 737
0712320000	Wood ears (auricularia spp.),dried,whole,broken/in powder, but n	72 987	335 012	80 819	374 280
0712330000	Jelly fungi (tremella spp.),dried,whole,cut, broken/in powder,but n	7 788	46 788	8 567	51 842
0712391000	Truffles, dried, whole, cut, sliced,broken/in powder, but not furthe	31 729	154 860	68 659	386 039
0712392000	Shiitake(dong-gu),dried,whole,cut,sliced,broken/in powder, but nc	0	6 177	0	12 857
0712399000	Other mushrooms, dried, whole,cut,sliced,broken/in powder, but i	73 882	562 260	219 101	1 318 133
0712901000	Garlic, whole, cut, sliced,broken/in powder, but not further prep	74 405	2 602 600	108 501	4 528 766
0712909000	Other vegetables/mixtures of vegetableswhole, cut, sliced, but not	273 676	2 903 945	649 913	4 493 732
0713101000	Peas, dried, for sowing	0	5 587	0	22 456
0713109000	Peas, dried, other than for sowing	812 907	9 201 755	397 762	3 542 192
0713209000	Chickpeas(garbanzos), dried, other thanfor sowing	79 022	1 001 070	58 986	464 237
0713319000	Beans (vigna mungo hepper/vigna radiatawilczek), dried, other tha	2 690 062	65 242 193	2 330 464	59 673 419
0713329000	Small red(adzuki) beans(phaseolus/vigna)dried, other than for sow	22 000	169 246	24 200	179 159
0713331000	Kidney beans, including white pea beans(phaseolus vulgaris),dried	0	1 381	0	4 174
0713339000	Kidney beans, including white pea beansdried, other than for sowi	949 000	9 265 036	433 566	3 947 886
0713399000	Other beans,dried,other than for sowing	125 000	4 068 747	52 750	3 011 691
0713409000	Lentils, dried, other than for sowing	84	2 522	439	12 003
0713501000	Broad beans & horse beans, dried, forsowing	0	117 640	0	68 927
0713509000	Broad beans & horse beans, dried,other than for sowing	242 250	12 254 364	143 406	7 953 132
0713901000	Other dried leguminous vegetables,for sowing	1 997	3 997	33 545	63 545
0713909000	Other dried leguminous vegetables,other than for sowing	901 760	6 779 826	726 903	5 521 145
0714109000	Manioc (cassava), in other form	0	5 648	0	21 915
0714200000	Sweet potatoes	3 757	25 270	5 508	44 844
0714909000	Arrowroot, salep, jerusalem artichokes,& similar roots/tubers with	3 117	6 147 991	3 700	3 585 751
0801110000	Coconuts, desiccated, fresh or dried	0	76 656	0	204 659
0801190000	Coconuts, other than desiccatedfresh or dried	118 904	1 052 410	106 708	776 741
0801220000	Brazil nuts, shelled, fresh or dried	0	5 672	0	21 167
0801310000	Cashew nuts, in shell, fresh or dried	0	3 798 105	0	5 476 354
0801320000	Cashew nuts, shelled, fresh or dried	63 504	1 331 343	475 650	10 048 295
0802110000	Almonds, in shell, fresh or dried	0	2 219	0	13 594
0802120000	Almonds, shelled, fresh or dried	58 061	680 717	309 169	3 646 244
0802220000	Hazelnut/filberts, shelled, fresh/dried	2 196	36 477	11 714	279 574
0802320000	Walnuts, shelled, fresh or dried	212	29 990	1 601	270 524
0802400000	Chestnuts (castanea spp.), fresh/dried,whether or not,shelled or p	6 136	72 409	8 568	91 055
0802500000	Pictachios, fresh or dried	2 419	129 779	12 599	157 561
0802600000	Macadamia nuts,fresh or dried,whether or not,shelled or peeled	0	3 627	0	38 011
0802901000	Areca nuts, fresh or dried	34 001	59 405	51 022	68 810

**I.3. IMPOR MENURUT KOMODITI / IMPORT BY HS COMMODITY**  
**\*\*\* DESEMBER/DESEMBER 2011 \*\*\***

HS	Uraian Komoditi Commodity Description	Berat Bersih / Net Weight (Kg)		Nilai / Value C.I.F (US\$)	
		Bulan ini Current Month	Kumulatif Cum.Jan. to date	Bulan ini Current Month	Kumulatif Cum.Jan. to date
0802909000	Other nuts, fresh or dried	3 022	85 045	9 999	302 764
0803001000	Pisang mas, pisang rastali, pisangberangan & pisang embun, fresh/	61 204	1 287 456	28 977	547 386
0803009000	Other bananas, including plantains,fresh or dried.	19 338	343 589	26 581	302 612
0804100000	Dates, fresh or dried	1 758 828	20 142 151	1 519 139	20 546 415
0804200000	Figs, fresh or dried	1 456	4 743	6 157	20 226
0804300000	Pineapples, fresh or dried	8 322	68 019	8 114	54 395
0804400000	Avocados, fresh or dried	2 593	15 816	3 222	21 518
0804501000	Guavas	7 331	54 433	7 285	61 079
0804502000	Mangoes	8 731	989 222	7 688	808 043
0804503000	Mangoesteens	1 197	20 175	639	14 655
0805100010	Oranges, fresh	1 906 633	33 073 963	1 450 925	25 084 956
0805200000	Mandarin (incl. tangerines & satsumas),& similar citrus hybrids, fre	22 079 101	182 345 871	21 590 243	164 787 966
0805400000	Grapefruit, including pomelosfresh or dried	96 723	373 547	83 941	331 364
0805500000	Lemons and limes, fresh or dried	437 055	1 931 070	438 838	1 922 092
0805900000	Other citrus fruit, fresh or dried	14 788	141 344	14 196	185 631
0806100000	Grapes, fresh	4 173 528	55 793 639	8 382 691	113 110 732
0806200000	Grapes, dried	121 871	2 275 228	293 327	4 664 710
0807110000	Watermelons, fresh	78 312	832 380	30 572	446 045
0807190000	Other melons, fresh	2 675	347 671	2 079	358 106
0807209000	Other papaws (papayas), fresh	6 201	298 651	3 303	147 641
0808100000	Apples, fresh	22 500 397	212 684 700	19 560 736	186 405 214
0808200000	Pears and quinces, fresh	10 187 199	133 591 967	8 091 522	106 753 329
0809100000	Apricots, fresh	0	77	0	324
0809200000	Cherries, fresh	479	6 516	677	25 239
0809300000	Peaches, including nectarines, fresh	0	4 315	0	11 644
0809400000	Plums and sloes, fresh	21 062	145 210	24 264	204 011
0810100000	Strawberries, fresh	22 732	209 971	60 090	480 602
0810200000	Raspberries, blackberries, mulberries,loganberries, fresh	0	170	0	770
0810400000	Cranberries, bilberries & other fruitsof the genus vaccinium, fresh	15	19 679	13	84 351
0810500000	Kiwi fruit, fresh	393 682	3 686 718	752 926	7 455 144
0810600000	Durians, fresh	297 949	27 149 292	418 574	38 192 411
0810901000	Longans, fresh	6 766 318	95 916 665	7 875 833	111 794 118
0810902000	Lychees, fresh	1 237	589 120	3 078	549 062
0810903000	Rambutan, fresh	2 634	26 839	1 877	15 700
0810904010	Langsat, fresh	0	5 292	0	2 150
0810904020	Starfruit, fresh	0	1 076	0	334
0810905000	Jackfruits (cempedak and nangka), fresh	7 611	65 744	5 728	50 501
0810906000	Tamarinds, fresh	14 040	1 010 784	10 544	847 608
0810907000	Mata kucing, frseh	0	612	0	800
0810908000	Black, white or red currants andgooseberries,fresh	0	35 191	0	160 162
0810909000	Other fruit, fresh	627 946	13 558 038	565 196	11 477 329
0811100000	Strawberries, uncooked or cooked bysteaming or boiling water, frc	1 608	300 611	10 212	547 740
0811200000	Raspberries,blackberries,mulberries,loganberries,currant,goosebei	2 185	51 760	15 712	246 165
0811900000	Other fruit and nuts,uncooked/cooked bysteaming or boiling wate	26 888	287 220	159 055	1 401 094
0812100000	Cherries, provisionally preserved	0	26 904	0	97 777
0812900000	Oth fruit & nut,provisionally preserved	11 575	62 241	37 939	214 177
0813100000	Apricots, dried	10 465	51 737	43 366	197 779
0813200000	Prunes, dried	0	19 770	0	52 885
0813300000	Apples, dried	0	1 150	0	8 724
0813401000	Longans, dried	4 737	8 131	4 054	6 939
0813402000	Tamarinds, dried	238 850	6 473 071	117 287	2 856 350
0813409000	Other fruit, dried,	70	13 789	891	219 836
0813502000	Mixture of which dates/nuts other thancashew nuts/brazil nut pre	0	3 366 726	0	3 812 590
0814000030	Peel of citrus fruit or melons,watermelons, dried	0	2 710	0	19 322
0901111000	Arabica wib or robusta oib, not roastednot decaffeinated	3 482 899	17 300 322	7 829 268	44 194 557
0901119000	Oth coffee,not roasted,not decaffeinated	35	309 635	175	1 261 327
0901129000	Oth coffee, not roasted, decaffeinated	0	8 387	0	63 254
0901211000	Coffee, roasted, not decaffeinated,unground	30 375	405 727	227 080	2 905 807
0901212000	Coffee, roasted, not decaffeinated,ground	567	74 291	9 404	618 164
0901221000	Coffee, roasted, decaffeinated,unground	58	2 644	777	35 663
0901222000	Coffee, roasted, decaffeinated, ground	0	577	0	11 413
0901902000	Coffee substitutes containing coffee	3 000	6 000	14 233	29 166
0902101000	Green tea (not fermented), in packing<= 3 kg, leaf	0	2 025	0	3 968
0902109000	Green tea (not fermented), in packing<= 3 kg, other than leaf	450	42 469	798	112 656
0902201000	Green tea (not fermented), in packing> 3 kg, leaf	724 676	3 810 372	786 325	4 257 050
0902209000	Green tea (not fermented), in packing> 3 kg, other than leaf	58 366	577 367	148 008	1 610 757
0902301000	Black tea (fermented),in packing <= 3 kgleaf	0	8 160	0	30 724
0902309000	Black tea (fermented),in packing <= 3 kgother than leaf	2 422	45 576	31 804	695 057
0902401000	Black tea (fermented), in packing > 3 kgleaf	1 587 778	7 671 977	1 025 553	6 541 473
0902409000	Black tea (fermented), in packing > 3 kgother than leaf	341 240	7 653 627	591 206	14 066 440
0903000000	Mate	0	1	0	2

**I.3. IMPOR MENURUT KOMODITI / IMPORT BY HS COMMODITY**  
**\*\*\* DESEMBER/DESEMBER 2011 \*\*\***

H S	Uraian Komoditi Commodity Description	Berat Bersih / Net Weight (Kg)		Nilai / Value C.I.F (US\$)	
		Bulan ini Current Month	Kumulatif Cum.Jan. to date	Bulan ini Current Month	Kumulatif Cum.Jan. to date
0904111000	White pepper, neither crushed nor ground	237 902	3 277 107	202 589	4 334 143
0904112000	Black pepper, neither crushed nor ground	60 137	735 747	472 396	4 345 092
0904119000	Other pepper, neither crushed nor ground	0	64 752	0	390 558
0904121000	White pepper, crushed or ground	266	1 175	4 203	14 006
0904122000	Black pepper, crushed or ground	2 013	10 384	18 719	118 438
0904129000	Other pepper, crushed or ground	425	11 238	6 124	69 633
0904201000	Chillies, dried	1 255 684	16 918 363	1 250 092	14 668 431
0904202000	Chillies, crushed or ground	118 848	2 107 778	165 861	2 441 020
0904209000	Oth fruits of the genus capsicum/pimenta, dried or crushed or gro	105 984	961 534	136 646	1 076 585
0905000010	Vanilla whole	0	1 000	0	27 500
0905000090	Other vanilla	0	27 528	0	389 640
0906110000	Cinnamon (cinnamomum zeylanicublume),neither crushed nor g	85 650	278 124	124 995	402 449
0906190000	Cinnamon-tree flowersneither crushed nor ground	0	76 384	0	1 240 516
0906200000	Cinnamon and cinnamon-tree flowers,crushed or ground	20 300	271 598	30 450	548 957
0907000010	Cloves, whole fruit	336 249	14 501 807	5 331 012	340 106 666
0907000020	Cloves, cloves and stems	67 114	476 879	772 834	5 043 926
0908100010	Nutmeg, in shell	0	26 627	0	194 846
0908100020	Nutmeg, shelled	68	26 796	978	287 899
0908300000	Cardamoms	10 000	32 645	120 000	184 736
0909101000	Seeds of anise	85 760	992 292	193 270	673 699
0909102000	Seeds of badian	0	208	0	13 414
0909200000	Seeds of coriander	1 209 075	15 111 416	416 083	5 301 679
0909300000	Seeds of cumin	55 165	1 096 235	52 273	1 382 856
0909400000	Seeds of caraway	533 481	4 960 972	433 445	4 624 849
0909500000	Seeds of fennel or juniper berries	19 670	624 017	7 464	213 599
0910100000	Ginger	5 528 875	22 381 338	3 697 739	16 571 827
0910200000	Saffron	0	2 357	0	12 502
0910300000	Turmeric (curcuma)	6 709	269 541	35 810	332 457
0910910000	Mixtures of spices	32	58 827	120	407 662
0910991000	Thyme; bay leaves	509	6 629	4 481	48 029
0910992000	Curry	0	83 064	0	52 609
0910999000	Other spices	31 430	690 178	21 252	522 595
1001100000	Durum wheat	1 273 523	11 597 358	373 486	3 641 672
1001901100	Meslin, for human consumption	1 338	90 176 471	23 520	22 548 213
1001901900	Other wheat, for human consumption	372 463 717	5 475 147 998	144 029 841	2 158 893 270
1001909900	Other wheat, not for human consumption	0	27 938 562	0	8 903 332
1002000000	Rye	25 000 000	25 000 000	9 381 250	9 381 250
1003000000	Barley	0	22 500	0	9 500
1004000000	Oats	67 122	569 474	54 855	451 423
1005100000	Maize (corn), seeds	2 573	4 177 546	18 099	6 208 022
1005901000	Popcorn	384 480	59 058 127	267 089	20 076 065
1005909000	Maize (corn), other than seeds	197 428 807	3 144 420 852	60 908 155	1 002 242 606
1006100000	Rice in the husk (paddy or rough)	1 222 580	5 943 867	4 517 557	20 790 873
1006209000	Other husked (brown) rice	13 000 000	31 150 000	7 540 000	17 607 150
1006301500	Thai hom mali rice	855 000	6 473 890	721 335	4 014 271
1006301900	Fragrant rice, broken > 25%semi-milled or wholly milled rice	573 430	13 699 703	679 605	7 068 297
1006302000	Parboiled rice, semi-milled orwholly milled rice	0	77 697	0	94 300
1006303000	Glutinous rice (pulut), semi-milled orwholly milled rice	31 426 803	209 954 993	20 490 139	146 605 394
1006309000	Other milled rice, whether/not polishedor glazed	228 811 490	2 204 642 987	135 014 406	1 181 730 482
1006400000	Broken rice	19 323 146	278 533 043	9 343 879	135 252 740
1007000000	Grain sorghum	0	993 320	0	305 943
1008100000	Buckwheat	154	220	2 523	4 329
1008200000	Millet	1 476 180	13 170 927	592 652	4 870 159
1008300000	Canary seed	427 980	2 944 499	334 879	2 079 540
1008900000	Other cereals	83 964	503 244	60 149	299 426
1101001000	Wheat flour	63 877 802	680 124 975	26 028 901	281 757 606
1101002000	Meslin flour	180	180	390	390
1102100000	Rye flour	1 041	9 334	2 813	25 335
1102200000	Maize (corn) flour	99	142 136	748	87 479
1102900090	Other cereal flours	840 125	7 503 223	358 766	3 100 071
1103112000	Groats and meals of durum or hard wheatsemolina	96	1 931	889	10 899
1103119000	Other groats and meals of wheat	220 000	5 876 266	120 450	2 877 043
1103130000	Groats and meals of maize (corn)	6 025	69 986	4 009	37 863
1103192000	Groats and meals of rice	0	2	0	2
1103199000	Groats and meals of other cereals	0	372	0	3 507
1103200000	Cereal pellets	8 040	63 639	5 004	43 771
1104120000	Rolled/flaked grains of oats	341 820	4 524 364	305 663	4 098 364
1104191000	Rolled/flaked grains of maize (corn)	300	40 445	2 537	22 337
1104199000	Rolled/flaked grains of other cereals	0	1 000 450	0	789 850
1104220000	Other worked grains of oats	0	1 814	0	5 897
1104230000	Other worked grains of maize (corn)	18 000	326 959	16 200	289 196

**I.3. IMPOR MENURUT KOMODITI / IMPORT BY HS COMMODITY**  
**\*\*\* DESEMBER/DESEMBER 2011 \*\*\***

HS	Uraian Komoditi Commodity Description	Berat Bersih / Net Weight (Kg)		Nilai / Value C.I.F (US\$)	
		Bulan ini Current Month	Kumulatif Cum.Jan. to date	Bulan ini Current Month	Kumulatif Cum.Jan. to date
1104292000	Other worked grains of barley	0	146	0	1 140
1104299000	Other worked grains of other cereals	1 682 257	16 130 305	540 488	6 084 968
1104300000	Germ of cereals, whole, rolled, flaked or ground	458	638 700	2 400	185 425
1105100000	Flour, meal and powder of potatoes	24 145	180 401	18 381	345 791
1105200000	Flakes, granules and pellets of potatoes	548 238	3 539 513	784 567	5 213 531
1106201000	Flour, meal & powder of manioc (cassava)	0	40 784	0	44 403
1106202100	Meal of sago	0	303	0	2 524
1106202900	Flour and powder of sago	0	34 000	0	15 533
1106300000	Flour, meal and powder of the dried leguminous vegetables of prod	64 984	395 167	156 872	1 413 528
1107100000	Malt, not roasted	3 481 200	25 792 363	2 021 362	15 159 179
1107200000	Malt, roasted	8 000	489 058	6 313	345 031
1108110000	Wheat starch	19 500	1 240 929	11 700	748 144
1108120000	Maize (corn) starch	8 822 500	96 757 108	4 331 671	50 164 021
1108130000	Potato starch	642 512	8 873 042	707 844	10 016 349
1108140000	Manioc (cassava) starch	69 435 684	435 418 829	31 695 361	211 253 616
1108191000	Sago starch	0	499 800	0	397 291
1108199000	Other starches	0	10 155 586	0	6 708 532
1108200000	Inulin	291 600	3 744 045	908 731	12 549 305
1109000000	Wheat gluten, whether or not dried	305 100	3 738 504	214 923	2 798 306
1201001000	Soya beans, whether or not broken, suitable for sowing	140 271	629 522	63 108	297 754
1201009000	Other soya beans, whether or not broken	283 520 999	2 087 985 989	157 981 038	1 245 665 133
1202109000	Oth ground nuts, not roasted/otherwise cooked, in shell	10 606 579	130 284 239	11 168 426	126 193 202
1202200000	Ground nuts, shelled	8 765 442	120 719 408	9 935 849	130 676 878
1203000000	Copra	0	14 803	0	1 940
1204000000	Linseed, whether or not broken.	19	131 424	144	79 930
1205100000	Low erucic acid rape or colza seeds whether or not broken	0	1 706	0	8 477
1205900000	Other rape or colza seeds whether or not broken	10 410	45 893	9 966	46 407
1206000000	Sunflower seeds, whether or not broken	1 068 001	13 471 911	461 745	5 688 172
1207200000	Cotton seeds, whether or not broken	0	24 000	0	39 600
1207400000	Sesamum seeds, whether or not broken	857 056	9 834 393	498 918	5 818 449
1207910000	Poppy seeds, whether or not broken	0	992	0	3 983
1207992000	Palm nuts and kernels whether or not broken	0	51 195	0	1 854 814
1207993000	Safflower seeds whether or not broken	738	15 105	955	21 076
1207999000	Other oil seeds & oleaginous fruits, whether or not broken	35 918	217 165	769 173	2 158 531
1208100000	Flours and meals of soya beans	159 555	4 815 380	90 610	2 622 028
1208900000	Flours & meal of oth oil seed/oleaginous fruits, other than those of r	3 021	45 980	1 897	97 291
1209210000	Lucerne (alfalfa) seed, of a kind used for sowing	0	1 083	0	8 024
1209250000	Rye grass (lolium multiflorum lam, lolium perenne l.) seed, kind usec	0	441 341	0	134 843
1209290000	Other seeds of forage plants, of a kind used for sowing	28 154	136 341	108 634	907 665
1209300000	Seeds of herbaceous plants cultivated principally for their flowers	4 445	4 870	60 417	67 041
1209910000	Vegetable seeds, of a kind used for sowing	29 616	361 633	995 152	7 965 151
1209991000	Rubber seeds, kenaf seeds, of a kind used for sowing	0	393	0	26 925
1209999000	Other seeds of a kind used for sowing	66 296	525 708	753 998	6 734 335
1210200000	Hop cones, ground, powdered or in the form of pellets; lupulin	940	28 840	8 741	184 314
1211201000	Ginseng roots, cut, crushed/powdered form	250	9 992	5 779	285 563
1211209000	Ginseng roots, in other forms	0	6 759	0	22 160
1211901100	Cannabis, in cut, crushed or powdered form, used for pharmacy	14 142	111 993	6 450	48 483
1211901300	Rauwolfia serpentina roots used for pharmacy	186 232	2 431 230	294 636	4 322 893
1211901400	Other plants, in cut, crushed or powdered form, used for pharmacy	300 216	1 440 422	480 346	2 307 635
1211901900	Other plants, in other forms used for pharmacy	16 891	236 146	13 440	326 329
1211909100	Pyrethrum, in cut, crushed or powdered form	5 389	67 208	84 867	130 786
1211909500	Gaharu wood chips, in cut, crushed or powdered form	0	6 363	0	14 847
1211909600	Liquorice roots, in cut, crushed or powdered form	7 858	144 626	3 584	223 446
1211909900	Oth plants, in cut, crushed/powdered form, used for other purpose	149 217	411 267	692 541	1 912 124
1212201100	Seaweeds & oth algae, fresh, chilled/dried of a kind used in pharmac	1 000	5 131	13 250	154 765
1212201900	Seaweeds & oth algae, fresh, chilled/dried, used in dyeing, tanning, p	16 565	111 475	37 612	333 263
1212202000	Seaweeds & oth algae, fresh, chilled/dried, for oth, not for human c	0	73 362	0	125 464
1212209000	Oth seaweeds & oth algae, fresh, chilled, dried, primarily for huma	25 011	491 892	27 279	1 017 328
1212910000	Sugar beet	0	17	0	72
1212991900	Sugar cane, not for sowing	0	2 418	0	1 103
1212993000	Melon seeds	0	1 048	0	1 129
1212999000	Other vegetable product, of a kind used primarily for human consu	31 270	776 150	23 874	692 821
1213000000	Cereal straw and husks, unprepared	0	5 200	0	37 025
1214100000	Lucerne (alfalfa) meal and pellets	0	1 983 459	0	757 242
1214900000	Other forage products, whether/not in the form of pellets.	36 319	189 329	24 834	121 352
1301200000	Gum arabic	13 375	223 072	65 696	1 168 186
1301901000	Gum benjamin	710	428 145	1 648	1 168 590
1301902000	Gum damar	112 500	1 019 050	138 869	2 007 721
1301903000	Cannabis resin	0	27	0	611
1301909000	Other gum and resin	6 702	670 942	133 750	4 355 499
1302119000	Other opium, whether or not modified	0	6 413	0	11 341

**I.3. IMPOR MENURUT KOMODITI / IMPORT BY HS COMMODITY**  
**\*\*\* DESEMBER/DESEMBER 2011 \*\*\***

H S	Uraian Komoditi Commodity Description	Berat Bersih / Net Weight (Kg)		Nilai / Value C.I.F (US\$)	
		Bulan ini Current Month	Kumulatif Cum.Jan. to date	Bulan ini Current Month	Kumulatif Cum.Jan. to date
1302120000	Saps and extracts of liquorice, whether or not modified	178 182	830 952	1 331 677	6 108 439
1302130000	Saps and extracts of hops, whether or not modified	21 659	60 345	65 432	648 929
1302192000	Extracts and tinctures of cannabis	0	61	0	1 256
1302193000	Other medicinal extracts derived from vegetable products	6 062	116 142	390 975	5 840 485
1302194000	Vegetable saps, extracts of pyrethrum or of the root of plants containing	1 790	10 760	4 608	51 117
1302195000	Japan (or chinese) lacquer (natural lacquer)	0	1 000	0	3 904
1302199000	Other saps and extracts of vegetable	113 318	1 277 214	960 184	14 615 633
1302200000	Pectic substances, pectinates & pectates	26 907	291 870	153 812	2 977 479
1302310000	Agar-agar	95 643	903 860	90 206	3 742 545
1302320000	Mucilages & thickeners, whether or not modified, derived from locust	148 286	3 289 047	547 040	10 529 062
1302391000	Carageenan	33 843	1 320 818	352 974	8 926 591
1302399000	Mucilages & thickeners, whether or not modified, derived from vegetable	70 825	1 075 240	362 643	9 045 399
1401100000	Bamboos used primarily for plaiting	0	394 063	0	266 210
1401200000	Rattans, used primarily for plaiting	0	9 454	0	26 237
1401900000	Other vegetable material used primarily for plaiting	0	12 381	0	55 445
1404200000	Cotton linters	0	18 506	0	22 798
1404909000	Other vegetable products not elsewhere specified or included	52 124	832 765	48 339	680 051
1502001100	Edible tallow of bovine animals, sheep or goats, other	0	5 040	0	601 365
1502001900	Unedible tallow of bovine animal, sheep or goats, other	19	103 436	105	204 590
1502009900	Unedible fats other than tallow of bovine animals, sheep or goats, other	57 000	447 712	37 050	305 703
1504101000	Fish-liver oils and their fractions, fit for human consumption	0	17 990	0	166 836
1504109000	Fish-liver oils and their fractions, unfit for human consumption	19 400	546 464	78 518	1 042 906
1504201000	Fats & oil of fish, not liver oil solid fraction, not chemically modified	68 340	1 577 380	109 472	7 711 651
1504209000	Fats & oil of fish, not liver oil other fraction, not chemically modified	1 929 133	8 945 547	3 518 771	19 140 346
1505001000	Lanolin	10 131	97 431	92 370	783 068
1505009000	Other wool grease and fatty substances derived therefrom	9 362	53 430	30 000	230 763
1506000000	Other animal fats and oils, and their fractions, not chemically modified	1 013	157 801	6 941	306 099
1507100000	Crude oil of soya bean, whether or not degummed	1 170	3 650	4 500	9 512
1507901000	Refined oil of soya bean	72 512	1 280 544	107 681	1 913 466
1507902000	Fraction of unrefined soya-bean oil	2 465 611	15 390 297	3 714 703	23 807 549
1507909000	Other soya bean oil and its fractions	47 583	3 046 135	80 481	4 707 253
1508901900	Other than solid fractions of unrefined ground-nut oil, not chemically modified	0	1	0	102
1508909900	Other ground-nut oil, other than solid fractions, not chemically modified	1	14 270	116	48 699
1509101000	Virgin olive oil, in packing of net weight <=30 kg	50 607	432 729	227 561	2 080 615
1509109000	Virgin olive oil, in packing of net weight >30 kg	43 000	303 987	147 483	1 195 969
1509901100	Refined olive oil, in packing of net weight <=30 kg	0	5 963	0	27 078
1509902100	Fractions of unrefined olive oil, in packing of net weight <=30 kg	0	7 974	0	30 348
1509909100	Other olive oil, whether/not refined, in packing of net weight <=30 kg	0	6 641	0	25 522
1509909900	Other olive oil, whether/not refined, in packing of net weight >30 kg	25 966	216 897	88 445	849 611
1510009200	Fraction of unrefined oil, obtained solely from olives	0	3 127	0	7 688
1510009900	Other oils, obtained solely from olives, not chemically modified	0	29 678	0	75 376
1511100000	Crude palm oil	0	22 999 374	0	24 506 004
1511901000	Fractions of unrefined palm oil, not chemically modified	19	555	440	1 080
1511909010	Palm oil, refined, bleached & deodorised (rbd)	35 792	298 991	56 352	431 688
1511909020	Olein, refined, bleached & deodorised (rbd)	0	2 306	0	4 796
1511909030	Stearin, refined, bleached & deodorised (rbd)	10 550	39 186	11 450	40 700
1511909090	Other palm oil and its fractions, not chemically modified	0	3 876	0	9 124
1512110000	Crude oil of sunflower seed/safflower	0	15	0	669
1512191000	Refined oil of sunflower-seed/safflower	0	101 516	0	300 294
1512192000	Fraction of unrefined sunflower-seed or safflower oil	282 969	2 427 107	507 394	4 583 984
1512199000	Other fractions of sunflower-seed/safflower, but not chemically modified	14 925	108 387	49 987	264 273
1512299000	Other fractions of cotton seed oil, not chemically modified	0	653	0	2 994
1513191000	Coconut oil, refined	20 000	42 000	49 720	109 340
1513192000	Fraction of unrefined coconut (copra) oil	418	1 978	2 419	18 482
1513199000	Coconut oil, refined, bleached & deodorised (rbd)	155	25 986	1 922	38 096
1513210000	Crude oil of palm kernel or babassu	0	6	0	157
1513291100	Solid fraction, not chemically modified, of unrefined palm kernel stearin	40 000	960 000	76 100	2 313 200
1513292100	Solid fraction, not chemically modified, of refined palm kernel stearin	0	300 000	0	702 400
1513299900	Other fractions of palm kernel oil or babassu oil, not chemically modified	3 921	105 761	25 306	268 381
1514110000	Crude oil of low erucic acid rape or colza	20 149	176 789	21 416	197 645
1514191000	Low erucic acid rape/colza oil, refined	0	14 190	0	32 094
1514192000	Fraction of unrefined low erucic acid rape or colza oil	128 300	887 448	195 305	1 481 150
1514199000	Other fraction of low acid rape/colza oil not chemically modified	10 516	286 076	27 167	592 733
1514911000	Crude oil of other rape/colza oil & its fractions	0	22 110	0	577 064
1514919000	Crude oil of mustard	0	10	0	1 110
1514999100	Other fractions of rape or colza oil	83 030	808 097	133 069	1 246 526
1514999900	Other fractions of mustard oil	15 200	144 375	29 244	189 677
1515110000	Crude oil of linseed	15 200	45 600	43 016	138 016
1515190000	Other linseed oil and its fractions	188 723	2 722 815	299 870	4 675 884
1515210000	Crude oil of maize (corn)	2 431	39 582	2 557	107 648
1515291100	Solid fraction, not chemically modified of unrefined maize (corn) oil	0	129	0	170

**I.3. IMPOR MENURUT KOMODITI / IMPORT BY HS COMMODITY**  
**\*\*\* DESEMBER/DESEMBER 2011 \*\*\***

HS	Uraian Komoditi Commodity Description	Berat Bersih / Net Weight (Kg)		Nilai / Value C.I.F (US\$)	
		Bulan ini Current Month	Kumulatif Cum.Jan. to date	Bulan ini Current Month	Kumulatif Cum.Jan. to date
1515291900	Oth fractions, not chemically modified of unrefined maize (corn) oil	0	83 313	0	147 445
1515299100	Solid fraction, not chemically modified of refined maize (corn) oil	0	138 048	0	240 727
1515299900	Oth fractions, not chemically modified of refined maize (corn) oil	62 958	667 226	153 637	1 495 758
1515301000	Crude oil of castor	1 572	272 493	11 520	668 975
1515309000	Other castor oil and its fractions	94 308	1 469 393	202 396	3 781 231
1515502000	Fraction of unrefined sesame oil	55	1 819	835	11 518
1515509000	Fraction of refined sesame oil	69 220	530 658	135 949	1 365 324
1515901100	Crude oil of tengkawang	0	4	0	10
1515901200	Fraction of unrefined tengkawang oil	0	2 453	0	20 689
1515901900	Fraction of refined tengkawang oil	0	1 422	0	15 122
1515909100	Crude oil of other fixed vegetable fats and oils	41 200	264 828	45 320	265 900
1515909200	Fraction of other fixed vegetable fats and oils, unrefined	0	727	0	4 942
1515909900	Other fixed vegetable fats and oils and their fractions	3 940	498 400	95 120	2 020 167
1516101000	Animal fats & oils and their fractions, in packing net weight >=10 kg	46 500	268 500	126 480	680 500
1516201100	Re-esterified fats & oils of soya bean and its fraction	0	277 772	0	714 346
1516201200	Re-esterified of crude palm oil and its fraction	313 120	3 723 321	599 642	7 089 326
1516201300	Re-esterified fats & of palm oil, other crude and its fraction	106 398	717 290	173 048	1 282 870
1516201400	Re-esterified fats & oils of coconut and its fraction	17 494	3 909 361	22 915	6 811 101
1516201800	Re-esterified fats & oils of olives and its fraction	0	15 079	0	31 110
1516201900	Oth vegetable fat, re-esterified fats & oils and its fraction	47 353	349 835	93 456	700 981
1516202300	Hydrogenated fats in flakes of olives	28 024	194 564	15 254	89 053
1516202900	Other hydrogenated vegetable fats in flakes	299 940	6 004 791	625 678	11 881 343
1516204000	Hydrogenated and refined, bleached and deodorised palm kernel s	509 618	6 859 668	851 839	14 254 980
1516207000	Refined, rbd palm stearin with iodine value not exceeding 48	42 250	186 250	47 113	308 574
1516209100	Oth fat & oils of ground-nuts, palm oil or coconuts	0	482 560	0	544 779
1516209300	Other fat and oils of olives and their fractions	0	85 762	0	494 277
1516209900	Other vegetable fats and oils and their fractions	248 062	2 530 424	449 672	4 857 065
1517100000	Margarine, excl. liquid margarine	69 002	1 516 947	146 054	3 197 872
1517901000	Imitation ghee	0	25 342	0	34 153
1517902000	Liquid margarine	67 190	611 269	192 340	1 675 405
1517903000	Mould release preparations	450	9 878	6 075	54 365
1517904300	Shortening	0	234 556	0	359 951
1517905000	Solid mixtures or prep of vegetable fats or oils or of their fractions	91 732	729 170	122 253	1 050 221
1517906200	Liquid mixtures or prep of fats/oil, which palm oil predominates	145 891	1 177 792	377 070	3 342 886
1517906500	Liquid mixtures or prep of fats/oil, which crude palm kernel olein p	0	1	0	2
1517906700	Liquid mixtures or prep of fats/oil, which soya-bean oil predominat	0	10 770	0	28 498
1517906800	Liquid mixtures or prep of fats/oil, which illipenut oil predominates	0	30 000	0	71 000
1517906900	Liquid mixtures or prep of fats/oil, which oth vegetable oil predomi	31 922	367 357	65 940	740 535
1517909000	Oth edible mixtures or prep of animal or vegetable fats or oils	225 963	2 671 900	1 486 364	17 413 522
1518001200	Animal fats and oils, boiled, oxidised, dehydrated, sulphurised, blow	0	165 548	0	266 818
1518001400	Ground-nut, soya-bean, palm/coconut oil polymerised, or oth chem	139 770	2 035 095	265 480	3 773 199
1518001500	Linseed oil & its fract, boiled, oxidised, dehydrated, sulphurised, blow r	0	26 704	0	46 089
1518001600	Olive oil & its fract, boiled, oxidised, dehydrated, sulphurised, blown, ç	9 786	125 094	21 376	461 717
1518001900	Oth animal/vegetable fat & oils, boiled, dehydrate, sulphurise, blow	239 402	2 110 762	206 992	2 738 520
1518002000	Inedible mixtures/preparation of animal fats or oils or of different f	32 200	1 108 084	52 650	1 984 584
1518003100	Inedible mixtures/preparations of palm oil (including palm kernels)	0	4 034	0	17 890
1518003200	Inedible mixtures/preparations of ground-nuts, soya-beans or coco	80 000	937 763	134 000	1 736 642
1518003300	Inedible mixtures/preparation of linseed	0	15 200	0	28 880
1518003900	Inedible mixtures or preparate of other vegetable fats or oils	259 642	1 552 038	867 141	4 911 883
1518006000	Inedible mixture & preparate of animal or vegetable fats or oils	2 194	102 526	8 047	405 625
1520001000	Glycerol, crude	0	4 488 506	0	1 646 319
1520009000	Glycerol waters and glycerol lyes	4 290	7 786 113	22 503	1 518 184
1521100000	Vegetable waxes (oth. than triglycerides) whether or not refined or c	71 737	472 856	372 983	2 195 194
1521901000	Bee wax and other insect waxes, whether or not refined or colored	0	11 000	0	59 102
1521902000	Spermaceti, whether or not refined or colored	0	19 549	0	84 256
1522009000	Residues resulting f/the treatment of fatty substan. or animal/vege	4 181	30 397	2 712	38 402
1601000011	Sausage containing pork	0	30 011	0	110 945
1601000090	Other sausages and similar products of meat, meat offal or blood	1 365	117 677	3 154	246 209
1602109000	Prepared or preserved meat, or blood cont both pork, in airtight cc	4 985	18 494	6 000	22 140
1602411000	Hams and cuts thereof of swine, in airtight containers	20 075	26 395	24 760	32 270
1602419000	Hams and cuts thereof of swine, in other than airtight containers	0	5 378	0	18 428
1602421000	Shoulders and cuts thereof of swine in airtight containers	0	31 482	0	37 540
1602429000	Shoulders and cuts thereof of swine in other than airtight containe	11 807	35 831	14 120	42 880
1602491100	Luncheon meat of swine, in airtight containers	10 496	143 946	12 568	165 095
1602499900	Oth prepared/preserved meat offal/blood of swine not in airtight c	6 685	93 164	20 899	290 284
1602500000	Other prepared or preserved meat offal or blood of bovine animals	182 686	1 008 719	935 027	5 232 822
1602909000	Oth prepared/preserved meat offal/blood of any animal	18 440	263 610	18 163	278 704
1603001000	Extracts & juices of chicken, with herbs	12 324	18 965	49 662	81 767
1603002000	Extract & juice of chicken, without herbs	1 052	1 877	7 209	17 292
1603003000	Extracts/juices of oth meat, fish/crustamolluscs/aquatic invertebr,	0	141 256	0	201 517
1603009000	Extracts/juices of oth meat, fish/crustamolluscs/aquatic invertebr, \	1 401	9 300	50 856	222 971

**I.3. IMPOR MENURUT KOMODITI / IMPORT BY HS COMMODITY**  
**\*\*\* DESEMBER/DESEMBER 2011 \*\*\***

H S	Uraian Komoditi Commodity Description	Berat Bersih / Net Weight (Kg)		Nilai / Value C.I.F (US\$)	
		Bulan ini Current Month	Kumulatif Cum.Jan. to date	Bulan ini Current Month	Kumulatif Cum.Jan. to date
1604111000	Salmon, prepared/preserved in airtightcontainers	0	16 574	0	197 838
1604131100	Sardines, prepared/preserved in airtightcontainer	35 174	328 390	113 078	907 840
1604131900	Sardines, prepared or preserved in otherthan airtight containers	135	25 993	243	50 746
1604139900	Sardinella and brisling or sprats,prep/preserved not in airtight con	606	2 011	1 293	4 660
1604141000	Tunas, skipjack & bonito (sarda spp),prepared/preserved in airtigh	32 348	236 712	159 263	948 728
1604149000	Tunas, skipjack, bonito(sarda spp),prep/preserved not in airtight c	0	39 598	0	180 845
1604151000	Mackerel, prepared or preserved, inairtight containers	72 782	901 179	214 623	2 271 183
1604159000	Mackerel, prepared or preserved, inother than airtight containers	134 021	1 120 028	173 742	1 211 726
1604199000	Other fish,whole/in pieces,not minced,prepared/preserved in othe	50	250	73	252
1604202900	Fish sausages in other than airtightcontainers	12 755	91 079	8 010	58 389
1604209100	Other prepared or preserved fish, inairtight containers	0	352	0	786
1604209900	Oth prepared/preserved fish, in otherthan airtight containers	70 397	410 971	251 672	1 791 765
1604309000	Caviar and caviar substitutes, prepared/preserved not in airtight c	0	4 749	0	6 717
1605101000	Crabs in airtight containersprepared or preserved	9	102 659	18	1 133 595
1605109000	Crabs in other than airtight containersprepared or preserved	23 580	97 957	68 263	290 827
1605201100	Shrimps paste in airtight containersprepared or preserved	0	46 427	0	413 980
1605209100	Other aquatic invertebrata in airtighcontainers,prepared or preser	0	6 826	0	64 918
1605209900	Oth aquatic invertebrata in oth contners, prepared or preserved	14 669	84 834	205 343	848 873
1605901000	Abalone, prepared or preserved	0	13 584	0	48 485
1605909000	Oth crustaceans, molluscs & oth.aquaticinvertebrates, prepared or	1 575	33 148	5 161	85 392
1701110010	Cane sugar,icumsa minimal 1200	162 110 849	2 231 932 172	108 523 889	1 541 189 656
1701110090	Cane sugar,icumsa maximal 1200	0	73 100 110	0	41 906 067
1701910000	Cane/beet sugar, added flavour/color	0	15 940 000	0	12 427 200
1701991100	Refined sugar, white	10 200 008	66 217 277	7 342 168	55 633 025
1701999000	Other cane or beet sugar, & chemicallypure sucrose, in sold form	5	115 379 135	5	88 323 038
1702110000	Lactose and lactose syrup, containingby weight 99% or more lacto:	971 570	14 508 084	1 808 148	20 853 456
1702190000	Lactose and lactose syrup, containingby weight less than 99% lact	236 699	2 863 823	543 972	5 324 000
1702200000	Maple sugar and maple syrup	607	89 821	3 109	159 408
1702301000	Glucose, containing fructose < 20%	1 246 707	18 172 955	1 075 553	15 052 777
1702302000	Glucose syrup, containing fructose < 20%	5 233 275	73 099 849	2 566 233	35 234 536
1702400000	Glucose and glucose syrup, containing20% <= fructose < 50%	32 000	906 842	24 000	696 823
1702500000	Chemically pure fructose	152 005	1 865 841	228 905	2 476 472
1702601000	Fructose, containing fructose > 50%	260 469	1 022 065	160 690	711 339
1702602000	Fructose syrup,containing fructose >50%	1 484 796	13 936 001	927 744	8 138 003
1702901000	Maltose	277 005	8 070 426	185 516	6 037 571
1702902000	Artificial honey, whether or not mixedwith natural honey	1 099	284 967	45 443	982 172
1702903000	Flavoured or colored sugars (exludingmaltose)	3 298	11 488	8 037	30 712
1702904000	Caramel	379 754	3 918 065	470 886	4 154 387
1702909000	Other sugar, incl. invert sugar & sugarsyrup blends cont. 50% of fru	1 932 465	18 669 189	1 537 689	18 757 218
1703101000	Cane molases containing added flavouringor coloring matter	0	2	0	18
1703109000	Cane molases not containing addedflavouring or coloring matter	0	70 984	0	124 767
1703909000	Oth molasses result from extract/refinesugar,not cont add flavour.	8 970 810	56 957 030	1 760 967	11 112 965
1704100000	Chewing gum,whether or not sugar-coated	88 258	1 003 915	332 011	3 668 464
1704901000	Medicated sweets	44 733	685 695	266 454	3 954 936
1704902000	White chocolate	6 795	81 896	33 755	463 775
1704909000	Oth sugar confectionery, not cont.cocoa	819 097	8 478 528	2 395 295	22 873 916
1801000000	Cocoa beans, whole or broken,raw/roasted	1 495 800	19 100 109	4 600 916	62 881 032
1802000000	Cocoa shells, husks, skins & oth cocoawaste	0	274 442	0	41 224
1803100000	Cocoa paste, not defatted	31 334	220 469	147 796	1 024 142
1803200000	Cocoa paste, wholly or partly defatted	55 210	5 557 427	291 272	26 686 272
1804000000	Cocoa butter, fat and oil	817	42 042	4 909	234 554
1805000000	Cocoa powder, not containing added sugaror other sweetening ma	827 246	9 580 417	4 422 868	45 883 653
1806100000	Cocoa powder,containing added sugar orother sweetening matter	198 935	2 140 195	246 728	2 509 990
1806201000	Chocolate confectionary in blocks, slabor bars, weighing > 2 kg	25 002	3 342 202	66 955	14 680 015
1806209000	Oth chocolate & oth food preparationscont. cocoa, weighing > 2 kg	28 547	361 540	99 672	1 438 307
1806311000	Chocolate confectionary in blocks,slabsbars, filled, weighing > 2 kg	32 019	275 620	237 848	1 915 425
1806319000	Oth chocolate & oth food preparationscont. cocoa, filled, weighing	50 521	572 792	408 922	7 033 571
1806321000	Chocolate confectionary in blocks,slabsbars, not filled, weighing >	41 365	746 240	295 688	4 240 089
1806329000	Oth chocolate & oth food preparationscont. cocoa, not filled, weig	24 427	452 042	87 339	1 437 066
1806901000	Chocolate confectionary in tablets orpastilles	313	247 176	8 711	1 456 904
1806902000	Food preparations of flour, meal,starchcont. 40% <= cocoa <50%, 1	0	212	0	313
1806909000	Food preparations of flour, meal,starchcont. 40% <= cocoa <50%, 1	54 498	749 797	329 139	4 044 897
1901101000	Preparations of malt extract for infantuse, put up for retail sale	0	50 980	0	143 035
1901102000	Prep for infant use, of goos of heading0401 to 0404 of malt for inf:	16 330	381 960	185 757	4 962 497
1901103000	Preparations of soya bean powder forinfant use, put up for retail s	633 975	8 527 705	2 276 531	30 782 305
1901109000	Food preparations of withoutcontaining fat for baby	79 087	1 135 097	283 613	4 212 209
1901201000	Mixes & doughs of flour, groats, meal,starch/malt extract, not con	78 665	470 456	189 752	1 266 236
1901202000	Mixes & doughs of flour, groats, meal,starch/malt extract, containi	0	41 001	0	129 938
1901203000	Other mixes and doughs for prep. ofbakery wares, not containing c	90 407	1 206 210	273 105	2 797 421
1901204000	Other mixes and doughs for prep. ofbakery wares, containing coco	42	21 786	104	41 958
1901901000	Infant food prep for lactase deficieny,medical not put up for retail	0	222	0	2 254

**I.3. IMPOR MENURUT KOMODITI / IMPORT BY HS COMMODITY**  
**\*\*\* DESEMBER/DESEMBER 2011 \*\*\***

HS	Uraian Komoditi Commodity Description	Berat Bersih / Net Weight (Kg)		Nilai / Value C.I.F (US\$)	
		Bulan ini Current Month	Kumulatif Cum.Jan. to date	Bulan ini Current Month	Kumulatif Cum.Jan. to date
1901902000	Malt extract/Infant food, not put up for retail sale	244 650	3 103 768	435 416	4 529 257
1901903100	Filled milk, prep. of goods of heading04.01 to 04.04	190 876	2 442 373	973 028	12 558 904
1901903900	Oth medical food prep of goods of heading 0401 to 0404	771 235	6 007 549	1 890 803	15 563 650
1901904100	Other soya based preparation, in powderform	0	121 458	0	373 065
1901904900	Other soya based preparations, in otherform	1 149 420	12 924 535	2 846 280	30 415 991
1901909010	Kerupuk of shrimps	0	21 690	0	69 837
1901909090	Oth preparation of medical food cont.cocoa	200 412	2 011 187	603 741	5 576 361
1902110000	Uncooked pasta, not stuffed/otherwiseprepared, containing eggs	42 792	1 071 607	56 763	1 179 597
1902192000	Rice vermicelli (bee hoon)	32 827	348 837	28 450	388 116
1902199000	Oth uncooked pasta, not containing eggs	728 418	4 915 178	836 015	5 940 111
1902201000	Stuffed pasta, whether or not cookedor otherwise prepared	51 704	265 595	199 177	1 043 428
1902209000	Oth stuffed pasta, whether or not cooked	0	1 343	0	2 590
1902301000	Instant noodles	33 885	340 756	99 397	879 962
1902302000	Instant rice vermicelli	19 179	46 811	12 866	85 433
1902309000	Other stuffed pasta	343 709	3 371 959	513 819	5 281 977
1902400000	Couscous	1 712	13 277	4 763	29 235
1903000000	Pearl tapioca, flakes, sefting andsubstitutes of tapioca	26 405	755 387	23 524	474 199
1904100000	Prepared foods obtained by the swellingor roasting of cereals/cere	376 476	4 955 637	1 243 962	14 007 288
1904200000	Prepared foods of mixtures of roastedor unroasted cereal flakes pr	35 695	352 719	73 617	704 220
1904901000	Rice preparations, including pre-cookedrice	4 349	105 266	31 678	318 506
1904909000	Oth prepared foods obtained of cerealsor cereal products	2 165	214 460	6 337	353 384
1905100000	Crispbread	4 253	163 531	9 999	531 979
1905200000	Gingerbread and the like	0	15	0	138
1905311000	Sweet biscuits not containing cocoa	247 489	2 272 620	632 827	6 518 663
1905312000	Sweet biscuits containing cocoa	31 271	977 029	205 927	4 594 288
1905320000	Waffles and wafers	241 211	2 521 019	975 001	9 876 360
1905400000	Rusks, toasted bread & similar toastedproducts	96 187	1 482 191	149 157	2 235 677
1905901000	Unsweetened teething biscuits	0	13 453	0	52 127
1905902000	Other unsweetened biscuits	5 433	47 372	33 976	198 774
1905903000	Cakes	203 733	2 307 022	369 751	3 907 193
1905904000	Pastries	0	68 167	0	175 673
1905905000	Bakery products made without flour	0	494	0	3 112
1905907000	Communion wafers, sealing wafers, ricepaper and similar products	0	9	0	42
1905908000	Other crisp savoury food products	67 549	401 684	415 319	2 095 249
1905909000	Other baker wares	540 860	5 237 734	1 182 386	11 091 600
2001100000	Cucumbers and gherkins,prepared or preserved by vinegar or acet	2 850	19 766	3 828	26 651
2001901000	Onions, prepared/preserved by vinegaror acetic acid	92 346	232 430	37 952	179 856
2001909000	Oth vegetables,fruit,nuts,edible plantprep/preserve by vinegar/ac	14 263	208 786	48 193	482 434
2002101000	Tomatoes, whole/in pieces,not preparedor preserved by vinegar/a	29 591	354 173	27 795	317 793
2002109000	Oth tomatoes, whole/in pieces,not prep.or preserved by vinegar/a	229	167 144	3 023	148 250
2002901000	Tomato paste, not prepared or preservedby vinegar or acetic acid	1 062 270	9 608 590	930 959	7 982 081
2002909000	Other tomatoes, prepared or preservedotherwise than by vinegar,	1 000	491 513	3 811	544 322
2003100000	Mushrooms of the genus agaricus, notprepared/presrved by vineg	50 857	1 854 997	40 670	1 874 115
2003200000	Truffles, not prepared/preserved byvinegar or acetic acid	900	8 179	32 250	120 349
2003900000	Oth mushrooms, not prepared/preservedby vinegar or acetic acid	35 700	644 721	57 986	572 287
2004100000	Potatoes, frozen, not preprd/preservedby vinegar or acetic acid	989 553	13 910 911	1 158 475	15 787 676
2004901000	Infant food of vegetables, frozen, notprepared/presrved by vinega	0	42	0	294
2004909000	Oth vegetables,frozen,prep/preservedby vinegar/acetic acid	279 242	3 964 324	352 244	4 491 356
2005100000	Homogenised vegetables,not frozen, notprepared/preserved by vin	0	21 335	0	26 856
2005201000	Potatoes chips & sticks,not frozen, notprepared/preservd by vineg	141 576	1 034 484	823 839	6 561 458
2005209000	Other potatoes, not frozen, not prep.or preserved by vinegar or ac	115	9 364	3 465	67 788
2005400000	Peas (pisum sativum), not frozen, notprepared/preservd by vinega	255 429	1 710 036	131 206	879 429
2005510000	Beans,shelled, not frozen, not preparedor preserved by vinegar or	9 806	178 868	24 027	320 999
2005590000	Other beans, not frozen, not preparedor preserved by vinegar or a	20 672	458 755	18 799	377 699
2005600000	Asparagus, not frozen, not prepared orpreserved by vinegar or ace	124 459	352 663	112 778	322 242
2005700000	Olives, not frozen, not prepared orpreserved by vinegar or acetic a	2 351	20 049	9 794	44 001
2005800000	Sweet corn(zea mays var.saccharata),notfrozen,not prepared by vi	134 275	2 250 951	149 415	2 102 493
2005910000	Vegetables and mixtures of, notfrozen,not prepared by vinegar/ac	0	139 527	0	100 633
2005990000	Oth smoked garlic, not frozen vegetable& mixtures of not prep.by	50 120	639 297	234 507	3 009 055
2006000000	Vegetables,fruit,nuts,fruit-peel & othparts of plants,preserved by s	36 224	244 865	80 596	313 845
2007100000	Jams, fruit jellies, marmalades, fruitor nut, homogenised preparati	3 577	365 369	12 929	1 409 075
2007910000	Citrus fruit	3 355	42 458	11 826	163 625
2007991000	Fruit grains and pastes other than ofmango, pineapples or strawbe	149 610	2 530 224	132 848	2 528 363
2007999000	Fruit grains and pastes of mango,pineapples or strawberries	79 246	2 005 867	149 325	3 716 305
2008111000	Roasted ground nuts, othwise prepared/preserved	27 687	271 441	87 512	769 643
2008112000	Peanut butter, othwise prepared orpreserved	74 567	340 694	248 689	993 079
2008119000	Oth ground nuts, othwise prepared orpreserved	27 623	472 945	93 829	942 663
2008191000	Cashew, incl. mixtures,othwise preparedor preserved	2 904	23 114	7 055	103 545
2008199000	Other nuts and seeds, othwise preparedor preserved	43 848	488 462	25 492	2 485 598
2008200000	Pineapples, othwise prepared/preserved	7 930	25 349	11 960	44 428
2008301000	Citrus fruit, added sugar/oth.sweeteningin or not in airtight contai	17 222	864 414	23 460	857 807

**I.3. IMPOR MENURUT KOMODITI / IMPORT BY HS COMMODITY**  
**\*\*\* DESEMBER/DESEMBER 2011 \*\*\***

H S	Uraian Komoditi Commodity Description	Berat Bersih / Net Weight (Kg)		Nilai / Value C.I.F (US\$)	
		Bulan ini Current Month	Kumulatif Cum.Jan. to date	Bulan ini Current Month	Kumulatif Cum.Jan. to date
2008309000	Oth citrus fruit, not added sugar/sweetening in/not in airtight con	1 457 190	7 903 390	1 515 408	7 921 058
2008401000	Pears, containing added sugar or sweetening matter in airtight con	0	38 684	0	65 016
2008501000	Apricots, containing added sugar / othersweet, matter in/not airtigl	5 347	13 098	7 709	22 042
2008601000	Cherries, containing added sugar / othersweet, matter in/not airtigl	15 581	282 316	47 983	715 561
2008609000	Cherries, not containing added sugar/sweetening, in/not airtight c	1 946	16 889	3 259	30 285
2008701000	Peaches, containing added sugar or othersweet, matter in/not airtig	21 889	393 793	43 212	574 319
2008709000	Peaches, not containing added sugar/sweetening, in/not airtight c	4 138	4 410	6 930	7 864
2008801000	Strawberries, containing added sugar/othsweet, matter in/not airtig	0	1 449	0	4 854
2008809000	Strawberries, not containing added sugar/sweetening, in/not airtig	18 994	52 425	13 893	39 034
2008921000	Mixtures of stems, roots & other edible parts of plant, otherwise pre	3 688	18 912	5 317	47 970
2008922000	Mixtures of other edible parts of plant added sugar, in/not airtight	48 851	361 008	59 777	475 418
2008929000	Mixtures of other edible parts of plant not added sugar, in/not airtig	4 294	110 677	7 727	393 598
2008991000	Lychees, otherwise prepared or preserved	107 517	1 642 104	100 430	1 406 916
2008992000	Longans, otherwise prepared or preserved	404 156	3 327 751	330 012	3 232 553
2008993000	Stems, roots and oth. edible parts of plants, otherwise prepared or pre	12 494	65 042	44 268	199 085
2008994000	Otherwise prepared or preserved, added sugar/sweet, in/not airtight	53 670	411 052	98 403	805 884
2008999000	Otherwise prepared/preserved, not added sugar/sweet, in/not airtigl	24 197	407 031	50 964	663 668
2009110000	Orange juice, frozen	122 628	3 322 759	295 569	7 414 672
2009120000	Orange juice, not frozen, of a brix value not exceeding 20	78 287	790 923	71 811	785 697
2009190000	Orange juice, not frozen, of a brix value exceeding 20	24 051	586 386	57 861	751 000
2009210000	Grapefruit juice, of a brix value not exceeding 20	9 102	43 910	7 290	33 433
2009290000	Other grapefruit juice of a brix value exceeding 20	99 585	546 081	378 250	2 294 895
2009310000	Juice of any other single citrus fruit, of a brix value not exceeding 2	636	12 096	4 275	41 227
2009390000	Other juice of any other single citrus for a brix value exceeding 20	953	70 980	1 080	400 469
2009410000	Pineapple juice, of a brix value not exceeding 20	2 303	51 969	1 990	50 685
2009490000	Other pineapple juice, of a brix value exceeding 20	1 684	122 099	4 890	312 059
2009500000	Tomato juice	16 768	171 635	13 139	137 271
2009610000	Grape juice (including grape must), of a brix value not exceeding 20	60 556	357 202	78 976	443 941
2009690000	Other grape juice (including grape must) of a brix value exceeding	21 766	413 193	90 136	1 095 079
2009710000	Apple juice, of a brix value not exceeding 20	60 593	426 076	50 136	376 930
2009790000	Other apple juice of a brix value exceeding 20	45 271	1 133 504	116 146	2 545 740
2009801000	Blackcurrant juice	220	1 490	4 140	29 496
2009809000	Other juice of any other single fruit or vegetables	139 607	1 622 394	447 652	2 654 744
2009900000	Mixtures of juices	351 086	3 295 484	489 368	6 332 301
2101111000	Instant coffee	907 671	9 497 123	6 797 185	67 150 769
2101119000	Oth extracts, essences and concentrates of coffee	40 390	806 639	165 326	2 632 019
2101120000	Preparations with a basis of extracts, essences or concentrates of c	41 449	828 076	220 616	3 178 185
2101201000	Tea preparations consisting of a mixture tea, milk powder and suga	2 837	95 182	33 415	474 754
2101209000	Mate preparations consisting of a mixture mate, milk powder and si	86 270	964 675	548 099	5 970 422
2101300000	Roasted chicory & oth. roasted coffee substitutes, extract, essence & c	31	21 375	63	162 321
2102101000	Bread yeasts, active	146 159	4 507 406	279 649	11 318 667
2102109000	Active yeasts, other than for bread	47 353	3 138 123	167 928	8 859 547
2102200000	Inactive yeasts; other single-cell microorganisms, dead	847 757	4 642 131	950 764	8 267 030
2102300000	Prepared baking powders	157 496	1 338 481	316 165	2 496 016
2103100000	Soya sauce sweet, salt and other	1 492 739	12 313 625	1 181 125	10 958 707
2103200000	Tomato ketchup and other tomato sauces	31 566	502 359	50 884	873 922
2103300000	Mustard flour & meal & prepared mustard	44 943	526 009	93 806	787 974
2103901000	Chilli sauce	57 091	1 497 721	140 229	2 671 410
2103902000	Mixed condiments and mixed seasonings, including belachan	180 703	1 074 979	651 577	4 465 091
2103903000	Fish sauce	114 597	1 289 801	97 089	996 207
2103909000	Other sauces and preparations therefor: mustard flour & meal & pr	696 437	9 142 769	2 208 895	25 563 574
2104101000	Soups and broths & preparation therefor containing meat	36 764	104 350	107 428	248 507
2104109000	Soups and broths & preparation therefor, not containing meat	24 149	460 928	73 848	1 217 672
2104201000	Homogenised composite food preparations, containing meat	0	19 575	0	22 883
2104209000	Homogenised composite food preparations, not containing meat	1 120	55 473	15 754	211 021
2105000000	Ice cream and other edible ice, whether or not containing cocoa	184 718	1 706 967	723 284	7 381 635
2106100000	Protein concentrates and textured protein substances	374 661	5 670 975	857 829	10 519 491
2106901000	Dried bean curd and bean curd sticks	12	34 006	1 345	61 774
2106902000	Flavoured or colored syrups	47 585	1 845 942	189 044	5 502 731
2106903000	Non-dairy creamer	6 230 700	111 162 357	12 096 999	198 798 855
2106904000	Autolysed yeast preparations	10 462	189 406	96 504	1 134 396
2106905100	Non-alcoholic prep used as raw material to make composite conce	29 979	294 181	141 529	2 466 198
2106905200	Non-alcoholic comp concentrates for simp dilution with water to r	516 909	4 280 244	8 972 980	87 717 741
2106905300	Ginseng based products, non-alcoholic preparations use for makir	25	38 257	5 125	247 236
2106905900	Other non-alcoholic preparations use for making beverages	126 301	2 052 254	426 810	7 713 962
2106907000	Preparations vitamins or minerals, medic food and oth. food supler	743 878	4 788 759	8 471 984	75 580 077
2106908000	Mixtures of chemicals foodstuffs or sub with nutritive value, used	160 122	1 580 936	362 985	3 498 683
2106909100	Fortificant premixes	13 400	119 128	85 700	1 361 699
2106909200	Ginseng based preparations	1 031	19 495	49 248	226 014
2106909300	Food preparations for lactase deficient infants	468	905	9 665	24 587
2106909400	Other preparations for infant use	1 218	43 829	36 503	1 910 487

**I.3. IMPOR MENURUT KOMODITI / IMPORT BY HS COMMODITY**  
**\*\*\* DESEMBER/DESEMBER 2011 \*\*\***

HS	Uraian Komoditi Commodity Description	Berat Bersih / Net Weight (Kg)		Nilai / Value C.I.F (US\$)	
		Bulan ini Current Month	Kumulatif Cum.Jan. to date	Bulan ini Current Month	Kumulatif Cum.Jan. to date
2106909900	Other food preparations not elsewhere specified or included	645 193	9 613 678	4 774 789	80 394 391
2201100000	Mineral waters and aerated waters	181 218	2 186 495	172 412	1 893 391
2201901000	Ice and snow	0	465	0	1 187
2201909000	Other mineral waters or artificial	0	67 396	0	25 984
2202101000	Sparkling mineral waters and aerated waters, flavoured	80 681	4 767 123	86 111	2 516 422
2202109000	Other mineral water, containing added sugar/sweetening or flavour	2 923 930	20 077 146	1 742 808	14 204 343
2202901000	Flavoured uht milk drink	149 024	2 009 800	283 858	3 847 741
2202902000	Soya milk drink	479 491	4 057 158	339 062	3 284 817
2202903000	Non-aerated beverage ready for immediate consumption without c	1 028 932	10 715 126	1 129 868	12 469 939
2202909000	Oth non-alcoholic beverages, excluding fruit or vegetable juices	2 816 518	23 244 390	1 590 874	16 180 669
2203001000	Stout and porter	686	1 240	10 988	19 643
2203009000	Other beer made from malt, including ale	0	125 642	0	229 673
2204100000	Sparkling wine	3 415	10 373	55 042	121 921
2204211100	Wine, in containers <= 2 l, alcoholic strength by volume <= 15%	46 111	300 465	240 219	1 693 121
2204211200	Wine, in containers <= 2 l, alcoholic strength by volume > 15%	0	4 875	0	37 027
2204212100	Grape must, in container <= 2 l, alcoholic strength by volume <= 15%	0	6 300	0	36 548
2204212200	Grape must, in container <= 2 l, alcoholic strength by volume > 15%	0	268	0	3 544
2205101000	Vermouth & oth wine, in container <= 2 l, alcoholic strength by volu	0	1	0	32
2205102000	Vermouth & oth wine, in container <= 2 l, alcoholic strength by volu	0	212	0	2 520
2205901000	Vermouth & oth wine, in container > 2 l, alcoholic strength by volu	0	601	0	8 425
2206002000	Sake (rice wine)	12 260	30 860	20 800	68 960
2207100000	Undenatured ethyl alcohol of alcoholic strength by volume of >= 80	7 374	471 229	49 964	1 058 060
2207201100	Ethyl alcohol of an alcoholic strength by volume of > 99%	6 196	20 963	13 811	761 423
2207209000	Other ethyl alcohol and other spirits	0	536	0	18 233
2208201000	Brandy of an alcoholic strength by volume not exceeding 46% vol	6 401	127 422	110 195	1 942 746
2208204000	Other spirits of an alcoholic strength by volume exceeding 46% vol	4 021	8 844	78 089	106 587
2208301000	Whiskies of an alcoholic strength by volume not exceeding 46% vol	36 674	382 599	393 997	4 521 044
2208401000	Rum & tafia of an alcoholic strength by volume not exceeding 46% v	1 289	20 130	7 011	218 748
2208402000	Rum & tafia of an alcoholic strength by volume exceeding 46% vol	0	1 496	0	8 478
2208501000	Gin & geneva of an alcoholic strength by volume not exceeding 46%	559	28 137	2 912	261 894
2208502000	Gin & geneva of an alcoholic strength by volume exceeding 46% vol	286	2 398	5 040	33 585
2208601000	Vodka of an alcoholic strength by volume not exceeding 46% vol	12 929	72 839	97 788	720 908
2208701000	Liqueurs & cordials of an alcoholic strength by volume not exceed.!	4 337	44 049	53 691	542 796
2208901000	Medicated samsu of alcoholic strength by volume <= 40%	717	2 083	8 602	27 268
2208909000	Other spirituous beverages	0	2 615	0	27 094
2209000000	Vinegar and substitutes for vinegar obtained from acetic acid	53 099	833 367	69 603	1 079 433
2301100000	Flours, meals & pellets, of meat / meat offal; unfit for human cns	5 117 761	63 464 686	3 599 474	44 384 799
2301200000	Flours, meals & pellets, of fish/crustacean, molluscs/other aquatic im	8 164 976	100 720 167	8 276 572	112 105 142
2302100000	Bran, sharps and other residues of maize (corn)	322 661	5 951 064	309 520	5 168 667
2302300000	Bran, sharps and other residues of wheat	2 479 240	30 251 374	825 429	10 330 852
2302401000	Bran, sharps and other residues of rice	228 004	228 004	39 216	39 216
2302409000	Bran, sharps and other residues of other cereals	0	52 800	0	264 000
2302500000	Bran, sharps and other residues of leguminous plants	37 500	525 026	19 223	283 755
2303101000	Residues of starch manufacture of manioc (cassava) or sago	0	663 580	0	149 306
2303109000	Other residues of starch and similar residues	13 690 766	164 702 690	9 627 051	116 695 830
2303200000	Beet pulp, bagasse and other waste of sugar manufacture	0	154	0	283
2303300000	Brewing or distilling dregs and waste	13 642 185	261 157 783	4 139 393	78 046 352
2304000000	Oil-cake & other solid residues, in pellet form, from the extract of so	322 821 715	2 938 555 836	133 070 104	1 321 037 723
2305000000	Oil-cake & other solid residues, in pellet form, from the extract of gri	0	1 696 271	0	653 721
2306410000	Oil-cake and other solid residues of low erucic acid rape or colza se	15 984 340	135 741 526	3 312 170	32 367 445
2306490000	Other oil-cake and other solid residues of rape or colza seeds	1 186 779	7 327 095	265 471	1 779 162
2306600000	Oil-cake and other solid residues of palm nuts or kernels	0	222 420	0	73 842
2306902000	Oil-cake and other solid residues of maize (corn) germ	911 226	19 578 191	574 091	14 151 401
2306909000	Other oil-cake and other solid residues	1 574 550	18 089 364	294 599	3 800 115
2307000000	Wine lees; argol	0	4 963	0	98 743
2308000000	Vegetable materials and waste, residues of a kind used in animal fe	39 764	725 429	48 576	357 059
2309101000	Dog or cat food, put up for retail sale, containing meat	665 730	7 469 928	676 418	7 899 060
2309109000	Dog or cat food, put up for retail sale, not containing meat	1 134 557	11 921 235	1 429 887	15 456 491
2309901100	Complete feed for poultry	405 800	2 607 178	259 159	1 599 570
2309901200	Complete feed for swine	3 573 683	45 607 248	991 850	12 672 051
2309901300	Complete feed for prawn feed	176 510	2 421 902	175 347	2 280 324
2309901900	Other complete feed	135 605	617 974	125 830	776 086
2309902000	Premixes, feed supplements and feed additives for animal	4 390 343	45 708 835	10 840 568	119 131 349
2309903000	Other preparations of a kind used in animal feeding, containing me	29 415 409	343 285 645	17 983 109	190 736 122
2309909000	Other preparations of a kind used in animal feeding, not containing	19 547 935	196 371 741	13 170 760	126 905 406
2401101000	Virginia tobacco, not stemmed/stripped, flue-cured	3 093 124	15 733 942	10 078 189	56 588 148
2401102000	Virginia tobacco, not stemmed/stripped, not flue-cured	0	712 564	0	1 896 995
2401103000	Other tobacco, not stemmed/stripped, flue-cured	392 728	2 458 207	2 326 318	14 970 803
2401109000	Other tobacco, not stemmed/stripped, not flue-cured	1 177 578	11 982 118	6 216 450	65 236 250
2401201000	Virginia tobacco, partly/wholly stemmed/stripped, flue-cured	3 562 655	39 663 973	18 964 024	205 642 299
2401202000	Virginia tobacco, partly/wholly stemmed/stripped, not flue-cured	233 518	2 337 908	936 101	12 562 976

**I.3. IMPOR MENURUT KOMODITI / IMPORT BY HS COMMODITY**  
**\*\*\* DESEMBER/DESEMBER 2011 \*\*\***

H S	Uraian Komoditi Commodity Description	Berat Bersih / Net Weight (Kg)		Nilai / Value C.I.F (US\$)	
		Bulan ini Current Month	Kumulatif Cum.Jan. to date	Bulan ini Current Month	Kumulatif Cum.Jan. to date
2401203000	Oriental tobacco, partly/wholly stemmed/stripped	322 740	8 568 421	1 721 229	51 052 334
2401204000	Burley tobacco, partly/wholly stemmed/stripped	178 620	5 699 221	748 030	29 920 917
2401205000	Other tobacco, partly/wholly stemmed/stripped, flue-cured	591	6 290 180	29 449	28 663 853
2401209000	Other tobacco, partly/wholly stemmed/stripped, not flue-cured	0	6 631 610	0	31 766 357
2401301000	Tobacco stems	530 570	4 368 753	456 595	4 938 029
2401309000	Other tobacco refuse	97 770	2 123 558	183 642	3 949 052
2402100000	Cigars, cheroots and cigarillos,containing tobacco	3 505	59 475	57 621	561 405
2402201000	Beedies	0	2 078	0	69 166
2402209010	Cigarettes tobacco	0	7 421	0	105 207
2402209090	Other cigarettes containing tobacco	87 047	363 414	1 875 893	5 066 695
2402902000	Cigarettes of tobacco substitutes	1 649	1 659	39 100	41 098
2403101100	Blended tobacco, packed for retail sale	0	78 304	0	359 942
2403101900	Other smoking tobacco, packed for retail sale	0	480	0	1 896
2403102100	Blended tobacco, for cigarette making	829 014	9 517 790	6 487 814	74 390 483
2403102900	Oth manufactures tobacco for cigarettemaking	43 200	213 483	358 560	1 709 933
2403109000	Other smoking tobacco, whether or notcontaining tobacco substi	0	44 332	0	134 212
2403910000	Homogenised or reconstituted tobacco	1 538	219 788	17 046	1 386 899
2403991000	Tobacco extracts and essences	157	42 609	55 379	687 384
2403999000	Oth manufactures tobacco & manufacturedtobacco substitutes	0	4 808	0	14 460
2501001000	Table salt	35	556	113	3 088
2501004100	Oth salt cont. at least 94.7% sodium chl a dry basis ,in package net	110 000	2 094 178	49 854	825 558
2501004900	Oth salt cont. at least 94.7% sodium chl a dry basis ,in package net	132 284 388	2 833 660 840	5 933 904	145 557 852
2501005000	Sea water	0	844	0	13 203
2501009000	Other salt	16	114 379	353	90 856
2502000000	Unroasted iron pyrites	25 844	679 844	11 285	153 089
2503000000	Sulphur of all kinds, oth than sublimed,precipitated and colloidal s	22 063 722	405 797 316	5 185 537	91 873 076
2504100000	Natural graphite, in powder or in flakes	755 162	11 461 088	352 972	4 623 177
2504900000	Natural graphite, in other form	396 897	1 799 043	117 769	852 853
2505100000	Silica sands and quartz sands	3 854 598	35 735 919	503 345	5 116 691
2505900000	Other natural sands,whether/not coloredother than metal-bearing	207 418	6 187 367	204 160	2 529 645
2506100000	Quartz	1 526 604	15 343 019	165 931	1 447 047
2506200000	Quartzite	26 878	455 138	14 718	306 229
2507000000	Kaolin and other kaolinic clays,whetheror not calcined	9 324 543	125 140 913	2 796 241	33 177 326
2508100000	Bentonite	28 161 135	156 549 176	2 571 585	22 487 481
2508300000	Fire-clay	826 933	9 041 815	385 642	4 486 734
2508400000	Other clays	5 406 500	66 172 814	1 176 428	23 164 605
2508500000	Andalusite, kyanite and sillimanite	44 000	1 799 457	21 453	870 881
2508600000	Mullite	319 615	3 518 635	137 730	1 518 946
2508700000	Chamotte or dinas earths	216 876	3 113 374	74 113	1 138 846
2509000000	Chalk	146 822	1 748 236	67 904	912 777
2510101000	Apatite, unground	2 944	79 760	19 251	425 905
2510109000	Other natural calcium phosphates,naturaaluminium calcium phos	16 000	897 143 004	68 844	129 517 679
2510201000	Apatite, ground	36 970	114 037	118 625	333 388
2510209000	Other natural calcium phosphates,naturaaluminium calcium phos	0	292	0	975
2511100000	Natural barium sulphate (barytes)	4 866 565	165 447 858	935 947	21 729 470
2511200000	Natural barium carbonate (witherite)	4	4	4	4
2512000000	Siliceous fossil meals and similarsiliceous earths	478 556	6 663 748	274 012	4 494 748
2513100000	Pumice stone	971	66 898	15 423	154 061
2513200000	Emery, natural corundum, natural garnetand other natural abrasiv	5 398 819	25 443 945	1 841 151	8 149 408
2514000000	Slate, whether or not roughly trimmedor merely cut	0	85 198	0	49 262
2515110000	Marble and travertine, crude or roughlytrimmed	277 583	2 216 466	70 578	434 640
2515121000	Marble and travertine, merely cut intoblocks	2 888 356	35 503 648	419 129	4 013 409
2515122000	Marble and travertine, merely cut intoslabs	2 932 001	27 800 397	1 145 322	10 814 900
2515200000	Ecaussine & other calcareous monumentalor building stone; alaba	0	199 904	0	79 200
2516110000	Granite, crude or roughly trimmed	112	10 719 932	464	266 184
2516121000	Granite, merely cut into blocks	0	5 238 050	0	1 267 654
2516122000	Granite, merely cut into slabs	1 913 168	23 822 537	769 894	7 967 417
2516200000	Sandstone	452	481 133	210	157 088
2516900000	Other monumental or building stone	61 533	1 164 935	37 154	658 816
2517100000	Pebbles, gravel, broken/crushed stonewhether or not heat treatec	27 571 003	386 228 819	266 013	3 613 208
2517410000	Granules, chippings and powder of marblewhether or not heat tra	0	84 697	0	26 033
2517490000	Granules, chippings & powder of stones owhethet or not heat trea	197 408	1 978 527	39 530	563 796
2518100000	Dolomite, not calcined or sintered	800	1 036	17 200	17 932
2518200000	Dolomite, calcined or sintered	981 260	5 165 673	188 428	1 159 683
2518300000	Dolomite, ramming mix	0	500 250	0	166 385
2519100000	Natural magnesium carbonate (magnesite)	6 703 657	31 318 753	2 803 884	12 161 449
2519900000	Fused magnesia; dead-burned magnesia	4 536 740	31 911 814	2 081 681	13 365 097
2520100000	Gypsum, anhydrite	100 853 963	1 533 424 503	3 168 761	47 929 309
2520201000	Plasters, for use in dentistry	10 111 600	10 287 619	326 690	460 548
2520209000	Other plasters	14 812 611	153 989 269	1 257 630	12 168 565
2521000000	Limestone flux; limestone and othercalcareous stone	18 516 118	196 499 495	407 025	9 553 081

**I.3. IMPOR MENURUT KOMODITI / IMPORT BY HS COMMODITY**  
**\*\*\* DESEMBER/DESEMBER 2011 \*\*\***

HS	Uraian Komoditi Commodity Description	Berat Bersih / Net Weight (Kg)		Nilai / Value C.I.F (US\$)	
		Bulan ini Current Month	Kumulatif Cum.Jan. to date	Bulan ini Current Month	Kumulatif Cum.Jan. to date
2522100000	Quicklime	5 946 230	72 677 359	730 722	6 905 863
2522200000	Slaked lime	304 498	4 875 118	91 279	1 192 636
2522300000	Hydraulic lime	14 319	139 437	2 869	40 522
2523101000	Cement clinkers, for white cement	3 132	13 317 793	9 638	805 988
2523109000	Other cement clinkers	39 698 748	1 191 016 684	2 040 931	59 585 834
2523210000	Portland cement, white cement, whether or not artificially colored	121	164	938	1 104
2523291000	Portland cement, colored cement	43 278 000	374 351 000	2 228 345	17 297 293
2523299000	Other portland cements	28 305 354	95 814 358	1 560 613	4 323 366
2523300000	Aluminous cement	448 268	6 722 523	356 042	5 256 012
2523900000	Other hydraulic cements	9 819 000	228 647 141	484 568	9 961 197
2524100000	Crocidolite	0	50 000	0	26 770
2524900010	Chrysotile	12 303 950	123 963 626	6 688 287	66 393 253
2524900090	Other asbestos, crocidolite & chrysotile	0	35 551	0	48 857
2525100000	Crude mica and mica rifted into sheets or splittings	535	2 410 528	2 962	329 068
2525200000	Mica powder	327 557	3 347 548	429 039	4 762 598
2526100000	Natural steatite, not crushed, not powdered	200 000	1 852 001	25 350	224 138
2526201000	Talc powder, crushed or powdered	10 143 568	109 630 525	2 946 710	23 833 608
2526209000	Oth natural steatite, crushed/powdered	242 657	5 661 046	254 459	1 397 135
2528100000	Natural sodium borates and concentrates thereof (whether or not)	0	330	0	6 220
2528900000	Natural boric acid containing not more than 85% of h3bo3 on the d	291 626	2 836 897	159 145	1 841 373
2529100000	Felspar	18 058 268	322 169 058	2 024 603	25 764 123
2529210000	Fluorspar, containing by weight 97% or less of calcium fluoride	76 000	1 321 786	27 320	412 334
2529220000	Fluorspar, containing by weight more than 97% of calcium fluoride	21 000	1 445 987	11 402	748 693
2529300000	Leucite; nepheline & nepheline syenite	204 635	2 344 274	86 120	917 522
2530100000	Vermiculite, perlite and chlorites, unexpanded	511 393	27 492 443	200 980	3 171 171
2530201000	Kieserite	38 723 232	251 921 601	6 708 318	41 735 491
2530202000	Epsomite	0	220 020	0	42 224
2530900000	Other mineral substances not elsewhere specified or included	4 206 533	48 929 706	2 815 701	28 168 924
2601110000	Iron ores and concentrates, other than roasted iron pyrites : non ag	16 557 511	1 792 233 542	1 857 854	404 080 863
2601120000	Iron ores and concentrates, other than roasted iron pyrites : agglom	0	11 330 193	0	2 224 130
2601200000	Roasted iron pyrites	384 339	700 792	204 490	378 081
2602000000	Manganese ores & concentrates, including ferruginous manganese,	0	228 325	0	291 104
2603000000	Copper ores and concentrates	21 605 287	32 953 670	67 771 198	103 695 699
2604000000	Nickel ores and concentrates	1	1 787	109	14 209
2605000000	Cobalt ores and concentrates	0	1	0	3
2606000000	Aluminium ores and concentrates	39 025	531 520	34 621	420 857
2607000000	Lead ores and concentrates	24 996	263 448	10 551	185 833
2608000000	Zinc ores and concentrates	1 496	15 063	20 406	202 761
2609000000	Tin ores and concentrates	152 673	3 233 135	110 250	2 100 256
2610000000	Chromium ores and concentrates	518 000	3 932 898	324 576	2 092 876
2611000000	Tungsten ores and concentrates	68	2 636	4 879	176 715
2612100000	Uranium ores and concentrates	0	1	0	682
2612200000	Thorium ores and concentrates	0	7	0	2 550
2613900000	Molybdenum ores and concentrates, other than roasted	1	1	184	184
2614001000	Titanium ores and concentrates, ilmenite ores and concentrates	5 000	10 000	3 476	7 164
2614009000	Titanium ores and concentrates, other than ilmenite ores & con	389 050	4 670 611	742 153	5 178 915
2615100000	Zirconium ores and concentrates	486 480	16 896 366	1 280 276	34 408 245
2615900000	Other niobium, tantalum ores and concentrates vanadium or zircon	72 180	6 597 659	256 452	2 934 908
2616100000	Silver ores and concentrates	0	1 749	0	68 478
2616900000	Precious metal ores other than silver ores	29	289	19 223	162 905
2617100000	Antimony ores and concentrates	7 528	377 107	49 670	593 588
2617900000	Other ores and concentrates.	18 000	486 720	7 650	228 984
2618000000	Granulated slag (slag sand) from the manufacture of iron or steel	0	2	0	155
2619000000	Slag, dross (not granula slag), & othwaste from the manufac. of iron	0	2	0	61
2620190000	Ash & residues containing mainly zinc, other than hard zinc spelter	0	2 010	0	2 714
2620290000	Ash & residues containing mainly lead, other than leaded gasoline :	0	12	0	436
2620300000	Ash & residues containing mainly copper	0	6 662	0	126 495
2620400000	Ash & residues containing mainly aluminium	0	1	0	327
2620600000	Ash & residues containing arsenic, mercury, thallium or their mixtu	0	6	0	134
2701110000	Anthracite	2 458 000	38 272 549	812 283	10 516 526
2701121000	Bituminous coal: coking coal	119	44 709	1 358	40 481
2701129000	Bituminous coal: other than coking coal	0	802 993	0	254 890
2701190000	Other coal	253 314	3 328 955	126 556	1 735 854
2701200000	Briquettes, ovoids & similar solid fuels manufactured from coal	214 028	2 865 406	78 408	978 541
2702100000	Lignite, whether or not pulverised, but not agglomerated	0	5 206	0	10 203
2702200000	Agglomerated lignite	71 068	117 154	185 715	297 395
2703001000	Peat, whether or not compressed into bales, but not agglomerated	0	60 344	0	6 918
2703002000	Agglomerated peat	0	289 789	0	69 744
2704001000	Coke & semi-coke of coal	5 500 614	62 441 588	2 344 788	25 644 956
2704002000	Coke & semi-coke of lignite or of peat	0	549 200	0	250 488
2704003000	Retort carbon	678 672	6 388 438	270 099	2 188 937

**I.3. IMPOR MENURUT KOMODITI / IMPORT BY HS COMMODITY**  
**\*\*\* DESEMBER/DESEMBER 2011 \*\*\***

H S	Uraian Komoditi Commodity Description	Berat Bersih / Net Weight (Kg)		Nilai / Value C.I.F (US\$)	
		Bulan ini Current Month	Kumulatif Cum.Jan. to date	Bulan ini Current Month	Kumulatif Cum.Jan. to date
2705000000	Coal gas, water gas, producer gas and similar gases other than petr	549	2 473	11 235	61 803
2706000000	Tar distilled from coal, from lignite or from peat & other mineral tar	90 000	860 655	55 031	513 748
2707200000	Toluol (toluene)	1 760	40 368	13 754	159 220
2707300000	Xylol (xylenes)	17 081	5 937 575	35 246	6 681 390
2707400000	Napthalene	158 884	1 418 347	281 002	2 412 844
2707500000	Oth. aromatic hydrocarbon mix. of >= 65% by volume, distills at 250.	2 851 705	23 620 976	3 512 782	29 201 801
2707910000	Creosote oils	16 000	48 000	34 928	100 432
2707992000	Carbon black feedstock	0	10	0	365
2707999000	Other products of the distilled of high temperature coal tar	4 487 914	25 366 415	4 618 489	24 770 844
2708100000	Pitch	4 296 435	22 327 825	2 644 868	13 552 465
2708200000	Pitch coke	0	800	0	720
2709001000	Crude petroleum oil	1 335 418 336	13 253 499 453	1 157 290 274	11 154 237 647
2709002000	Condensate	0	1	0	193
2709009000	Other petroleum oil, crude	14 257	88 352	32 580	217 569
2710111100	Motor spirit, premium leaded	13 932 608	166 905 079	14 038 774	169 505 332
2710111200	Motor spirit, premium unleaded	852 363 371	11 104 822 228	835 379 935	11 550 528 762
2710111400	Motor spirit, regular unleaded	0	5	0	209
2710111500	Other motor spirit, leaded	91	7 545	1 195	15 503
2710111600	Other motor spirit, unleaded	0	261 182 620	0	238 950 567
2710112000	Aviation spirit	0	1 675 243	0	3 355 914
2710113000	Tetrapropylene	1 199 459	4 219 710	1 451 548	4 695 981
2710114000	White spirit	79 992	9 133 697	145 302	11 078 758
2710115000	Low aromatic solvents containing by weight <= 1 % aromatic conte	2 394 955	21 984 553	3 533 431	32 647 656
2710116000	Other solvent spirits	2 851	67 574	11 791	155 129
2710117000	Naphtha, reformat or preparations for preparing spirits	137 248 748	1 267 996 292	131 102 692	1 211 803 437
2710119000	Other petroleum oil, light oil & other than crude	1 194 809	19 798 021	1 864 800	30 024 443
2710191300	Aviation turbine fuel (jet fuel) having a flash point of not less than 2	6 253	984 806	47 985	1 154 703
2710191400	Aviation turbine fuel (jet fuel) having a flash point of less than 23-c	48 510 061	682 092 338	49 390 676	690 115 144
2710191600	Kerosene	45 000	59 255	130 921	158 097
2710191900	Other medium oils and preparations	5 290 769	121 231 620	8 441 835	177 717 716
2710192000	Topped crudes	42 650	753 154	94 674	1 400 654
2710193000	Carbon black feedstock oil	6 827	161 973 399	57 075	96 727 047
2710194100	Lubricating oil base stock	8 876 902	155 923 333	13 077 055	230 089 493
2710194200	Lubricating oils for aircraft engines	10 200	184 487	64 022	985 637
2710194300	Other lubricating oils	11 033 129	155 218 751	28 922 073	366 616 390
2710194400	Lubricating greases	1 905 582	18 403 962	5 351 352	49 016 233
2710195000	Hydraulic brake fluid	12 992	376 652	39 792	1 066 500
2710196000	Transformer and circuit breakers oils	3 924 200	20 420 268	4 813 971	28 038 692
2710197100	High speed diesel fuel	981 706 203	10 895 267 873	938 408 694	10 205 831 173
2710197200	Other diesel fuel	192 824 292	1 875 247 999	183 134 531	1 769 665 422
2710197900	Other fuel oils	79 077 269	1 211 252 557	55 135 126	793 974 859
2710199000	Oth petroleum oils & oils obtained from bituminous minerals (othe	2 715 168	37 927 460	3 692 342	56 447 041
2710990000	Other waste oils	0	7 543	0	26 330
2711110000	Liquid natural gas	0	557	0	13 014
2711120000	Liquid propane	67 742 354	795 084 942	52 655 022	674 627 862
2711130000	Liquid butanes	106 822 929	838 683 067	88 918 782	736 750 806
2711141000	Liquid ethylene	6 167	47 980	15 176	166 811
2711149000	Liquid propylene, butylene & butadiene	3 086	51 860	14 318	228 387
2711190000	Other liquid petroleum gas	0	403	0	19 510
2711210000	Natural gas in gaseous state	0	14 247	0	4 115
2711290000	Other petroleum gas in gaseous state	948	47 528	133 049	669 129
2712100000	Petroleum jelly	268 312	3 350 415	554 551	7 122 556
2712200000	Paraffin wax containing by weight less than 0.75% of oil	704 885	6 862 837	959 520	9 515 017
2712901000	Other paraffin wax	1 442 982	14 167 268	2 178 509	21 896 994
2712909000	Microcrystalline petroleum wax, slack wax, ozokerite, lignite wax, ꞑ	384 240	4 810 397	1 126 566	12 633 670
2713110000	Petroleum coke, not calcined	30 219 600	51 299 849	10 820 196	23 940 384
2713120000	Petroleum coke, calcined	197 498	43 060 076	123 590	27 338 973
2713200000	Petroleum bitumen	87 035 602	520 290 492	53 865 462	307 424 586
2713900000	Other residues of petroleum oils or of oils obtained from bituminou	2	19 533	538	99 834
2714100000	Bitumen and asphalt, natural bituminous or oil shale and tar sands	60 547	259 238	40 431	162 271
2714900000	Bitumen and asphalt, natural asphaltic sand and asphaltic rocks	2 864 393	28 871 228	1 795 361	19 004 643
2715000000	Bituminous mix. based on natur. asphalt on natur. bitumen, on pet	124 347	1 333 619	266 513	2 817 420
2716000000	Electrical energy	10 311	468 655	4 959	75 249
2801100000	Chlorine	284 189	2 438 029	188 383	1 898 254
2801200000	Iodine	28	4 785	3 732	180 419
2801300000	Fluorine; bromine	2 486	412 870	54 391	902 759
2802000000	Sulphur, sublimed or precipitated, colloidal sulphur	3 543 254	93 914 687	1 169 764	26 582 233
2803001000	Rubber grade carbon black	10 100 023	121 026 876	13 323 879	153 295 445
2803002000	Acetylene black	514 872	5 468 408	1 185 637	13 478 504
2803003000	Other carbon blacks	970 641	15 920 854	1 641 247	24 166 805
2803009000	Other carbon	2 164 040	12 282 283	2 376 962	19 960 702

**I.3. IMPOR MENURUT KOMODITI / IMPORT BY HS COMMODITY**  
**\*\*\* DESEMBER/DESEMBER 2011 \*\*\***

HS	Uraian Komoditi Commodity Description	Berat Bersih / Net Weight (Kg)		Nilai / Value C.I.F (US\$)	
		Bulan ini Current Month	Kumulatif Cum.Jan. to date	Bulan ini Current Month	Kumulatif Cum.Jan. to date
2804100000	Hydrogen	292 173	1 505 144	124 502	1 527 864
2804210000	Argon	1 374 549	9 321 684	757 619	6 619 317
2804290000	Other rare gases	123 904	3 188 847	336 578	4 012 336
2804300000	Nitrogen	1 698 932	19 519 773	385 482	4 517 366
2804400000	Oxygen	2 511 143	24 783 963	849 284	7 795 363
2804500000	Boron; tellurium	368	6 688	421	24 240
2804610000	Silicon, containing by weight >= 99.99%	11 549	125 126	754 508	11 030 245
2804690000	Silicon, containing by weight < 99.99%	593 153	9 209 056	1 438 064	23 448 621
2804700000	Phosphorus	31 051	359 345	612 348	12 834 593
2804800000	Arsenic	86 500	232 502	120 377	466 874
2804900000	Selenium	1 238	29 751	84 226	2 209 872
2805110000	Sodium	123 741	611 307	995 473	2 435 319
2805120000	Calcium	24 877	74 967	27 804	109 218
2805190000	Other alkali or alkaline-earth metals	219 804	2 184 259	764 596	7 677 543
2805400000	Mercury	233	7 862	40 599	476 411
2806100000	Hydrogen chloride (hydrochloric acid)	1 741 238	19 249 285	473 165	5 807 545
2806200000	Chlorosulphuric acid	5	7	80	240
2807000000	Sulphuric acid; oleum.	15 789 121	158 137 521	1 530 796	14 949 907
2808000000	Nitric acid; sulphonic acids	784 505	11 187 313	469 281	5 944 031
2809100000	Diphosphorus pentaoxide	92	34 848	1 040	115 268
2809203000	Phosphoric acids, hypophosphoric acids and hypophosphoric acids	1 627 854	21 265 682	1 692 164	19 035 654
2809209000	Other phosphoric acids, hypophosphoric acids and hypophosphoric acids	10 479 726	272 548 481	12 343 580	177 635 422
2810000000	Oxide of boron; boric acids	552 803	4 856 326	599 561	4 821 399
2811110000	Hydrogen fluoride (hydrofluoric acid)	183 402	1 450 570	242 709	2 293 810
2811191000	Arsenic acid	80 000	335 469	47 040	264 980
2811199000	Other inorganic acids	995	1 791 751	35 548	1 707 706
2811210000	Carbon dioxide	279 897	2 783 515	225 937	1 913 413
2811221000	Silica powder	1 856 677	23 203 442	1 677 038	23 882 028
2811229000	Silicon dioxide, other form	1 200 967	19 930 554	1 005 201	20 120 585
2811291000	Diarsenic pentaoxide	382	44 058	6 956	75 068
2811299000	Other inorganic oxygen compounds of non metals	473 889	3 007 573	597 850	3 955 833
2812100000	Chlorides and chloride oxides	0	146 796	0	279 508
2812900000	Other halides and halide oxides of nonmetals	2 740	134 124	378 973	2 667 782
2813100000	Carbon disulphide	0	390 759	0	337 563
2813900000	Other sulphides of non-metal	27	15 589	199	236 933
2814100000	Anhydrous ammonia	0	84 671 566	0	44 681 157
2814200000	Ammonia in aqueous solution	4 970	77 519	41 415	498 500
2815110000	Sodium hydroxide (caustic soda), solid	888 214	17 902 608	558 649	10 145 668
2815120000	Sodium hydroxide (caustic soda), in aqueous solution (lye or liquid s	5 863 231	38 035 636	1 143 588	13 377 340
2815200000	Potassium hydroxide (caustic potash)	957 119	12 367 672	1 119 646	13 684 795
2815300000	Peroxides of sodium or potassium	1	10 226	107	107 592
2816100000	Hydroxide and peroxide of magnesium	55 848	703 867	219 407	2 535 227
2816400000	Oxides, hydroxides & peroxides, of strontium or barium	82 643	300 191	191 365	1 306 557
2817001000	Zinc oxide	623 015	8 281 480	1 251 853	17 379 341
2817002000	Zinc peroxide	13 879	277 723	29 501	443 535
2818100000	Artificial corundum, whether or not chemically defined	141 257	4 103 852	160 158	3 415 262
2818200000	Aluminium oxide, other than artificial corundum	46 570 246	441 332 778	19 110 416	190 860 052
2818300000	Aluminium hydroxide	14 811 064	100 448 062	4 419 097	31 447 230
2819100000	Chromium trioxide	92 023	866 964	397 441	3 503 381
2819900000	Other chromium oxides and hydroxides	14 235	223 818	107 920	1 307 278
2820100000	Manganese dioxide	1 830 154	20 718 059	2 944 781	35 624 125
2820900000	Other manganese dioxide	93 526	1 544 012	82 922	2 047 558
2821100000	Iron oxides and hydroxides	1 237 390	12 198 329	1 501 244	13 841 854
2821200000	Earth colors	8 951	151 739	6 688	121 760
2822000000	Cobalt oxides and hydroxides, commercial	22 708	262 120	294 721	3 170 121
2823000000	Titanium oxides.	788 090	11 549 871	2 656 580	38 054 492
2824100000	Lead monoxide (litharge, massicot)	20 314	260 173	106 627	1 166 082
2824900000	Other lead monoxide	26 909	235 372	104 144	1 439 537
2825100000	Hydrazine, hydroxylamine, inorganic salt	24 347	2 116 901	79 588	6 626 874
2825200000	Lithium oxide and hydroxide	608	48 240	5 610	331 501
2825300000	Vanadium oxides and hydroxides	0	28 283	0	548 636
2825400000	Nickel oxides and hydroxides	21 866	254 534	353 734	5 023 256
2825500000	Copper oxides and hydroxides	31 572	829 051	177 172	6 409 773
2825600000	Germanium oxides and zirconium dioxide	0	24 401	0	94 078
2825700000	Molybdenum oxides and hydroxides	0	10 525	0	95 370
2825800000	Antimony oxides	66 323	778 165	645 900	8 002 544
2825900000	Other inorganic bases	26 582	1 067 102	242 012	2 500 188
2826120000	Fluorides of aluminium	320	4 315	2 543	15 854
2826190000	Other fluorides	61 757	1 475 410	100 500	1 403 803
2826300000	Sodium hexafluoroaluminate (synthetic cryolite)	32 406	370 160	63 080	661 153
2826900000	Other complex fluorine salt.	42 846	1 132 885	147 534	2 078 993

**I.3. IMPOR MENURUT KOMODITI / IMPORT BY HS COMMODITY**  
**\*\*\* DESEMBER/DESEMBER 2011 \*\*\***

H S	Uraian Komoditi Commodity Description	Berat Bersih / Net Weight (Kg)		Nilai / Value C.I.F (US\$)	
		Bulan ini Current Month	Kumulatif Cum.Jan. to date	Bulan ini Current Month	Kumulatif Cum.Jan. to date
2827100000	Ammonium chloride	646 139	5 658 109	162 624	1 524 552
2827201000	Calcium chloride, commercial grades	426 103	2 167 328	127 184	2 385 487
2827209000	Calcium chloride, not commercial grades	1 285 964	12 449 531	424 881	3 894 253
2827310000	Other chlorides of magnesium	7 282	998 881	68 058	697 316
2827320000	Other chlorides of aluminium	2 037 766	16 324 161	893 854	6 612 084
2827350000	Other chlorides of nickel	13 106	150 093	114 378	1 144 008
2827390010	Other chlorides of zinc	183 073	2 687 329	125 462	1 765 982
2827390090	Other chlorides of iron, cobalt and of other materials	74 230	1 758 104	303 715	4 887 671
2827410000	Chloride oxides & chloride hydroxides, of copper	3 000	110 904	11 850	5 605 561
2827490000	Other chloride oxides & chloride hydroxides	155 695	3 049 482	390 543	2 298 659
2827510000	Bromides of sodium or of potassium	57 851	983 360	168 647	2 566 787
2827590000	Other bromides	25 400	386 745	92 204	996 403
2827600000	Iodides and iodide oxides	1 660	42 242	43 788	1 079 980
2828100000	Commercial calcium hypochlorite & other calcium hypochlorites	113 135	2 344 861	112 131	2 655 704
2828901000	Sodium hypochlorite	27 929	47 327	9 556	54 225
2828909000	Other hypochlorite	129 872	1 720 092	102 398	1 753 705
2829110000	Chlorates of sodium	251 524	28 046 340	180 701	14 179 450
2829190000	Other chlorates	96 007	3 405 666	181 685	4 130 445
2829900000	Bromat dan perbromat, iodat & periodat	5 043	249 588	283 654	2 306 728
2830100000	Sodium sulphides	1 360 000	9 439 552	906 017	6 477 832
2830900000	Other sulphides	32 456	378 564	89 627	729 864
2831100000	Dithionites and sulfoxylates of sodium	832 667	11 412 193	1 384 341	9 472 014
2831900000	Other dithionites and sulfoxylates	8 449	90 348	15 930	216 034
2832100000	Sodium sulphites	1 694 924	16 350 753	873 094	8 041 145
2832200000	Other sulphites	110 603	967 752	75 669	556 421
2832300000	Thiosulphates	34 429	1 849 562	40 698	754 246
2833110000	Disodium sulphate	15 644 319	162 002 691	1 906 497	22 367 802
2833190000	Other sodium sulphates	14 934	95 907 680	70 727	14 079 106
2833210000	Magnesium sulphate	624 472	9 793 067	162 300	2 408 595
2833221000	Aluminium sulphate :commercial grade	0	80 599	0	115 913
2833229000	Aluminium sulphate:other grade	1 913	133 284	70 053	179 990
2833240000	Nickel sulphate	32 216	636 029	302 999	4 947 940
2833250000	Copper sulphate	980 079	14 388 842	2 329 960	34 634 783
2833270000	Barium sulphate	127 151	1 750 701	128 909	1 756 141
2833291000	Of chromium or zinc	659 777	7 782 237	496 012	4 842 014
2833292000	Tribasic lead sulphate	26 578	477 627	83 487	1 137 887
2833299000	Other sulphate of other material	193 678	6 988 747	93 574	3 011 299
2833300000	Alums	42	334 358	2 824	133 204
2833400000	Peroxosulphates (persulphates)	237 365	1 720 322	292 041	2 096 888
2834100000	Nitrites	324 666	2 624 141	201 637	1 520 141
2834210000	Nitrates of potassium	202 416	1 893 932	195 239	1 964 836
2834290000	Other nitrates	185 072	2 717 119	285 974	2 458 020
2835100000	Phosphinates (hypophosphites) and phosphonates (phosphites)	27 363	680 488	118 782	2 607 812
2835220000	Phosphates of mono- or disodium	23 737	2 505 317	56 215	2 721 773
2835240000	Phosphates of potassium	116 478	3 454 876	208 316	6 456 788
2835251000	Dicalcium phosphate, feed grade	1 738 120	40 943 752	911 636	18 979 002
2835259000	Other hypophosphites, phosphonates and other phosphates, polyphosphates	691 320	5 086 592	362 926	2 943 234
2835260000	Other phosphates of calcium	3 856 690	21 875 645	2 279 481	14 257 989
2835290000	Other phosphates	171 441	2 842 664	220 914	3 121 935
2835310000	Sodium triphosphate (sodium tripolyphosphate)	1 942 922	23 804 405	2 241 616	23 177 075
2835391000	Tetrasodium pyrophosphate	8 298	572 373	17 548	839 447
2835399000	Other polyphosphates	381 045	6 478 018	822 894	13 992 486
2836200000	Disodium carbonate	116 190 874	949 897 637	31 979 341	252 074 171
2836300000	Sodium hydrogencarbonate (sodium bicarbonate)	6 533 898	78 493 142	2 451 064	28 013 842
2836400000	Potassium carbonates	875 088	9 030 224	980 754	8 984 080
2836501000	Calcium carbonate, food or pharmaceutical grade	576 128	10 713 097	300 930	3 945 321
2836509000	Calcium carbonate, other grade	4 029 809	69 602 762	1 491 232	16 838 831
2836600000	Barium carbonate	288 190	4 064 838	178 571	2 552 301
2836910000	Lithium carbonates	0	171 328	0	326 108
2836920000	Strontium carbonate	114 000	1 052 795	74 640	679 348
2836990000	Other carbonates	545 944	10 128 295	901 887	12 046 510
2837110000	Cyanides and cyanide oxides, of sodium	480 000	5 804 201	957 765	11 597 539
2837190000	Other cyanides and cyanide oxides	1	46 701	12 963	483 737
2837200000	Complex cyanides	0	230	0	42 926
2839110000	Sodium metasilicates	174 396	3 523 038	83 865	2 260 044
2839191000	Sodium silicates	4 069 411	34 375 326	1 103 913	10 118 612
2839199000	Other silicates of sodium	559 585	9 932 348	354 820	7 156 569
2839900000	Other silicates; commercial alkali metal silicates	376 552	8 499 387	473 725	11 305 963
2840110000	Disodium tetraborate (refined borax), anhydrous	0	1 385	0	16 317
2840190000	Other disodium tetraborate (refined borax)	1 714 600	62 692 163	1 037 014	39 345 927
2840200000	Other borates	14 175	495 097	9 731	553 413

**I.3. IMPOR MENURUT KOMODITI / IMPORT BY HS COMMODITY**  
**\*\*\* DESEMBER/DESEMBER 2011 \*\*\***

HS	Uraian Komoditi Commodity Description	Berat Bersih / Net Weight (Kg)		Nilai / Value C.I.F (US\$)	
		Bulan ini Current Month	Kumulatif Cum.Jan. to date	Bulan ini Current Month	Kumulatif Cum.Jan. to date
2840300000	Peroxoroborates (perborates)	0	133 855	0	189 070
2841300000	Sodium dichromate	222	453 904	1 317	728 097
2841500000	Other chromates and dichromates,peroxochromates	19 233	165 934	73 127	690 684
2841610000	Potassium permanganate	338	531 515	7 848	1 507 293
2841690000	Other manganit	0	3 155	0	9 091
2841700000	Molybdates	3 526	30 608	40 660	473 669
2841800000	Tungstates (wolframates)	6	28 098	410	78 707
2841900000	Oth salts of oxometallic orperoxometallic acids	35 620	383 034	123 940	2 012 869
2842100000	Double/complex silicates,includ aluminosilicates w.or not chemica	1 519 798	21 461 396	857 647	11 908 227
2842901000	Sodium arsenite	19 806	231 187	18 000	601 361
2842902000	Copper and/or chromium salts	20	96 544	118	40 423
2842909000	Oth salts of inorganic acids/peroxoacid	38 292	914 289	89 183	5 048 539
2843100000	Colloidal precious metals	0	65 475	0	2 476 069
2843210000	Silver nitrate	80	14 377	12 638	514 020
2843290000	Other silver compounds	1 349	27 830	276 176	3 373 781
2843300000	Gold compounds	835	7 269	30 091	3 591 802
2843900000	Other amalgams and other compoundcolloidal precious metals	1 520	23 510	81 796	1 384 567
2844109000	Ceramic products & mixtures containingnatural uranium	0	3	0	10
2844309000	Ceramics products & mixtures containinguranium depleted in u23!	0	7	0	184
2844401100	Radium and its salts	0	286	0	74 719
2844401900	Other radioactive elements & isotopes &compounds, radioactive r	208	1 352	17 731	268 533
2844409000	Ceramic products & mixtures containingisotop or compound,radio	237	42 215	130 334	6 364 272
2845100000	Heavy water (deuterium oxide)	0	206	0	352
2845900000	Other isotops other than those heading28.44	2 667	22 975	7 553	46 939
2846100000	Cerium compounds	22	36 548	1 399	1 086 719
2846900000	Other compounds, inorganic or organicof rare-earth metal	9	856	1 348	50 343
2847001000	Liquid hydrogen peroxide,whether or notsolidified with urea	2 049 554	14 517 971	1 038 520	7 513 980
2847009000	Hydrogen peroxide, whether or notsolidified with urea other form	108 280	606 997	53 308	387 818
2848000000	Phosphides, whether or not chemicallydefined excluding ferropho:	44 412	141 458	207 768	648 036
2849100000	Carbides, whether or not chemicallydefined of calcium	1 067 925	12 132 593	769 469	7 871 673
2849200000	Carbides, whether or not chemicallydefined of silicon	160 543	1 384 505	269 712	2 572 373
2849900000	Carbides, whether or not chemicallydefined of other material	28 451	191 922	130 946	844 243
2850000000	Hydrides, nitrides, azides, silicidesand borides	262	11 163	22 430	339 595
2852001000	Mercury sulphate	26	2 448	7 899	64 625
2852002000	Mercury compounds of a kind used as	0	11	0	3 670
2852009000	Other compounds, inorganic/organic, ofmercury, excluding amalg;	37	1 682	9 080	115 999
2853000000	Liquid, compressed air, other inorganic(incl distil/conductivity wat	801	12 716	20 904	132 105
2901100000	Saturated acyclic hydrocarbons.	227 261	7 919 954	536 087	13 238 781
2901210000	Ethylene	115 710 458	674 594 543	123 200 106	792 682 165
2901220000	Propene (propylene)	52 453 418	233 936 835	71 502 921	326 797 459
2901230000	Butene (butylene) and isomers thereof	2 004 863	21 902 774	3 091 172	37 150 906
2901240000	Buta-1, 3-diene and isoprene	3 600 000	49 109 399	7 284 618	146 434 461
2901291000	Acetylene	32 396	638 477	33 972	708 771
2901299000	Other unsaturated acyclic hydrocarbons	48 633	3 866 008	138 940	6 931 936
2902110000	Cyclohexane	12 906	638 373	22 079	1 441 968
2902190000	Other cyclanes	186 706	2 154 068	438 654	5 163 261
2902200000	Benzene	15 787 655	150 090 905	15 671 327	165 679 791
2902300000	Toluene	4 465 405	114 115 842	5 144 828	133 935 761
2902410000	O-xylene	4 180 150	35 965 798	6 321 315	48 844 373
2902420000	M-xylene	0	3	0	370
2902430000	P-xylene	25 076 830	623 773 147	35 075 756	973 718 355
2902440000	Mixed xylene isomers	1 930 518	35 574 736	2 465 540	43 552 466
2902500000	Styrene	591 718	6 655 047	834 133	9 792 588
2902600000	Ethylbenzene	0	14	0	1 229
2902700000	Cumene	0	2 704 290	0	4 421 912
2902901000	Dodecylbenzene	132 090	922 176	297 282	1 815 849
2902902000	Alkylbenzenes	2 332	169 768	9 704	302 439
2902909000	Other cyclic hydrocarbons.	550 397	7 756 610	954 875	14 120 614
2903111000	Methyl chloride used in the manufactureof herbicides	92 419	1 182 551	92 547	1 437 930
2903119000	Other methyl chloride	0	2 770	0	31 054
2903120000	Dichloromethane (methylene chloride)	457 219	11 557 435	413 255	13 013 373
2903130000	Chloroform (trichloromethane)	4 555	80 424	51 849	599 588
2903150000	1,2-dichloroethane (ethylene dichloride)	311	5 246 054	2 955	3 399 251
2903190090	Other halogenated derivatives ofhydrocarbons	141 458	983 778	164 466	1 289 894
2903211000	Vinyl chloride monomer (vcn)	11 426 014	134 878 534	10 195 977	127 785 760
2903219000	Other vinyl chloride (chloroethylene)	1 348	493 990	12 376	1 405 217
2903220000	Trichloroethylene	186 742	2 279 134	324 597	4 599 268
2903230000	Tetrachloroethylene (perchloroethylene)	301 176	1 243 730	613 990	2 455 420
2903290000	Other unsaturated chlorinated derivatives of acyclic hydrocarbons	28 812	681 241	178 422	3 592 256
2903310000	Ethylene dibromide (iso)(1,2-dibromoethane)	49 520	377 096	58 597	834 634
2903390000	Oth fluorinated, brominated/iodinated	100 750	1 372 603	639 237	8 422 135

**I.3. IMPOR MENURUT KOMODITI / IMPORT BY HS COMMODITY**  
**\*\*\* DESEMBER/DESEMBER 2011 \*\*\***

H S	Uraian Komoditi Commodity Description	Berat Bersih / Net Weight (Kg)		Nilai / Value C.I.F (US\$)	
		Bulan ini Current Month	Kumulatif Cum.Jan. to date	Bulan ini Current Month	Kumulatif Cum.Jan. to date
2903410000	Trichlorofluoromethane	0	38 693	0	218 461
2903430000	Trichlorotrifluoroethanes	0	14	0	89
2903440000	Dichlorotetrafluoroethanes and chloropenta fluoroethane	0	26 900	0	184 450
2903450000	Other derivatives perhalogenated onlywith fluorine and chlorine	0	15	0	2 261
2903470000	Other perhalogenated derivatives	3 638	54 861	4 565	236 935
2903490000	Derivatives of methane, ethane/propane,halogenated with flourin	514 739	5 511 882	1 414 261	18 873 688
2903510000	1, 2, 3, 4, 5, 6-hexachlorocyclohexane	50	15 900	4 700	223 200
2903590000	Other halogenated derivatives of cyclanic cyclenic/cycloterpenic h	10 162	36 213	12 756	133 982
2903610000	Chlorobenzene, o-dichlorobenzene andp-dichlorobenzene	683 145	5 316 655	1 261 232	9 927 358
2903690000	Other halogenated derivatives ofaromatic	56 551	895 312	177 837	2 408 286
2904100000	Derivatives containing only sulphogroups their salts and ethyl este	207 280	3 111 027	440 783	5 321 039
2904200000	Derivatives containing only nitro oronly nitroso groups	51 001	315 226	166 426	879 580
2904900000	Other derivatives of hydrocarbons,whether or not halogenated	2 397	431 660	19 448	1 015 142
2905110000	Methanol (methyl alcohol)	14 379 492	275 947 247	5 903 461	106 457 193
2905120000	Propan-1-ol(propyl alcohol) & propan-2-ol (isopropyl alcohol)	2 052 332	24 753 153	2 700 375	37 212 642
2905130000	Butan-1-ol (n-butyl alcohol)	1 164 116	39 088 456	1 650 877	64 910 758
2905140000	Other butanols	570 617	6 708 162	761 980	10 876 519
2905160000	Octanol (octyl alcohol) and isomersthereof	1 988 317	29 817 932	3 257 424	56 874 506
2905170000	Dodecan-1-ol (lauryl alcohol), hexadecan-1-ol, and octadecan-1-ol	56 416	748 855	187 199	2 269 366
2905190000	Other sulphonated, nitrated/nitrosated	859 630	8 428 316	1 313 505	15 187 349
2905220000	Acyclic terpene alcohols	98 950	1 843 731	1 067 046	18 666 978
2905290000	Other unsaturated monohydric alcohols	30 580	302 336	438 454	3 785 704
2905310000	Ethylene glycol (ethanediol)	34 207 943	386 041 895	43 747 719	492 749 822
2905320000	Propylene glycol (propane-1, 2- diol)	2 231 371	30 770 939	4 089 628	57 035 053
2905390000	Other diols	350 136	3 218 480	1 282 437	11 172 225
2905410000	2-ethyl-2-(hydroxymethyl) propane-1,3-(trimethylolpropane)	51 832	805 857	140 903	2 165 467
2905420000	Pentaerythritol	480 227	5 627 796	780 492	8 871 077
2905430000	Mannitol	6 914	349 694	14 273	1 407 887
2905440000	D-glucitol (sorbitol)	339 502	3 277 815	222 623	2 313 994
2905450000	Glycerol	92 746	1 962 520	87 625	2 277 851
2905490000	Other polyhydric alcohols	87 298	979 880	273 037	2 963 296
2905590000	Other halogenated, sulphonated, nitratedderivatives of acyclic alco	20 005	214 708	17 100	1 002 359
2906110000	Menthol	59 207	511 437	1 683 775	12 867 095
2906120000	Cyclohexanol, methylcyclohexanols anddimethylcyclohexanols	7	5 963	135	54 314
2906130000	Sterols and inositols	6 364	196 117	83 206	2 366 844
2906190000	Other cyclanic, cyclenic/cycloterpenic	13 885	499 634	378 931	7 825 707
2906210000	Benzyl alcohol	11 590	354 101	39 213	966 543
2906290000	Other aromatic alcohol	23 500	508 436	120 990	2 996 986
2907110000	Phenol (hydroxybenzene) and its salts	2 296 764	19 290 701	3 012 941	33 317 712
2907120000	Cresols and their salts	33 295	896 396	84 172	2 325 936
2907130000	Octylphenol, nonylphenol and theirisomers, salts thereof	277 878	4 916 849	666 265	12 309 370
2907150000	Naphthols and their salts	39 537	175 060	131 074	740 965
2907190000	Other monophenols	6 915	3 086 279	70 989	6 523 262
2907210000	Resorcinol and its salts	39 587	387 617	276 775	2 145 210
2907220000	Hydroquinone (quinol) and its salts	47 416	513 972	568 826	5 455 649
2907230000	4,4-isopropylidenediphenol (bisphenola, diphenylolpropane) and i	15 000	585 041	23 550	1 299 682
2907290000	Other polyphenols: phenol-alcohols	18 819	262 022	185 163	1 727 337
2908110000	Pentachlorophenol (iso)	12 000	168 029	107 760	1 231 600
2908190000	Oth derivatives containing only halogensubtituents and their salts	190	13 284	2 861	76 063
2908910000	Dinoseb (iso) and its salts	0	139 213	0	561 478
2908990000	Oth derivatives containing only sulphogroups their salts and esters	10 185	80 526	150 502	599 309
2909110000	Diethyl ether	6 498	39 609	133 759	706 187
2909191000	Methyl tertiary butyl ether	6 215	62 307	16 507	192 171
2909199000	Other acyclic ethers and their halogenated	12 130	58 336	133 403	449 660
2909200000	Cyclanic, cyclenic or cycloterpenicethers & their halogenated deriv	2 127	128 457	28 891	3 360 923
2909300000	Aromatic ethers & their halogenated,sulphonated, or nitrosated d	12 952	671 358	242 264	5 955 615
2909410000	2,2-oxydiethanol (diethylene glycol,digol)	155 091	6 166 244	151 171	6 795 848
2909430000	Monobutyl ethers of ethylene glycol orof diethylene glycol	2 045 666	15 842 209	3 498 977	29 834 782
2909440000	Other monoalkylethers of ethyleneglycol or of diethylene glycol	80 291	5 863 937	188 650	13 411 867
2909490000	Other ether-alcohols, their halogenatedsulphonated, nitrated deri	413 616	6 570 010	1 208 113	20 452 296
2909500000	Ether-phenols, ether-alcohol-phenols &their halogenated, nitratec	12 914	173 651	196 445	2 225 399
2909600000	Alcohol peroxides, ether peroxides, ketone peroxides & their haloq	130 659	1 355 594	371 103	3 192 528
2910100000	Oxirane (ethylene oxide)	0	40 621	0	227 455
2910200000	Methyloxirane (propylene oxide)	2 411 869	24 927 666	4 486 076	44 926 799
2910300000	1chloro2, 3epoxypropane(epichlorohydrin)	36 529	534 255	101 796	1 598 144
2910900000	Other epoxides, epoxyalcohols, epoxyphenols & their halogenated	1 017	32 682	9 664	341 959
2911000000	Acetals & hemiacetals, whether or notwith other oxygen function	502	150 919	14 099	674 711
2912111000	Formalin	273	229 231	6 561	123 985
2912119000	Other methanal (formaldehyde)	0	5	0	147
2912120000	Ethanal (acetaldehyde)	448	81 711	10 064	307 532
2912190000	Other acyclic aldehydes without otheroxygen function	80 239	1 204 339	311 493	6 118 569

**I.3. IMPOR MENURUT KOMODITI / IMPORT BY HS COMMODITY**  
**\*\*\* DESEMBER/DESEMBER 2011 \*\*\***

HS	Uraian Komoditi Commodity Description	Berat Bersih / Net Weight (Kg)		Nilai / Value C.I.F (US\$)	
		Bulan ini Current Month	Kumulatif Cum.Jan. to date	Bulan ini Current Month	Kumulatif Cum.Jan. to date
2912210000	Benzaldehyde	24 605	53 923	32 544	143 548
2912290000	Other cyclic aldehydes without otheroxygen function	81 375	1 328 058	610 863	9 885 209
2912300000	Aldehyde-alcohols	2 156	72 987	34 729	838 215
2912410000	Vanillin (4-hydroxy-3-methoxybenzaldehyde)	25 986	331 028	262 975	3 872 971
2912420000	Ethylvanillin (3-ethoxy-4-hydroxybenzaldehyde)	13 852	245 767	186 874	4 625 621
2912490000	Other aldehyde-ethers,aldehyde-phenols& aldehydes with other o	2 994	55 085	40 412	508 772
2912500000	Cyclic polymers of aldehydes	977	15 949	11 701	125 937
2912600000	Paraformaldehyde	562 654	7 783 693	447 140	6 656 003
2913000000	Halogenated,sulphonated,nitrated or nitrosated derivat.of produc	0	5 275	0	32 016
2914110000	Acetone	935 876	20 043 412	939 392	22 055 317
2914120000	Butanone (methyl ethyl ketone)	368 134	27 407 933	564 315	58 065 161
2914130000	4-methylpentan-2-one (methyl isobuthylketone)	2 554	4 231 372	64 261	9 107 643
2914190000	Other acyclic ketones without otheroxygen function	21 530	251 775	195 950	3 220 772
2914210000	Camphor	58 157	435 786	273 118	2 304 550
2914220000	Cyclohexanone and methylcyclohexanones	334 651	3 364 503	659 225	7 726 588
2914230000	Ionones and methylionones	19 596	241 977	300 500	3 431 439
2914290000	Other cyclanic, cyclenic or cyclooterpepenic ketones without oth. o:	50 830	1 583 656	1 078 682	18 796 350
2914390000	Other aromatic ketones without otheroxygen function	4 039	127 021	74 062	1 630 407
2914400000	Ketone-alcohols and ketone-aldehydes	54 593	1 272 446	495 422	4 060 286
2914500000	Ketone-phenols & ketones without otheroxygen function	21 704	172 393	305 007	3 003 715
2914610000	Anthraquinone	34	10 064	840	83 084
2914690000	Other quinones	3 769	47 727	42 564	944 947
2914700000	Halogenated, sulphonated, nitrated ornitrosated derivatives	4 737	77 437	44 007	927 552
2915110000	Formic acid	75 266	3 454 923	74 060	3 197 726
2915120000	Salts of formic acid	64 541	1 463 581	36 535	888 732
2915130000	Esters of formic acid	2 076	224 700	25 324	922 231
2915210000	Acetic acid	7 412 225	101 787 239	4 084 187	59 027 464
2915240000	Acetic anhydride	35 064	202 561	73 102	357 890
2915290000	Other acetic acid and its salts	104 282	2 133 507	384 980	7 983 176
2915310000	Ethyl acetate	3 478 347	17 171 801	3 723 998	18 740 015
2915320000	Vinyl acetate	2 986 835	40 518 389	3 053 041	42 621 481
2915330000	N-butyl acetate	539 868	4 640 849	750 481	7 166 672
2915360000	Dinoseb (iso) acetate	0	1 146	0	9 721
2915390000	Other esters of acetic acid	1 136 952	12 911 189	2 603 728	33 028 295
2915400000	Mono-, di- or trichloroacetic acids,their salts and esters	136 558	2 430 662	155 195	2 775 335
2915500000	Propionic acids, its salts and esters	273 134	2 072 322	680 409	6 121 707
2915600000	Butanoic acids, pentanoic acids, theirsalts and esters	176 933	3 526 072	417 066	8 939 446
2915701000	Palmitic acid, its salts and esters	145 180	2 591 547	340 843	6 285 072
2915702000	Stearic acid	234 008	2 926 275	418 458	5 379 083
2915703000	Salts and esters of stearic acid	403 898	4 450 464	836 075	9 121 264
2915901000	Acetyl chloride	10 746	192 760	73 604	968 536
2915902000	Lauric acid, myristic acid, their saltsand esters	901 063	6 935 587	1 762 461	17 545 392
2915909000	Other saturated acyclic monocarboxylicacids & their anhydrides &	240 277	3 666 765	926 618	13 586 578
2916110000	Acrylic acid and its salts	285 617	5 562 751	686 663	15 726 535
2916120000	Esters of acrylic acid	1 855 232	25 800 066	4 990 155	74 784 280
2916130000	Methacrylic acid and its salts	37 807	1 294 703	118 280	4 266 212
2916141000	Methyl methacrylate	2 852 988	42 580 949	6 278 308	101 670 445
2916149000	Other esters of methacrylic acid	152 590	2 230 644	566 346	8 298 106
2916150000	Oleic,linoleic or linolenic acids,theirsalts and esters	120 714	1 256 971	217 246	2 568 646
2916190000	Oth unsaturated acyclic monocarboxylicacids, their anhydrides & f	161 912	1 456 640	828 798	7 454 702
2916200000	Cyclanic, cyclenic or cyclooterpepenicmonocarboxylic acids, their anhy	92 395	984 263	2 556 461	29 585 823
2916310000	Benzoic acid, its salts and esters	371 681	7 269 019	762 664	12 955 160
2916320000	Benzoyl peroxide and benzoyl chloride	24 632	637 918	54 405	943 396
2916340000	Phenylacetic acid and its salt	0	2 313	0	15 105
2916350000	Esters of phenylacetic acid	244	7 164	3 243	419 399
2916360000	Binapacryl (iso)	0	1	0	37
2916391000	2,4-dichlorophenyl acetic acid & ittssalts and esters	328 761	1 663 660	1 260 007	6 086 715
2916399000	Other aromatic monocarboxylic acids,their anhydrides, halides & f	29 601	674 056	339 253	5 494 533
2917110000	Oxalic acid, its salts and esters	25 162	1 312 355	38 812	1 480 274
2917121000	Diocetyl adipate (doa)	215 475	3 008 897	403 189	7 781 114
2917129000	Other adipic acid, its salts & esters	34 661	772 540	74 093	2 537 335
2917130000	Azelaic acid, sebacid acid, their saltsand esters	2 361	244 829	19 143	1 346 121
2917140000	Maleic anhydride	170 717	1 320 033	271 082	2 206 723
2917190000	Other acyclic polycarboxylic acids,their anhydrides, halides & pero	57 268	1 875 753	187 602	5 173 696
2917200000	Cyclanic, cyclenic or cyclooterpepenicpolycarboxylic acids, their anhy	120 364	940 158	300 939	2 353 232
2917320000	Diocetyl orthophthalates	392 362	4 945 923	621 074	8 003 286
2917330000	Dinonyl or didecyl orthophthalates	50 108	953 009	111 104	2 251 358
2917340000	Other esters of orthophthalic acid	50 794	2 493 954	152 597	5 998 023
2917350000	Phthalic anhydride	2 228 000	29 577 197	3 150 291	38 634 974
2917360000	Terephthalic acid and its salts	8 849 157	40 101 939	9 874 192	49 882 178
2917370000	Dimethyl terephthalate	25 000	243 000	39 125	373 400

**I.3. IMPOR MENURUT KOMODITI / IMPORT BY HS COMMODITY**  
**\*\*\* DESEMBER/DESEMBER 2011 \*\*\***

H S	Uraian Komoditi Commodity Description	Berat Bersih / Net Weight (Kg)		Nilai / Value C.I.F (US\$)	
		Bulan ini Current Month	Kumulatif Cum.Jan. to date	Bulan ini Current Month	Kumulatif Cum.Jan. to date
2917391000	Triethyltrimellitate (totm)	0	341 158	0	849 239
2917392000	Other phthalic plasticizers & esters of phthalic anhydride	48 298	916 521	103 495	1 764 702
2917399000	Other aromatic polycarboxylic acids, their anhydrides, halides & pe	500 306	6 310 357	905 632	12 631 504
2918110000	Lactic acid, its salts and esters	110 726	2 452 642	232 344	5 461 123
2918120000	Tartaric acid	3 882	317 926	33 613	914 163
2918130000	Salts and esters of tartaric acid	56 692	640 619	161 496	1 788 666
2918140000	Citric acid	1 422 864	29 274 603	1 844 477	35 747 234
2918151000	Calcium citrate	122 112	1 273 463	117 435	1 474 736
2918159000	Other salts and esters of citric acid	384 632	6 686 704	695 568	10 143 809
2918160000	Gluconic acid, its salts and esters	200 291	4 105 210	191 951	4 404 935
2918180000	Chlorobenzilate (iso)	0	868	0	14 926
2918190000	Oth carboxylic acids with alcohol function but without other oxyge	107 555	1 622 942	294 500	4 020 673
2918210000	Salicylic acid and its salts	21 509	384 920	65 572	1 310 365
2918220000	O-acetylsalicylic acid, its salts and esters	19 100	343 254	75 017	1 190 187
2918230000	Other esters of salicylic acid & their salts	108 751	1 710 405	339 526	5 576 243
2918291000	Alkyl sulphonic ester of phenol	360	854	12 801	24 530
2918299000	Other carboxylic acids with phenol function but without other oxyg	57 011	767 546	418 165	5 108 980
2918300000	Carboxylic acids with aldehyde/ketone function but without other c	63 215	516 695	484 918	7 663 078
2918910000	2,4,5-t(iso) (2,4,5-trichlorophenoxy)acetic	21 440	148 241	80 120	468 232
2918990000	Oth carboxylic acids with additional oxygen function, their anhydrid	25 593	929 629	195 790	5 576 380
2919100000	Tris(2,3-dibromopropyl) phosphate	166	114 376	2 049	562 795
2919900000	Oth phosphoric esters, their salts, inclactophosphates, their haloge	12 000	386 751	49 200	1 420 820
2920110000	Parathion (iso) & parathion-methyl (iso)	3 231	62 716	18 239	336 406
2920190000	Oth thiophosphoric esters, (phosphorothioates) & their salts	8 618	78 556	57 694	324 344
2920901000	Dimethyl sulphate (dms)	32 659	463 814	89 448	751 811
2920909000	Other esters of other inorganic acids of non metals and their salts	1 057	419 511	47 365	1 238 290
2921110000	Methylamine, di- or trimethylamine and their salts	183 360	2 045 143	354 750	3 981 680
2921190000	Other acyclic monoamines & their derivatives; salts thereof	1 152 093	11 956 392	2 453 666	25 865 586
2921210000	Ethylenediamine and its salts	172 122	2 604 756	440 069	9 957 325
2921220000	Hexamethylenediamine and its salts	49 274	222 935	141 079	1 107 820
2921290000	Other acyclic polyamines & their derivatives; salts thereof	255 229	3 921 162	826 219	13 092 272
2921300000	Cyclanic, cyclenic or cycloterpenic mono- or polyamines, & their der	604 384	8 186 838	1 213 524	18 301 885
2921410000	Aniline and its salts	110 400	1 617 455	323 590	4 272 955
2921420000	Aniline derivatives and their salts	272 595	1 472 622	807 805	4 847 826
2921430000	Toluidines & their derivatives; salts thereof	5 012	99 086	18 652	521 534
2921440000	Diphenylamine & its derivatives; salts thereof	1 854	36 166	19 149	293 800
2921450000	1-naphthylamine (alpha-naphthylamine), 2-naphthylamine (beta-n.	53 525	762 873	202 798	3 213 288
2921460000	Amfetamine (inn), benzfetamine (inn), dexametamine (inn), etilamf	0	10	0	95
2921490000	Oth aromatic monoamines & their derivatives; salts thereof	321	66 989	3 452	399 082
2921510000	O-, m-, p-phenylenediam, diaminotoluenes & their derivatives; salts	325 990	3 222 583	1 081 025	11 485 033
2921590000	Oth aromatic polyamines & their derivatives; salts thereof	312 389	3 411 861	2 215 606	19 345 846
2922110000	Monoethanolamine and its salts	79 031	1 175 617	142 817	2 026 902
2922120000	Diethanolamine and its salts	172 316	2 883 159	260 691	4 989 069
2922130000	Triethanolamine and its salts	55 681	1 456 697	103 028	2 755 219
2922191000	Ethambutol & its salts, esters & other drv suitable for produc of an	5 005	135 663	210 250	3 339 732
2922192000	D-2-amino-normal-butyl-alcohol	1 027	130 072	14 590	581 600
2922199000	Oth amino-alcohols, phenylpropanolamin hcl, tramadol, ketamin h	7 190	626 270	427 639	9 627 859
2922210000	Amino hydroxynaphthalene sulphonic acids and their salts	214 687	2 432 835	770 501	8 930 162
2922290000	Other amino-naphthols & other aminophenols	31 384	805 291	259 966	5 684 101
2922310000	Amfepromone (inn), methadone (inn) & normethadone (inn); salts	20	160	8 500	68 000
2922390000	Other amino-aldehydes, amino-ketones & aminno-quinones	1 935	141 005	61 078	1 673 641
2922410000	Lysine and its esters; salts thereof	348 611	4 330 384	867 864	11 266 961
2922421000	Glutamic acid	604 006	949 566	875 852	1 710 326
2922422000	Monosodium glutamate	1 876 501	18 566 161	2 298 680	23 473 926
2922429000	Salts of glutamic acid	3 897	50 740	38 866	328 129
2922430000	Anthranilic acid and its salts	0	6 301	0	32 573
2922491000	Mephenamic acid and its salts	73 308	970 638	684 199	8 612 761
2922499000	Oth amino acids, o.t.t containing more than one kind of oxygen fun	171 098	2 347 307	961 225	16 457 489
2922501000	P-aminosalicylic acid & its salts, ester and other derivatives	85 465	431 695	235 295	1 451 055
2922509000	Oth amino-alcohol-phenols, amino-acid phenols oth amino-comp w	24 634	557 117	264 565	5 974 140
2923100000	Choline and its salts	551 676	10 430 755	739 571	12 768 239
2923201000	Lecithins, whether or not chemically defined	1 262 885	9 041 149	1 346 026	10 022 471
2923209000	Other phosphoaminolipids	276 219	3 082 260	349 034	5 542 675
2923900000	Oth quarternary ammonium salts and and hydroxides	268 084	5 107 396	433 342	10 062 128
2924110000	Meprobamate (inn)	0	19 698	0	70 569
2924120090	Other fluoroacetamide (iso), monocrothopos (iso), phosphamidon	192	100 858	11 510	454 887
2924190000	Oth acyclic amides (including acyclic carbamates), & their thrf, salts	274 643	3 362 811	964 917	9 457 642
2924211000	4-ethoxyphenylurea (dulcin)	0	976	0	11 128
2924212000	Diuron and monouron	0	134 906	0	677 922
2924219000	Other ureines & their derivatives; salts thereof	32 326	211 211	189 385	1 204 926
2924291000	Aspartame	130 838	1 589 016	2 326 446	27 399 798

**I.3. IMPOR MENURUT KOMODITI / IMPORT BY HS COMMODITY**  
**\*\*\* DESEMBER/DESEMBER 2011 \*\*\***

HS	Uraian Komoditi Commodity Description	Berat Bersih / Net Weight (Kg)		Nilai / Value C.I.F (US\$)	
		Bulan ini Current Month	Kumulatif Cum.Jan. to date	Bulan ini Current Month	Kumulatif Cum.Jan. to date
2924292000	Butylphenylmethyl carbamate, methylisopropyl phenyl carbamate	17 196	716 454	78 430	2 779 681
2924299010	Asetaminophen (paracetamol), salicylmid, ethoxybenzamide	264 501	6 246 019	943 091	23 440 997
2924299090	Oth carboxyamide-function compounds	104 989	1 677 968	931 855	13 091 680
2925110000	Saccharin and its salts	1 000	538 508	14 771	3 387 682
2925190000	Other imides & their derivatives, saltsthereof	17 381	135 431	93 591	772 771
2925210000	Chlordimeform (iso)	0	7 694	0	35 512
2925290000	Other imines and their derivatives;and salts thereof	6 539	542 330	106 053	3 328 437
2926100000	Acrylonitrile	514 758	8 086 883	904 931	19 830 960
2926200000	1-cyanoguanidine (dicyandiamide)	2 673	221 720	6 243	434 368
2926900000	Other nitrile-function compounds.	80 874	1 625 831	1 364 527	46 839 068
2927001000	Azodicarbonamide	138 922	2 106 864	310 944	4 996 334
2927009000	Oth diazo-, azo- or azoxy-compounds.	96 894	1 235 091	318 816	4 067 135
2928001000	Linuron	0	11 627	0	88 907
2928009000	Other organic derivatives of hidrazineor of hydroxylamine	16 424	486 971	164 823	3 173 148
2929100000	Isocyanates	4 370 210	54 240 082	7 975 244	107 220 154
2929901000	Sodium cyclamate	78 000	872 500	144 885	1 720 366
2929909000	Other compounds with other nitrogenfunction	21	98 204	204 000	927 967
2930200000	Thiocarbamates and dithiocarbamates	96 035	3 135 583	327 780	19 447 218
2930300000	Thiuram mono, di or tetrasulphides	22 671	252 788	68 291	776 000
2930400000	Methionine	1 989 301	22 901 117	9 036 206	100 895 063
2930500000	Captafol (iso) & methamidophos (iso)	0	6 820	0	58 120
2930900000	Other organo-sulphur compounds	861 509	12 965 834	3 250 798	50 390 821
2931001000	Tetraethyl lead	220 000	1 996 801	1 794 948	16 832 055
2931002000	N-(phosphonomethyl)glycine and saltsthereof	2 317 992	20 672 375	8 592 589	67 279 697
2931003000	Ethephone	17 284	305 019	106 798	1 375 783
2931004000	Organo-arsenic compounds	33 584	86 909	49 893	322 496
2931009000	Other organo-inorganic compounds	161 465	4 071 764	478 787	13 978 414
2932110000	Tetrahydrofuran	1 644	347 353	16 006	1 467 154
2932120000	2-furaldehyde (furfuraldehyde)	21 235	650 427	54 250	1 819 945
2932130000	Furfuryl alcohol and tetrahydrofurfuryl alcohol	121 947	1 321 422	302 040	3 462 602
2932190000	Oth compounds containing an unfusedfuran ring in the structure	8 890	108 228	550 998	5 669 234
2932210000	Coumarin, methylcoumarins &ethylcoumarins	10 950	167 543	101 900	1 629 255
2932290000	Other lactones	56 571	1 374 557	379 808	9 918 776
2932920000	1-(1,3-benzodioxol-5-yl) propan-2-one	0	47	0	2 314
2932930000	Piperonal	5 000	51 200	150 750	1 334 603
2932950000	Tetrahydrocannabinols (all isomers)	0	60	0	1 800
2932991000	Carbofuran	113 075	1 622 118	1 761 618	23 696 071
2932999000	Other heterocyclic compound withoxygen hetero-atom(s) only.	171 820	2 054 142	1 379 448	20 418 499
2933111000	Dipyrone (antalgin)	47 337	528 742	460 788	5 287 706
2933119000	Other phenazone (antipyrin) and itsderivatives	7 000	356 348	112 600	4 867 000
2933190000	Oth compounds containing an unfusedpyrazole ring in the structur	30 285	374 330	325 983	20 445 617
2933210000	Hydantoin and its derivatives	32 921	702 083	86 501	1 572 541
2933291000	Cimetidine	1 140	31 741	51 275	786 347
2933299000	Oth compounds containing an unfusedimidazole ring in the struct	24 402	482 617	680 949	8 025 545
2933310000	Pyridine and its salts	68 958	1 492 462	294 535	7 850 339
2933320000	Piperidine and its salts	0	2	0	148
2933330000	Alfentanil (inn), anileridine (inn),bezitramide (inn), bromazepam (i	3	8	2 113	5 436
2933391000	Chlorpheniramine and isoniazid	9 685	108 102	147 344	2 140 088
2933392000	Isonicotinic acid hydrazide,& its saltsesters,derived of pharmaceut	16	1 774	5 858	436 554
2933393000	Paraquat salts	1 025 435	16 790 495	2 932 674	50 974 027
2933399000	Oth compounds containing an unfusedpyridine ring in the structur	374 340	3 955 136	4 006 807	38 986 820
2933410000	Levorphanol (inn) and its salts	0	25	0	1 250
2933490000	Oth compounds containing in the struc.a quinoline or isoquinoline	16 214	348 869	198 314	6 002 621
2933520000	Malonylurea (barbituric acid) and itsalts	0	77	0	15 419
2933530000	Allobarbital(inn),amobarbital(inn), barbital(inn),butalbital(inn),but	0	1 185	0	49 028
2933540000	Other derivatives of malonylurea(barbituric acid), salts thereof	38	202	3 761	17 015
2933591000	Diazinon	0	46 348	0	352 631
2933599000	Oth compounds contain a pyrimidinering or piperazine ring in the :	57 447	935 290	2 126 009	19 614 898
2933610000	Melamine	796 555	12 141 080	1 131 543	19 326 122
2933690000	Oth compounds containing an unfusedtriazine ring in the structure	738 473	8 223 081	1 416 562	15 252 306
2933710000	6-hexanelactam (epsilon-caprolactam)	1 528 040	39 887 943	5 053 253	131 325 156
2933720000	Clobazam (inn) and methyprylon (inn)	10	118	14 000	705 244
2933790000	Other lactams	27 807	299 314	228 973	2 968 276
2933910000	Alprazolam(inn), camazepam(inn),chlordiazepoxide(inn), clonazep:	37	12 368	185 747	1 189 661
2933991000	Mebendazole and parbendazole	1 818	75 267	27 742	1 881 180
2933999000	Other heterocyclic compounds with nitrogen hetero-atom(s) only.	163 987	1 772 192	2 058 798	18 400 746
2934100000	Compounds containing an unfusedthiazole ring in the	3 488	167 388	59 315	2 120 682
2934200000	Comp containing in the structure a benzothiazole rind-system, not	152 510	1 772 705	581 977	6 692 459
2934300000	Comp containing in the structure a phenothiazine ring-system,not	4 035	164 496	78 776	1 797 810
2934910000	Aminorex(inn), brotizolam(inn), clotiazepam(inn),cloxazolam(inn),r	5 000	21 981	19 000	294 145
2934991000	Nucleic acid and its salts	14 965	95 922	105 695	3 217 460

**I.3. IMPOR MENURUT KOMODITI / IMPORT BY HS COMMODITY**  
**\*\*\* DESEMBER/DESEMBER 2011 \*\*\***

H S	Uraian Komoditi Commodity Description	Berat Bersih / Net Weight (Kg)		Nilai / Value C.I.F (US\$)	
		Bulan ini Current Month	Kumulatif Cum.Jan. to date	Bulan ini Current Month	Kumulatif Cum.Jan. to date
2934992000	Sultones, sultams, diltiazem	49	54 476	95 748	5 436 506
2934993000	6-amino penicillanic acid	32 267	242 736	331 040	1 931 563
2934999000	Other nucleic acids and their salts, whether or not chemically defin	175 061	1 608 358	3 089 079	46 068 636
2935000000	Sulphonamides.	82 157	1 265 400	1 915 729	23 967 591
2936210000	Vitamins a & their derivatives	11 363	340 694	290 136	10 263 232
2936220000	Vitamins b1 & its derivatives	11 833	286 711	411 058	6 915 919
2936230000	Vitamin b2 & its derivatives	18 382	144 510	591 773	4 796 967
2936240000	D- or dl-pantothenic acid (vit b3 or vit b5 & its derivatives)	32 636	473 710	363 772	5 327 442
2936250000	Vitamin b6 & its derivatives	27 990	304 319	820 712	6 180 526
2936260000	Vitamin b12 & its derivatives	1 623	42 236	93 775	4 457 671
2936270000	Vitamin c & its derivatives	331 192	3 012 617	1 753 734	23 177 954
2936280000	Vitamin e & its derivatives	60 651	867 032	1 440 281	19 704 688
2936290000	Oth vitamins & their derivatives	233 944	1 904 042	1 106 977	16 555 607
2936900000	Oth vitamin, incl natural concentrates	104 738	2 964 485	841 636	20 942 455
2937190000	Oth polypeptide hormones, protein hormones	1	305	640	128 758
2937210000	Cortisone, hydrocortisone, prednisone & prednisolone (dehydrohyc	199	7 213	103 580	4 374 856
2937220000	Halogenated derivatives of corticosteroidal hormones	672	6 247	607 091	12 523 056
2937230000	Oestrogens & progestogens	33	7 498	264 520	10 649 956
2937290000	Oth steroidal hormones	240	8 081	491 506	5 817 632
2937310000	Epinephrine	0	6	0	59 170
2937390000	Oth catecholamine hormones	0	3	0	26 156
2937400000	Amino-acid derivatives	9 274	104 411	274 953	1 730 515
2937500000	Prostaglandins, thromboxanes & leukotrienes & their derivatives	2	45	4 100	103 988
2937900000	Oth hormones	0	75	0	121 763
2938100000	Rutoside (rutin) & its derivatives	0	1 164	0	73 658
2938900000	Oth glycoside, natural or reproduc and their salts, ethers, esters & i	4 689	34 682	112 911	1 049 614
2939110000	Concent of poppy straw, buprenorphine codeine, ethylmorphin, etorj	300	2 384	157 500	1 124 056
2939190000	Oth alkaloids of opium	1	230 173	150	1 426 063
2939200000	Alkaloids of chinchona and their derivatives, salts thereof	1	2 105	13	249 556
2939300000	Caffeine & its salts	37 124	477 785	328 915	3 839 260
2939410000	Ephedrine & its salts	427	9 322	25 975	531 927
2939420000	Pseudoephedrine (inn) & its salts	273	40 147	16 638	2 314 165
2939490010	Phenylpropanolamine hcl (ppa)	5 000	32 540	222 500	1 389 406
2939490090	Other ephedrines and their salts	0	100 000	0	26 895
2939510000	Fenetyline (inn) & its salts	0	560	0	31 506
2939590000	Oth theophylline & aminophylline	10 313	82 664	150 132	3 181 126
2939610000	Ergometrine (inn) & its salts	0	2	0	15 680
2939620000	Ergotamine (inn) & its salts	0	12	0	68 193
2939630000	Lysergic acid & its salts	2	2	148	148
2939690000	Oth alkaloids of rye ergot	191	330	31 540	565 427
2939919000	Oth cocaine, levometamfetamine	100	200	24 000	48 000
2939991000	Nicotine sulphate	9	29	716	11 837
2939999000	Oth vegetable alkaloids, natural or reproduc by synthesis & their sa	209	74 167	600 118	3 420 059
2940000000	Sugars, chemically pure, oth than sucrose, lactose, maltose	143 631	1 121 727	517 401	5 877 891
2941101100	Amoxicillins & its salts non-sterile	5 095	140 625	292 694	4 877 351
2941101900	Oth amoxicillins	68 194	618 519	1 777 000	17 629 784
2941102000	Ampicillin & its salts	3 325	127 375	976 501	12 592 949
2941109000	Other penicillins, their derivatvs with penicillanic acid structure; sal	4 847	89 826	329 378	10 258 207
2941200000	Streptomycins & their derivated, salt thereof	508	65 230	15 032	514 641
2941300000	Tetracyclines & their derivated, salt thereof	15 361	279 582	346 378	5 275 530
2941400000	Chloramphenicol & its derivated, salt thereof	14 878	170 218	671 118	5 647 262
2941500000	Erythromycin & its derivated, salt thereof	4 550	65 844	549 787	7 242 053
2941900000	Oth antibiotics (rifampicin, cephalosporin, their deriv. salts thrf, qui	129 641	1 394 541	4 003 756	57 428 203
2942000000	Oth organic compounds.	387 596	3 122 072	1 944 764	18 701 995
3001200000	Extracts of glands or oth organs or of their secretions	5 724	122 275	43 109	1 101 660
3001900000	Oth human or animal substanc. prepar. for therapeutic/prophylact	2	190 075	211	1 165 563
3002101000	Plasma protein solution	1 625	13 237	458 913	3 193 401
3002102000	Antisera & modified immunological prods with or not obtain	503	7 390	112 071	6 105 068
3002109000	Oth antisera & blood fractions & modif immunological prods	12 623	101 987	4 783 381	28 085 922
3002202000	Pertusis, measles, meningitis a/c & poliovaccine	970	17 080	338 535	10 052 394
3002209010	Hepatitis vaccine	795	16 074	226 182	4 328 636
3002209090	Oth vaccine for human medicine	4 341	62 792	2 041 076	28 399 007
3002300000	Vaccines for veterinary medicine	62 320	702 629	2 313 980	31 853 736
3002900000	Oth human blood; animal blood prep for therapeutic	21 423	243 545	1 354 830	11 697 206
3003101000	Medicaments cont amoxicillin (inn) not put up in measur doses-for i	0	45 240	0	1 034 780
3003109000	Oth medicam cont penicillins or drv not put up in measur. doses - fc	12	2 977	3 573	381 520
3003200000	Medicaments cont oth antibiotics	88	3 447	129 863	1 706 932
3003390000	Oth medicaments cont hormones or oth prod. - for retail sale	11 363	107 866	48 485	756 674
3003400090	Oth medicaments cont alkaloids or derivated thrf but not cont horr	95	18 143	68 904	1 590 390
3003900000	Oth medicaments cont >=2 constituent	30 322	556 790	239 822	11 836 692
3004101600	Containing ampicillin, amoxycillin or salts thereof, of a kind taken or	908	4 785	6 447	161 555

**I.3. IMPOR MENURUT KOMODITI / IMPORT BY HS COMMODITY**  
**\*\*\* DESEMBER/DESEMBER 2011 \*\*\***

HS	Uraian Komoditi Commodity Description	Berat Bersih / Net Weight (Kg)		Nilai / Value C.I.F (US\$)	
		Bulan ini Current Month	Kumulatif Cum.Jan. to date	Bulan ini Current Month	Kumulatif Cum.Jan. to date
3004101900	Oth medicam cont penicillins or drv putup in measured doses-for r	3 320	147 947	20 043	1 845 947
3004102100	Medicam cont streptomycs-ointmentput up in measur doses-for r	0	21	0	676
3004102900	Medicam cont oth streptomycins ortherderivat other than ointme	957	17 633	38 953	1 652 770
3004203100	Medicam cont erythromycin or drvthereof for taking orally	30	20 456	16 138	497 453
3004203200	Medicam cont erythromycin or drvthereof ointment	0	3	0	98
3004203900	Medicaments cont erythromycin or drvother for taking oralling or	77	639	464	54 282
3004207100	Medicam cont tetracyclins or drvthereof for taking orally	114	209	3 775	8 979
3004207900	Medicam cont chloramphenicols or drvother for taking oralling or	10 697	92 918	244 685	1 519 238
3004209100	Medicam cont linc, sulf,iso,pyr or drvthereof for taking orally	691	23 436	111 992	2 915 654
3004209900	Medicam cont gentamycins or drvthereof for injection	25 267	286 961	933 673	11 912 798
3004310000	Medicam cont insulin-but not contantibiotics	3 552	44 365	1 626 446	19 770 169
3004324000	Containing hydrocortisone sodiumsuccinate or flucinolone acetor	200	797	1 063	4 117
3004329000	Medic cont oth corticosteroid hormone	2 290	18 843	262 878	2 391 001
3004390000	Oth medicam cont hormon, adrenalin, othprod of hd 29.37, not cc	2 529	774 049	1 277 272	11 731 791
3004401000	Medicam cont morphine/its derivativesfor injection	0	2 462	0	233 578
3004403000	Medicam cont quinine sulphate orbisulphate, for taking orally	0	6 223	0	21 295
3004404000	Medicamt cont quinine or its salts & antimalaria substances	558	7 452	58 995	502 168
3004405000	Medicam cont papaverine or berberine	1 000	2 002	106 000	212 000
3004409010	Medicaments cont morphine or its drv, for taking orally	176	1 440	45 542	700 296
3004409090	Medicaments cont morphine or its drv,not for taking orally	30 807	200 427	262 301	3 370 757
3004501000	Oth medicam cont syrups & drops ofvitamins of a kind suitable for	1 339	70 164	8 082	589 045
3004508100	Medicam cont b complex vitamins	6 247	11 367	37 715	73 154
3004508900	Medicam cont oth b complex vitamin	3 783	38 531	133 580	2 152 306
3004509000	Oth medicaments cont vitamins oroth prods of heading 29.36	20 828	298 523	445 586	9 165 660
3004901000	Specialised medicines for cancer,aids or oth intractable diseases	5 643	128 861	1 994 574	33 552 583
3004902000	Oth medicam put up in measuredosesclosed sterile water for	581	12 471	66 602	1 004 636
3004903000	Antiseptics	30 597	311 451	137 226	1 780 425
3004904900	Oth anaesthetics cont ketaminlidocain	0	28 211	0	2 155 995
3004905100	Analgesics,antipyretics & oth medicamcont acetyl salicylic acid	0	3 936	0	203 829
3004905900	Oth analgesics, antipyretics & medcont chlorp maleat,diclof, trama	3 202	48 671	208 269	3 095 323
3004906000	Antimalarials cont artemisinin,primaqartesunate or chloroquine (ir	0	578	0	103 813
3004907000	Anthelmintic cont piperazine,dichloro-phen or mebenda zole (inn,	0	3 446	0	12 500
3004908000	Transdermal therapeutic systems (tts)patches for cancer or heart c	1	6 961	22	558 650
3004909100	Oth medicam put up in measur doses-cont sulpiride(inn),cimetidin	990 079	8 411 360	1 020 793	9 744 398
3004909200	Oth medicam put up in measur doses-cont piroxicam(inn) or ibupr	53 125	116 892	152 618	1 433 762
3004909910	Oth medicam put up in measur doses-doses cont phenobarbital,	773	27 522	356 541	1 525 669
3004909990	Oth infusio fluids; nutritional orelectrolytic solutions	266 459	4 847 204	19 192 244	215 823 492
3005101000	Adhesive dressing & oth articles coverimpregnant w/ pharmaceuti	6 343	115 780	125 334	2 079 228
3005109000	Oth adhesive dressings & otharticles having an adhesive layer	6 213	82 087	73 194	1 572 554
3005901000	Bandages	44 169	267 138	655 265	4 226 032
3005902000	Gauze	1 515	143 211	20 483	1 112 563
3005909000	Oth wadding, impregnat/coated withpharmaceutic subst or put up	2 501	79 771	42 236	2 716 417
3006101000	Sterile absorbable surgical or dental yarn; sterile surgical or dental	5 255	46 961	100 270	845 170
3006109000	Sterile surgical catgut,similar sterilesuture matt & sterile tissue	5 899	86 185	1 147 073	9 936 433
3006200000	Blood-grouping reagents	552	7 799	134 129	1 942 778
3006301000	Barium sulfate (for taking orally)	0	171 695	0	49 463
3006302000	Reagents of microbial origin forveterinary	308	1 632	47 388	143 774
3006303000	Oth microbial diagnostic reagents	47	2 086	1 991	29 059
3006309000	Oth opacyfyng prep for x-ray exam,diagnostic reagents design to br	2 553	723 548	235 653	3 766 970
3006401000	Dental cements & oth dental fillings	277	50 172	18 492	645 136
3006402000	Bone reconstruc cements	76	527	2 579	50 031
3006500000	First-aid boxes & kits	1 156	9 448	26 364	155 505
3006600000	Chemical contraceptive prepbased on hormones	30 496	115 568	609 278	3 592 393
3006700000	Gel prep designed to be used in humanor vet medic for parts of th	945	61 629	65 757	2 490 261
3006910000	Appliances identifiable for ostomy use	73	4 427	4 547	362 295
3006920000	Waste pharmaceuticals	0	1 308	0	2 124
3101001100	Supplement fertilizers in liquid form,not chemical treat-of solely ve	34 529	403 227	43 624	926 603
3101001900	Oth thn supplemnt fertilizr in liquidform,not chemicl treat solely ve	587 135	4 464 876	653 569	2 789 495
3101009100	Oth animal or vegetable fertilisers,supplement fertilizers in liquid f	10 160	31 300	38 552	130 652
3101009900	Oth animal or vegetable fertilisers,oththn supplemnt fertilizr in liq	485	42 485	357	11 571
3102100000	Urea, with or not in aqueous solution	687	53 992 366	11 127	21 396 242
3102210000	Ammonium sulphate	27 866 056	503 391 612	7 605 530	114 356 491
3102290000	Oth double salts & mix of ammoniumsulphate & ammonium nitrat	125	146 436	5	125 675
3102300000	Ammonium nitrate, with or not inaqueous solutions	78 214 367	518 763 456	47 850 088	308 903 162
3102400000	Mixt of ammonium nitrate with calciumcarbonate or oth inorganic	640	2 141 514	3 321	741 218
3102500000	Sodium nitrate	422 015	7 161 591	226 571	3 793 499
3102600000	Double salts & mixtures of calciumnitrate & ammonium nitrate	615 564	15 011 000	262 792	5 684 409
3102900000	Oth mineral or chem fertilisers,nitrogenous inc mixt	26 221	2 005 807	24 543	1 156 672
3103101000	Superphosphates, feed grade	0	886 169	0	471 385
3103109000	Other suocerphosphates	82 068 100	504 901 022	36 180 137	235 939 007
3103901000	Calcdned phosphatic fertiliser	0	289 505	0	236 901

**I.3. IMPOR MENURUT KOMODITI / IMPORT BY HS COMMODITY**  
**\*\*\* DESEMBER/DESEMBER 2011 \*\*\***

H S	Uraian Komoditi Commodity Description	Berat Bersih / Net Weight (Kg)		Nilai / Value C.I.F (US\$)	
		Bulan ini Current Month	Kumulatif Cum.Jan. to date	Bulan ini Current Month	Kumulatif Cum.Jan. to date
3103909000	Oth mineral or chemical fertilisers,phospatic	16 865 500	1 122 260 981	2 244 256	127 520 911
3104200000	Potassium chloride	302 234 915	3 119 333 205	156 807 675	1 443 828 748
3104300000	Potassium sulphate	105 066	4 737 389	80 270	2 681 717
3104900000	Oth potassium salts	2 709 601	115 993 096	1 486 394	55 190 058
3105100000	Mineral or chemic fertilisers,tablet orsimilar forms-pack of a weigh	273 604	2 191 406	164 230	1 307 505
3105200000	Mineral or chemical fertiliser cont theelements nitro,phosphor & f	35 256 665	272 337 327	22 044 604	164 824 522
3105300000	Diammonium hydrogenorthophosphate(diammonium phosphate)	8 060 684	87 236 318	5 234 308	54 701 181
3105400000	Ammonium dihydrogenorthophosphate(monoammonium phosph.	8 962	10 074 631	10 560	6 288 406
3105510000	Oth mineral or chemical fertiliserscont nitrates & phosphates	4 427 559	29 854 155	1 837 267	12 686 591
3105590000	Oth mineral or chemical fertiliserscont nitrogen & phosphorus	1 339 194	16 746 765	586 327	14 317 304
3105600000	Mineral or chemical fertilisers contelements phosphorus & potassi	22 000	409 838	14 300	380 498
3105900000	Oth mineral or chemical fertilisers, intablets or in pack < 10kg	3 129 082	11 964 914	1 625 454	7 142 404
3201100000	Quebracho extract	42 778	190 589	50 093	353 831
3201200000	Wattle extract	35 000	426 255	62 613	601 715
3201901000	Gambier	0	2 730	0	11 583
3201909000	Oth tanning extract of vegetable origintannis & their salts, esters &	870	71 176	15 044	295 262
3202100000	Synthetic organic tanning substances	232 400	3 126 786	422 076	5 753 789
3202900000	Oth inorgan tanning subst;tanning prepwith or not cont natural tai	73 610	2 668 235	96 683	3 658 628
3203001000	Coloring matter of vegetable or animalsuitable for use in food or d	4 422	103 906	160 709	2 294 386
3203009000	Oth coloring matter of vegetable oranimal not suitable for use in fi	93	83 549	4 817	1 237 356
3204111000	Disperse dyes crude & prep based& preparat based thereon, crude	275 460	7 708 231	1 678 171	45 333 910
3204119000	Other disperse dyes and preparationbased thereon	617 888	7 556 154	3 042 469	39 152 776
3204121000	Aciddyes whether or not premetallised	50 615	921 137	297 971	5 193 796
3204129000	Oth acid dyes whether or not premetallised & preparation based t	26 526	484 600	162 189	3 109 616
3204130000	Basic dyes & preparat based thereon	55 069	837 660	306 472	3 540 177
3204140000	Direct dyes & preparat based thereon	577 226	4 697 014	1 889 166	16 941 008
3204150000	Vat dyes (incl those usable in thatstate pigments) & prep based th	112 998	2 139 826	699 744	14 226 000
3204160000	Reactive dyes & preparations basedthereof	684 064	8 493 402	2 676 278	37 842 436
3204170010	Synthet organ pigment in powder form	579 619	9 918 481	5 630 447	85 969 777
3204170090	Other pigments & preparat basedthereon	672 360	8 377 942	4 730 156	45 655 177
3204190000	Oth synthetic organic coloring matter,incl mix of coloring	656 438	5 575 423	1 316 141	17 662 183
3204200000	Synthetic organic prods of a kindused as fluorescent brightening a	347 406	3 748 348	1 983 572	22 309 913
3204900000	Oth synthetic organic coloring,matter, w/ or not chemically define	278 739	3 529 907	1 196 843	13 600 040
3205000000	Color lakes; preparat as specified inbased on color lakes	104 658	1 611 988	431 426	5 769 565
3206111000	Pigment base on titanium dioxidecont weight >= 80 %, on dry mat	4 806 576	68 213 023	18 080 169	224 126 509
3206119000	Preparate base on titanium dioxide,cont weight >= 80 %, on dry m	238 453	3 610 008	1 024 840	13 700 710
3206191000	Pigment base on titanium dioxidecont weight < 80 %, on dry matte	173 008	2 200 791	614 077	6 984 349
3206199000	Preparate base on titanium dioxide,cont weight < 80 %, on dry ma	182 346	2 215 717	995 419	11 811 662
3206201000	Chrome yellow,chrome green,molybdatorange/red base on chrom	150 282	1 189 362	605 507	5 227 847
3206209000	Oth pigments & prep based onchromium compounds	11 968	322 248	70 841	2 575 821
3206411000	Preparations of inorganic pigmentsultramrine pre based thereon	1 916	77 376	30 004	407 690
3206419000	Oth ultramarine & preparationsbased thereon	105 480	1 553 666	67 019	2 575 555
3206421000	Prep of inorganic pigments- litophonebased on sulphide	4 301	237 234	22 857	331 282
3206429000	Oth litophone & oth pigments & prepbased on sulphide	56 696	755 085	57 819	714 147
3206491000	Prep of inorganic pigment based on othhexacyanoferrat (ferro&fei	186 838	2 554 461	408 942	7 022 997
3206499000	Oth pigment & prep based on hexacyanoferrates(ferrocyanides &	246 674	3 152 125	1 523 262	23 466 458
3206501000	Prep of inorganic pigment of akind used luminophores	42 667	369 385	314 456	2 672 243
3206509000	Oth inorganic prods of a kindused as luminophores	104 897	1 389 551	951 823	9 073 077
3207100000	Prepared pigments, prep opacificersprep colors & similar prep	638 668	11 149 830	3 293 556	40 345 005
3207201000	Enamel frits	238 527	5 014 553	315 315	6 541 169
3207209000	Oth vitrifiable enamels & glazes,engobe (slips) similar prep	1 009 467	10 565 550	1 060 996	30 401 367
3207300000	Liquid lustres & similar preparations	65 281	539 626	514 014	3 830 156
3207400000	Glass frit & oth glass, in the formof powder granules or flakes	7 685 261	84 965 837	3 855 084	47 154 293
3208101100	Varnishes>100-c hr,based on polyesterfor dental use, dispersed in	228	4 983	4 387	45 416
3208101900	Oth varnishes based on polyesters<100-c hr,disper in a nonaqueou	65 180	623 614	296 511	3 399 878
3208109000	Other paints & varnishe (incl enamels & lacquers polyester dispers,	324 381	4 921 245	1 830 132	25 949 376
3208204000	Anti-fouling/anti-corrosive paints forships hull base on acrylic/viny	134 884	1 762 713	410 038	5 949 320
3208207000	Varnishes (including lacquers), of akind used in dentistry	8 763	153 513	28 662	458 273
3208209000	Other paints & varnishes (incl enamels& lacquers) based on acrylic,	527 334	6 599 732	2 499 936	31 883 184
3208901100	Varnishes (incl.lacquers),exceed >=100Cheat-resistant used in den	0	43 715	0	419 321
3208901900	Varnishes (incl.lacquers),exceed >=100Cheat-resistant used in oth	764 561	4 221 740	3 061 965	21 560 295
3208902100	Varnishes (incl.lacquers),exceed <100Cheat-resistant used in denti	1 381	16 220	12 269	41 958
3208902900	Varnishes (incl.lacquers),exceed <100Cheat-resistant used in oth ti	184 684	1 915 590	1 245 956	14 314 429
3208909000	Oth paints & varnishesdispersin a nonaqueous	550 413	7 029 400	3 229 695	40 754 488
3209101000	Varnishes(inc lacquer)>100C hr-acrylicvinyl polymer, dispers in a a	202 584	2 270 932	482 144	6 560 041
3209104000	Leather paints-based on acrylic orvinyl polymers dispers in a aque	11 570	103 593	93 257	426 462
3209105000	Anti-fouling/corrosive paints for shipshulls-acrylic/vynil polymers	212 747	527 472	797 049	1 792 333
3209109000	Oth paints & varnishes dispersa aqueous medium	336 636	3 549 606	948 533	10 080 542
3209900000	Oth paints based on others varnishesdispers in a aqueous medium	387 853	6 071 692	1 838 202	21 006 491
3210001100	Varnishes (incl lacquers) > =100C hrof a kind used for finishing leat	157	12 429	3 262	67 570
3210001900	Varnishes (incl lacquers) < 100C hrof a kind used for finishing leath	144 977	541 745	555 831	1 980 008

**I.3. IMPOR MENURUT KOMODITI / IMPORT BY HS COMMODITY**  
**\*\*\* DESEMBER/DESEMBER 2011 \*\*\***

HS	Uraian Komoditi Commodity Description	Berat Bersih / Net Weight (Kg)		Nilai / Value C.I.F (US\$)	
		Bulan ini Current Month	Kumulatif Cum.Jan. to date	Bulan ini Current Month	Kumulatif Cum.Jan. to date
3210003000	Prepared water pigments of a kind used for finishing leather	24 987	356 938	40 869	1 106 499
3210005000	Polyurethane tar coating of a kind used for finishing leather	17 603	307 191	148 546	2 121 835
3210009000	Other paints & varnishes of a kind used for finishing leather	255 032	2 417 292	865 877	7 845 913
3211000000	Prepared driers	79 090	1 407 143	271 184	4 774 397
3212100000	Stamping foils	109 486	865 641	743 159	6 475 506
3212901100	Aluminium paste	195 246	2 103 338	1 597 785	14 854 952
3212901200	Oth pigments (incl metallic powder & flakes), for leather-dispers, no	62 133	462 475	192 759	1 644 654
3212901900	Oth pigments (incl metallic powder & flakes), dispers in non-aqueo	86 894	1 415 521	385 121	8 849 370
3212902100	Dyes or oth coloring matter in forms for ret sale-suitable for food c	0	889	0	3 054
3212902900	Oth dyes or oth coloring matter informs or pack for retail sale	32 428	516 197	210 528	4 133 507
3213100000	Colors in set, in tablet, tubes, jars, bottles, pans or in similar forms/	44 608	972 478	142 680	3 707 918
3213900000	Oth artist, students or signboard, in tablet, tubes, jars, bottles, pans	17 928	298 755	28 827	753 930
3214100000	Glaziers putty, grafting putty, cements caulking compound	321 683	5 117 189	1 207 877	21 348 033
3214900000	Oth painters fillings; non-refractory surfacing preparat for facades	796 099	7 852 966	1 630 236	21 138 434
3215111000	Printing uv curable inks-black	12 061	131 339	96 942	1 193 826
3215119000	Printing other than uv curable inks-black	211 367	1 894 487	6 243 568	35 718 788
3215190000	Printing inks, other than black	730 410	8 155 702	3 302 664	57 938 102
3215901000	Carbon mass for one time carbon paper	0	75 124	0	203 114
3215906000	Drawing ink and writing ink	33 773	400 371	315 420	3 319 488
3215909000	Oth printing ink, writing/drawing ink with or not concentrated or s	90 958	1 182 735	814 568	11 901 064
3301120000	Pharmaceutical grade - of orange and oth essential oils of orange	21 187	574 067	239 260	4 603 337
3301130000	Pharmaceutical grade - of lemone and oth essential oils of lemone	7 735	130 473	161 230	3 656 188
3301190000	Other essential oils of citrus fruit	37 947	2 079 156	186 347	4 294 596
3301240000	Essential oils - of peppermint (mentha piperita)	5 468	67 158	135 229	1 357 652
3301250000	Pharmaceutical grade - of oth mints oth essential oils of oth mints	56 583	375 554	119 519	1 584 654
3301291100	Pharmaceutical grade of lemon grass of citronela, cinnamon, ginge	0	103	0	4 928
3301291200	Pharmaceutical grade of sandalwood	0	1 346	0	2 270
3301291900	Oth pharmaceutical grade-essential oils oth than those of citronelk	31 142	1 888 266	177 684	20 623 606
3301299100	Oth pharmaceutical grade of lemongrass of citronella, cinnamon, g	708	47 455	4 718	102 593
3301299900	Oth essential oils-oth than pharmaceutical grade	55 178	598 820	1 128 839	10 630 011
3301300000	Resinoids	1 351	82 534	33 832	1 093 379
3301901000	Aqueous distillates & solutions of essential oils suitable for medic u	0	74 353	0	265 501
3301909000	Oth essential oils (terpeneless or not), incl concretes & absolutes; r	46 596	647 166	746 346	9 653 602
3302101000	Odoriferous alcoholic prep for the alcohol beverages, liquid form	0	3 000 000	0	1 703 475
3302109000	Oth mixed of odoriferous of a kind used in the food or drink industri	205 185	2 027 724	2 470 882	24 488 955
3302900000	Oth prep based on odoriferous substances for the manufacture of l	1 218 471	18 155 239	19 009 986	275 894 977
3303000000	Perfumes & toilet waters	86 033	1 415 554	3 898 827	72 327 965
3304100000	Lip make-up preparations	23 614	355 515	716 408	9 120 503
3304200000	Eye make-up preparations	35 734	424 144	774 070	10 191 198
3304300000	Manicure or pedicure preparation	3 825	29 609	91 653	399 696
3304910000	Powders, whether or not compressed	146 590	1 156 976	1 478 270	10 673 383
3304991000	Face & skin creams & lotions	414 839	5 158 424	4 008 853	55 469 005
3304992000	Anti-acne creams	67	1 175	7 436	36 394
3304999000	Oth beauty/make-up prep & prep for the care of the skin (oth than	150 987	1 720 643	2 287 917	24 539 640
3305100000	Anti-mycosis shampoos & others shampoos	2 201 081	29 961 511	9 686 192	133 796 522
3305200000	Preparat for permanent waving or straightening	19 688	299 478	119 753	1 467 399
3305300000	Hair lacquers	88 431	446 604	380 991	2 119 607
3305900000	Others preparations for use on the hair	467 592	4 657 080	2 173 181	25 120 692
3306101000	Prophylactic pastes & powders	109 734	1 504 996	520 576	8 481 737
3306109000	Others dentifrices	2 896	92 063	11 039	439 460
3306200000	Yarn used to clean between the teeth (denital-floss)	1 323	8 080	24 866	158 041
3306900000	Oth prep for oral/dental hygiene, incl denture fix-ative pastes & pc	1 937	737 748	49 791	1 878 001
3307100000	Pre-shave, shaving or after-shave preparations	3 312	191 159	54 209	4 151 309
3307200000	Personal deodorants & antiperspirants	194 398	1 035 809	1 887 989	9 821 849
3307300000	Perfumed bath salts & oth bath preparations	292 354	1 385 525	522 328	2 889 012
3307410000	Oth agarbatti & oth odoriferous prep. which operate by burning	548 820	4 429 946	485 129	3 943 748
3307491000	Room perfuming preparations	93 363	631 481	532 671	7 069 661
3307499000	Oth prep for perfuming or deodor rooms, incl odoriferous preparat	55 059	601 629	96 093	2 380 540
3307901000	Animal toilet preparations	6	52 261	309	108 753
3307902000	Contact lens solution	102 118	882 227	308 087	3 040 765
3307903000	Papers & tissues, impregnated or coated with perfume or cosmetic	40 868	258 181	74 751	735 170
3307904000	Other perfumery or cosmetics including depilatories	3 317	123 343	182 092	1 015 361
3307909000	Oth pre-shave, cosmetic or toilet prep, prep rooms deodorisers, w/	26	103 996	1 104	1 205 228
3401111000	Soap, organic surface-active-for toilet use-medicated prods	3	238 595	46	347 162
3401112000	Bath soap	194 724	3 174 248	419 838	6 194 729
3401113000	Oth toilet use, of felt or nonwovens, impregnated, coat with soap o	0	332	0	9 508
3401119000	Oth soap & organic surface for toilet use	3 105	102 075	23 303	482 720
3401191000	Oth than for toilet use-felt/nonwovens impregnated, coat with soap	14 040	24 620	39 015	160 818
3401199000	Oth soap & organic surface other than for toilet use	1 377	25 500	3 301	45 918
3401201000	Soap in oth form for flotation deinking or recycled paper	0	43 588	0	462 577
3401209000	Soap in oth forms, other than chips	208 909	4 464 664	450 883	8 343 643

**I.3. IMPOR MENURUT KOMODITI / IMPORT BY HS COMMODITY**  
**\*\*\* DESEMBER/DESEMBER 2011 \*\*\***

H S	Uraian Komoditi Commodity Description	Berat Bersih / Net Weight (Kg)		Nilai / Value C.I.F (US\$)	
		Bulan ini Current Month	Kumulatif Cum.Jan. to date	Bulan ini Current Month	Kumulatif Cum.Jan. to date
3401300000	Organic surface-active prods & prep for washing in the liquid, put f	45 597	524 120	545 064	5 548 595
3402111000	Organic surface-active agents, with/not for retail sale; sulphated fa	110 624	819 310	198 469	2 157 670
3402112000	Wetting agents used in the manufacture of herbicide	202 999	1 565 932	693 108	4 878 246
3402119000	Oth anionic-organic surface-active agent with or not put up for reta	501 139	6 996 334	1 293 848	18 048 568
3402121000	Wetting agents used in the manuf of herbiced-cationic	61 070	540 809	187 638	1 393 527
3402129000	Oth cationic-organic surface-active agent with/not put up for retail	372 086	9 580 383	1 219 201	27 350 624
3402130000	Organic surface-active agents, with or not for retail sale; non-ionic	1 374 415	19 640 212	3 930 597	56 876 373
3402190000	Oth organic surface-active agents, with or not up for retail sale	1 041 075	10 839 275	2 939 486	29 442 479
3402201100	Anionic surface active prep. in liquid form-put up for retail sale	151 256	1 924 357	275 701	3 200 964
3402201200	Anionic washing prep & cleaning prep, incl bleach cleans, liquid for	65 435	1 223 917	226 497	4 300 706
3402201300	Oth surface active preparations- in liquid form, for retail sale	61 848	803 009	94 440	1 183 904
3402201900	Oth wash prep & clean prep, incl bleach cleans & degreas prep, liqui	126 966	2 348 925	693 859	8 074 476
3402209100	Anionic surface active prep. oth than in liquid form-for retail sale	23 294	156 608	24 671	134 957
3402209200	Anionic washing prep & clean prep, incl bleach, cleans-oth than liqui	0	20 851	0	7 590
3402209300	Oth surface active preparation-oth than in liquid-for retail sale	1 665	62 136	24 776	272 804
3402209900	Oth wash prep & clean prep, incl bleach cleans, oth than liquid, reta	39 254	1 199 336	221 938	4 145 847
3402901100	Anionic surface active preparat-liquid not put up for retail sale	248 347	3 928 520	779 100	11 161 585
3402901200	Oth anionic wash prep & clean prep, incl bleach, liquid, not for retail	112 097	3 687 707	340 186	9 553 654
3402901300	Anionic washing prep. or cleaning incl. bleaching, cleansing or degre	696 968	6 011 923	1 001 635	9 788 029
3402901400	Oth organic surface active in liquid form, wetting agents	16 111	210 022	48 696	560 166
3402901500	Oth organic surface active in liquid form, not wetting agents	97 068	1 898 201	493 561	14 309 646
3402901900	Oth wash prep & clean prep, incl bleach cleans, in liquid-not for reta	85 482	2 283 736	254 953	7 465 303
3402909100	Anionic surface active preparations, oth than liquid- not for retail sa	9 064	156 414	85 355	541 483
3402909200	Anionic wash prep & clean prep, incl bleach, cleans-not liquid-not re	48 688	1 351 347	198 376	3 313 000
3402909300	Anionic surface-active prep. not liquid form not for retail sale	146 565	3 604 810	246 141	5 266 501
3402909400	Anionic surface-active prep, not liquid form, wetting agents not for	6 090	117 914	35 160	314 617
3402909500	Anionic surface-active prep, not liquid form, not wet agents not for	472 777	7 167 720	560 730	14 822 890
3402909900	Oth wash/lean prep, incl bleach cleans oth than liquid-not for retail	307 786	3 646 696	2 415 312	14 291 737
3403111100	Liquid lubricating oil prep, for treat of textile, or oth materials, coi	35 808	956 094	268 163	2 865 532
3403111900	Oth liquid preparation for the treatment of textile or oth materials, cont	34 898	333 814	85 325	921 816
3403119000	Oth prep for the treatment of textile materials, oth than liquid, co	151 533	2 497 324	466 374	7 769 880
3403191100	Liquid oil for aircraft engine cont. petrols/oils obtain. bituminous n	10 222	49 427	69 459	409 101
3403191200	Other liquid prep content silicone oil, cont petrol oils, or bituminou	722	119 511	10 430	561 382
3403191900	Other liquid for other purposes cont petrol oil or bituminous miner	2 836 722	36 556 014	7 372 608	89 726 905
3403199000	Oth lubricating prep cont petroleum oil	796 992	10 818 994	2 494 001	34 096 855
3403911100	Liquid prep cont silicone oil-for treat of textile, or oth matt, not cont	92 631	675 263	486 954	3 224 832
3403911900	Liquid prep for treatment of textile mater, not cont petroleum oil &	200 520	2 949 920	1 083 940	9 949 168
3403919000	Liquid preparation for treatment of textile or the materials, not cont pe	433 202	7 574 683	1 296 651	21 235 729
3403991100	Liquid oil for aircraft engine not cont petroleum oils or oils obtain t	10 267	26 801	69 569	184 643
3403991200	Other liquid prep content silicone oil cont petrol oil, or bituminous i	17 065	70 707	40 403	211 675
3403991900	Other liquid for other purpose not cont petroleum oil or bituminou	68 914	735 103	286 624	2 484 722
3403999000	Preparat for treat of textile, leather oth mater, not cont petrol oil, nc	287 723	3 973 536	1 649 475	22 153 939
3404200000	Artificial waxes & prepared waxes, of poly(oxyethylene) (polyethyle	349 644	3 583 033	888 854	9 270 345
3404900000	Oth artificial waxes & prepared waxes.	1 333 706	12 002 290	3 763 826	34 299 307
3405100000	Polishes, creams & similar preparation for wear or leather	22 189	227 447	125 817	1 394 704
3405200000	Polishes, creams & similar prep for the maintenance of wooden furni	6 097	47 037	50 649	272 921
3405300000	Polishes & similar prep for coachwork, other than metal polishes	6 257	258 975	33 647	860 470
3405401000	Abrasive lapping & honing, in the form of flour, scouring pastes & pc	45	34 619	804	123 426
3405409000	Oth scouring pastes & powders & others scouring preparations	41 982	577 579	130 476	2 262 270
3405901000	Metal polishers	24 097	474 013	62 825	1 224 514
3405909000	Oth polishes & cream, for footwear, furniture, floors	73 124	1 385 922	294 741	3 548 220
3406000000	Candles, tapers & the like.	99 509	1 082 205	103 679	2 194 639
3407001000	Oth modelling pastes, incl those put up for childrens amusement	11 136	199 078	30 583	608 020
3407002000	Prep known as "dental wax", in sets, in packings, retail sale or in pla	362	11 076	17 550	211 767
3407003000	Other preparations for use in dentistry, with a basis of plaster (of c	22	25 716	3 671	271 865
3501100000	Casein	229 080	2 832 097	2 294 416	25 113 211
3501901000	Caseinates & other casein derivatives	101 434	892 538	1 164 305	9 201 335
3501902000	Casein glues	0	1 268	0	21 953
3502110000	Egg albumin - dried	560	27 830	8 400	222 206
3502190000	Egg albumin - oth than dried	1 588	1 588	13 733	13 733
3502200000	Milk albumin, incl concentrates of >= 2 whey proteins	45 689	664 093	522 890	3 112 371
3502900000	Oth egg albumin	8	2 032	1 357	16 717
3503001000	Glues of animal origin	34 343	385 563	576 144	5 126 101
3503002000	Gelatin in powder form with bloating level a-250 or b-230 or more	85 342	592 129	301 491	2 441 819
3503003000	Isinglass	0	460	0	26 220
3503009000	Oth gelatin derivatives, isinglass, other glue of animal origin, excl cas	287 652	2 975 235	1 952 605	17 441 918
3504000000	Peptones and their derivatives, other protein substances and their	671 047	8 200 749	2 131 808	26 201 318
3505101000	Dextrins, soluble or roasted starches	2 455 788	65 303 484	2 018 440	49 539 301
3505109000	Oth dextrins & oth modified starches	6 099 518	61 937 241	4 722 173	62 299 052
3505200000	Glues based on starches/dextrins	599 825	5 354 673	1 238 396	12 678 942
3506100000	Prods suitable for use as glues/adhesive for ret sale as glues/adhes	327 421	4 654 988	1 125 826	19 746 666

**I.3. IMPOR MENURUT KOMODITI / IMPORT BY HS COMMODITY**  
**\*\*\* DESEMBER/DESEMBER 2011 \*\*\***

HS	Uraian Komoditi Commodity Description	Berat Bersih / Net Weight (Kg)		Nilai / Value C.I.F (US\$)	
		Bulan ini Current Month	Kumulatif Cum.Jan. to date	Bulan ini Current Month	Kumulatif Cum.Jan. to date
3506910000	Adhesives based on polymers of heading39.01 to 39.13 or on rubb	1 878 378	25 121 437	6 146 138	79 416 740
3506990000	Oth prepared glues & oth preparedadhesives, nes	1 054 160	13 019 210	4 202 446	52 849 484
3507100000	Rennet & concentrates thereof	164	7 219	4 881	295 959
3507900000	Oth enzymes; prepared enzymes nes orinclude	493 032	5 357 884	6 194 489	36 099 271
3601000000	Propellent powders	10 000	90 004	195 610	1 667 181
3602000000	Prepared explosive, oth than propellentpowders	351 304	2 082 649	2 372 145	13 546 923
3603001000	Semi-fuses, elemented caps, signal tubes	0	834 994	0	22 106 314
3603002000	Safety fuses or detonating fuses	102 402	374 610	468 928	3 118 859
3603009000	Oth safety fuses, detonat fuses, percussion detonat caps,igniters,e	429 872	5 591 620	9 550 110	50 299 790
3604100000	Firecrackers and other fireworks	1 471 427	21 647 475	1 826 859	27 705 706
3604901000	Distress signal equipment	0	391	0	13 816
3604909000	Oth signalling flares, rain rocket, forsignal & oth pyrotechnic article	3 412	62 155	15 600	459 179
3605000000	Matches,oth than pyrotechnic article of36.04, in pack of >= 100 m	1	1	8	8
3606100000	Liquid/liquified-gas fuel in containersused for filling or refilling <= 3	0	13 712	0	16 597
3606901000	Solid or semi-solid fuels, solidifiedalcohol & oth similar prepared fu	0	18	0	231
3606902000	Lighter flints	9 570	117 610	184 809	2 401 360
3606904000	Resin torches, firelighters & the like	0	5 634	0	26 442
3606909000	Oth articles of combustible material asspecified note 2 to this chap	0	31 757	0	178 317
3701100000	Photographic plates & film in the flatfor x-ray	60 034	584 860	1 332 591	11 787 168
3701200000	Instant print film	222	6 228	24 963	149 687
3701300000	Oth plates & film, with any side>255 mmspecially for printing indu	261 794	3 561 640	1 485 468	22 101 181
3701910000	Oth plates &film for color photogrhapy(polychrome)	0	5 574	0	19 923
3701990000	Oth plats &film photogrhap(polychrome)specially manuf for printii	115 365	1 097 726	134 593	1 236 777
3702100000	Film for x-ray	3 178	19 368	113 670	755 925
3702310000	Oth film,without perforat,of width notexceed 105 mm for photogr	0	403	0	3 286
3702324000	Instant print film in bands of width >=16 mm & length >=120m	0	26 919	0	50 957
3702329000	Oth film with silver halide emulsi,of a width < 105 mm	25	17 478	1 169	54 080
3702393000	Oth infra red transparent film,of a width < 105 mm	0	8 372	0	59 585
3702399000	Oth film without perforations of awidth < 105 mm	19	35 786	200	312 031
3702419000	Film for use oth than in medical,surgical,dental or veterinary scien	0	8 366	0	4 228
3702429000	Film oth than for color photogr',width> 610mm, length >200m	0	75	0	4 272
3702433000	Infra red transparent film, width >610 mm, length < 200 m	0	26 001	0	238 707
3702435000	Film, width > 610mm, length < 200mspecially prepared for medica	4 331	63 005	76 404	866 742
3702439000	Oth film of width > 610 mm & length <120 m	0	45 783	0	685 870
3702443000	Infra red transparent film, 105mm< width < 610mm	0	68 918	0	496 474
3702445000	Film, 105mm< width<610mm,specially prepared for medical servic	6 410	91 878	113 094	1 333 822
3702449000	Oth film, 105mm < width < 610 mm &length < 120m	969	40 674	5 599	251 598
3702519000	Oth film for color photo width < 6mm,length < 14 m	0	741	0	2 327
3702522000	Film for color photo width<6mm, length>14 m, for cinematograph	9	202	550	18 496
3702529000	Film for color photo width<16mm,length > 14 m	5	423	537	15 461
3702549000	Oth film for color photo 16mm<width<35mm,length<30m, oth tha	6 142	34 782	28 200	750 007
3702552000	Film for color photo 16mm< width<35mm,length<30m, for cinema	6 614	72 379	218 309	2 655 977
3702565000	Film width>35mm,for color photographyspecially prepared for me	0	87	0	2 332
3702914000	Infra red transparent film oth thancolor photog width < 16mm	0	39	0	170
3702939000	Oth film oth than for color photo 16mm<width<35mm, length<30m	0	1	0	5
3702942000	Infra red transparent film 16mm<width<35mm,length<30m,oth th	0	372	0	1 634
3702949000	Oth film 16mm< width<35mm, length<30m,oth than for color pho	0	24	0	5 404
3702956000	Film oth than for color photo width >35 mm prepared for medical	0	8	0	167
3702959000	Oth film oth than for color photography	1 291	27 711	6 842	85 578
3703100000	Photographic paper, paperboard&textil,unexposed, rolls,width of	105 456	687 864	785 466	3 940 569
3703200000	Oth photograph paper, sensitis, unex-posed for color photography	163 880	2 444 893	933 759	15 470 017
3703900000	Oth photograph paper, paperboard & textsensitised, unexposed.	43 506	729 507	122 477	1 519 996
3704001000	Plate & film for x-ray,unexposed but notdeveloped	0	631	0	106 959
3704009000	Oth photograph plates,film,paper,paper-board & textiles,expos bu	24 084	120 769	115 665	574 370
3705100000	Photograph plates & film, exposed &developed,for offset reprodu	38 766	286 361	42 418	291 650
3705901000	Photograph plates & film, exposed &developed,for x-ray	484	608	6 666	11 607
3705902000	Microfilms, exposed and developed	0	34	0	376
3705909000	Oth photograph plates & film,expos &developed,oth than cinemat	3 139	57 510	56 361	579 790
3706101000	Newsreels,travelogues,technical & scien-tic film exposed&develop	0	19 369	0	1 386 936
3706109000	Oth cinematograph film, expos & deve-losed of a width >= 35 mm	7 858	49 278	538 136	3 315 174
3706909000	Oth cinematgrphic film,expos & developwith or not incorporating	1	252	2	6 481
3707100000	Sensitising emulsion,for photo use (oththan varnishes, glues, adhe	4 163	106 283	22 888	436 235
3707901000	Flashlight materials, unmixed prods forphotog uses,put up in meas	22	5 773	18 376	750 845
3707909000	Oth chemical prep for photographic uses,put in measur portions, r	320 910	3 920 591	1 375 788	17 406 518
3801100000	Artificial graphit,in the form of pasteblocks,plates or oth semiman	185 192	2 044 659	360 612	5 199 796
3801200000	Colloidal/semi-colloidal graphite, inpastes,blocks,plates or oth ser	1 370	171 242	3 986	480 768
3801300000	Carbonaceous pastes for electrodes &similar paste & for furnace li	1 989 836	14 869 704	1 543 422	11 446 694
3801900000	Oth artificial graphit;colloidal or semigraphite,pastes, blocks or pla	42 283	669 891	289 838	4 690 827
3802100000	Activated carbon, including spentanimal black	460 569	5 444 834	1 026 840	10 487 547
3802901000	Activated bauxite, including spentanimal black	0	1 099	0	432
3802902000	Activated clays & activated earth, inclspent animal black	19 523	7 389 295	32 721	1 975 023

**I.3. IMPOR MENURUT KOMODITI / IMPORT BY HS COMMODITY**  
**\*\*\* DESEMBER/DESEMBER 2011 \*\*\***

H S	Uraian Komoditi Commodity Description	Berat Bersih / Net Weight (Kg)		Nilai / Value C.I.F (US\$)	
		Bulan ini Current Month	Kumulatif Cum.Jan. to date	Bulan ini Current Month	Kumulatif Cum.Jan. to date
3802909000	Oth activat natural mineral prod,animalblack include spent animal	1 072 451	11 668 247	1 176 968	10 854 641
3803000000	Tall oil, whether or not refined.	0	300 965	0	884 679
3804001000	Concentrated sulphite lye	36 105	980 879	19 539	759 529
3804009000	Oth residual lyes from woodpulp with ornot concentrat,desugar or	354 093	7 234 606	427 696	12 812 309
3805100000	Gum, wood or sulphate turpentine oils	23 574	128 514	49 388	321 348
3805900000	Oth terpenic oil produc by the distillat of coniferous wood & oth cr	176 376	1 985 027	539 915	6 558 830
3806100000	Rosin & resin acids	4 135	1 630 009	20 893	4 992 210
3806200000	Salt of rosin,of resin acid, of drv orresin acid,oth than salt of rosin :	17 923	125 529	74 375	523 085
3806301000	Ester gums - in blocks	0	75	0	357
3806309000	Ester gums - in oth forms	132 818	1 491 902	242 654	5 503 460
3806901000	Run gums in blocks	0	1	0	4
3806909000	Oth derivates rosin & resin acidsthereof	419 690	5 654 864	920 642	16 534 252
3807000000	Wood creosote	97	227 636	249	315 730
3808501100	Intermediate preparations for themanufacture of insecticides,subt	54 018	630 046	179 299	3 820 950
3808501200	Insectisides in the form of mosquitocoils/mosquito coil powder, su	113	17 616	1 392	226 568
3808501300	Insecticides in aerosol containerssubhd note 1	0	229	0	8 599
3808501900	Insecticides, in oth form, subhd note 1	71 287	2 200 500	401 623	9 532 139
3808502000	Fungicides, subhd note 1	281 893	3 043 111	788 075	12 530 175
3808503000	Herbicides, anti-sprouting products andplant-growth regulators, su	206 348	6 792 366	458 905	15 389 701
3808504000	Disinfectants, subhd note 1	26 087	246 631	161 941	1 403 663
3808509100	Wood preserv, being prep oth than surface coat,cont insect/fungi :	0	9 804	0	30 107
3808509900	Oth disinfect,smlar product,put up inform/pack for retl sale, subhc	20 000	42 712	12 180	287 617
3808911000	Intermediate preparation for the mnfactof insecticides, not subhd	221 735	1 426 476	1 883 212	19 446 442
3808913000	Insecticides in aerosol containers, notsubhd note 1	0	143	0	3 718
3808919000	Insecticides, in oth form, not subhdnote 1	769 168	7 862 196	8 163 079	69 638 788
3808920000	Fungicides, not subhd note 1	687 113	10 319 789	3 509 793	68 883 006
3808930000	Herbicides, anti-sprouting products andplant-growth regulator, no	1 888 923	19 795 362	7 393 287	71 353 329
3808940000	Disinfectants, not subhd note 1	2 692	276 395	72 199	1 612 414
3808991000	Wood preserv,being prep oth than surface coat,cont insect/fungi r	41 702	276 478	86 966	706 146
3808999000	Oth disinfect,smlar product, put up inform/pack for retl sale,not su	144 942	1 768 869	305 810	5 518 454
3809100000	Oth finish agent,dye carriers to acceewith a basis of amylaceous si	23 205	2 027 451	54 375	2 299 725
3809910000	Oth finish agent,dye carriers to accelekind used in the textile or lik	2 373 543	19 966 898	4 457 065	41 510 416
3809920000	Oth finish agent,dye carriers to accelekind used in the paper or like	2 994 770	31 342 802	6 646 952	75 558 114
3809930000	Oth finish agent,dye carriers to accelekind used in the leather or lil	423 417	4 715 325	1 261 658	14 518 032
3810100000	Pickling prep for metal surfac,soldering, brazing, welding powders	715 693	10 195 469	2 531 754	35 652 287
3810900000	Other prep of a kind used as cores orcoating for weld electrodes o	320 931	5 599 253	1 351 894	21 026 431
3811100000	Anti-knock preparation, based on leadbased on lead compound	3 456	28 258	16 122	102 324
3811190000	Oth anti-knock preparations	49 266	1 231 495	255 027	4 444 106
3811211000	Additive for lubricat oils,cont petroloil & oil obtain from bitumin,rc	2 014	215 287	7 016	724 597
3811219000	Additive for lubricat oils,cont petroloil & oil obtain from bitumin,n	3 420 361	54 273 950	14 780 616	178 759 852
3811290000	Oth additive for lubricat oils,contpetrol oil & oil obtain from otmn	27 073	3 877 050	89 255	8 874 073
3811901000	Anti knock prep., rust preventativ& corrosion inhibitors	206 946	4 647 777	1 134 408	18 393 328
3811909000	Oth anti-knock prep.,for mineral oilliquid used as mineral oils	554 351	8 596 851	2 322 884	28 019 980
3812100000	Prepared rubber accelerators	1 630 758	20 048 336	4 397 694	53 703 590
3812200000	Compound plasticisers for rubber orplastics	987 945	13 252 058	2 488 473	31 090 706
3812301000	White carbon	277 197	2 118 218	398 073	3 675 863
3812309000	Oth anti oxidising prep & oth compoundstabilisers for rubber or pl.	1 951 982	23 939 781	6 287 957	72 736 651
3813000000	Prep. & charge for fire-extinguishercharged fire-extinguishing gren	311 857	4 088 934	554 616	6 904 853
3814000000	Organic composite solvents & thinners,prepared paint or varnish r	521 391	7 318 429	1 390 147	20 287 172
3815110000	Supported catalyst,with nickel/nickelcompounds as the active sub:	36 211	928 836	495 939	13 245 524
3815120000	Supported catalyst, with precious metalcompounds as the active s	40 871	275 094	1 017 700	8 025 298
3815190000	Oth supported catalysts	141 574	7 801 247	3 132 350	58 292 168
3815900000	Oth reaction initiators,reaction accelerators catalytic prep,nes or ii	1 293 780	10 343 320	6 979 187	46 836 695
3816001000	Refractory cements, mortars, concretes	3 402 077	29 665 344	3 485 403	26 079 879
3816009000	Oth refractory cements, mortars, concret	1 813 552	16 221 447	1 496 153	12 509 124
3817000000	Mixed alkylbenzenes & mixed alkylinaphthalanes oth than head 27/	7 865 571	69 593 638	14 432 726	126 904 628
3818000000	Wafers/discs with silicon content	13 255	264 938	249 138	6 197 778
3819000000	Hyd brake fluids&oth for hyd trnsmssionwhether or not cont<70%	246 971	2 247 092	422 541	4 569 154
3820000000	Anti-freezing preparations & preparedand prepared de-icing fluids	60 246	1 528 977	260 064	3 916 999
3821001000	Prepared culture media for development	8 026	82 301	358 362	3 463 099
3821009000	Oth prepared culture media fordevelopment	838	26 133	42 835	928 026
3822001000	Plate,sheet,film, foil&strip of plasticimpreghtd/coated with diag. r	7 653	139 674	658 187	11 304 123
3822002000	Paperboard,cellulose wadding&web fibreimpreghtd/coated with d	45 726	538 454	101 015	1 739 273
3822003000	Sterilisation indicator strips & tapesoth thn heading 3002 or 3006	5 903	58 330	143 109	1 823 592
3822009000	Oth diagnostic/lab reagents & preparedwhether or not head 30.02	190 187	1 611 732	5 048 937	52 229 052
3823110000	Stearic acids	330 448	4 555 431	431 993	6 605 472
3823120000	Oleic acids	52 369	353 401	95 323	798 093
3823130000	Tall oils fatty acids	118 651	2 223 633	170 504	3 182 452
3823191000	Acids oil from refining	14 401	136 759	1 39 841	465 411
3823199000	Oth industrial monocarboxylic fatty acid	673 165	9 570 852	1 256 050	18 587 141
3823701000	Industry fatty alcohols in the formof wax	86	89 852	1 034	321 538

**I.3. IMPOR MENURUT KOMODITI / IMPORT BY HS COMMODITY**  
**\*\*\* DESEMBER/DESEMBER 2011 \*\*\***

HS	Uraian Komoditi Commodity Description	Berat Bersih / Net Weight (Kg)		Nilai / Value C.I.F (US\$)	
		Bulan ini Current Month	Kumulatif Cum.Jan. to date	Bulan ini Current Month	Kumulatif Cum.Jan. to date
3823709000	Oth industry fatty alcohols in the form of wax	861 694	14 166 850	1 623 802	36 864 684
3824100000	Prepared binders for foundry moulds or core	877 180	7 537 287	1 398 004	12 174 663
3824300000	Non-agglomerated metal carbides mixed together with metallic bir	8 908	125 237	30 815	301 851
3824400000	Prepared additives for cements, mortars or concretes	2 540 268	31 603 973	4 783 047	73 132 838
3824500000	Non-refractory mortars & concretes	38 561	685 101	105 553	1 053 867
3824600000	Sorbitol oth than that of subheading 2905.44	224 092	2 505 392	151 294	2 070 915
3824720000	Mix cont halogenated, drv methane, ethanecont bromochlorodi(tri	3 999	16 054	79 434	333 899
3824730000	Mix cont halogenated, drv methane, ethanecontaining HBFC	0	2 237	0	6 689
3824750000	Mix cont halogenated, drv methane, ethanecontaining carbon tetr:	11	33	390	2 271
3824760000	Mix cont halogenated, drv methane, ethanecont 1,1,1-3-chloroeth:	0	625	0	10 254
3824770000	Mix cont halogenated, drv methane, ethanecont bromomethane o	0	15	0	3 422
3824780000	Mix cont halogenated, drv methane, ethanecont PFC or HCFC but r	16 233	137 016	82 285	693 736
3824790000	Other mix cont halogenated, drv methane, ethane	224 004	8 789 276	1 196 470	20 303 246
3824810000	Mix & preparation containing oxirane (ethylene oxide)	17 859	220 243	51 423	515 377
3824830000	Mixtures & preparation containing tris(2,3-dibromopropyl) phosph	315	1 209	3 600	14 791
3824901000	Ink removers, stencil correctors & oth, corrector fluids in package	81 648	784 018	363 029	3 773 599
3824902000	Mixtures of chemical, of a kind used in manufacture of foodstuff	318 063	3 762 470	946 968	10 493 102
3824903000	Copying pastes with a basis of gelatin presented in bulk/ready to us	12 374	273 742	88 768	862 688
3824904000	Composite inorganic solvents	222 395	2 896 343	804 574	10 300 376
3824905000	Acetone oil	4 094	105 439	38 465	677 540
3824906000	Preparations/mixtures cont monosodium glutamate	53 731	445 005	142 609	1 426 814
3824909000	Oth prods & preparations cont cfc-11, 12, 115, and halon	2 522 688	44 823 078	9 124 417	121 101 552
3825100000	Municipal waste	0	3 225	0	84 500
3825300000	Clinical waste	0	61	0	34
3825410000	Waste organic solvents halogenated	0	3	0	188
3825900000	Oth residual prods of the chemical/allied industry	5	5 202	250	27 030
3901103000	Polyethylene < 0,94 in liquids or pastes	105 637	848 297	199 979	1 857 108
3901109010	Polymers of ethylene, in granule form	26 557 896	260 198 925	37 823 585	417 849 902
3901109090	Polymers of ethylene other form	1 797 026	29 398 909	2 985 417	50 637 356
3901200000	Polyethylene having a specific gravity 0.94 or more	21 290 456	216 666 587	29 481 930	313 941 631
3901303000	Ethylene-vinyl acetate copolymers in liquid or pastes	1 409 800	12 804 093	1 415 997	13 804 928
3901309000	Ethylene-vinyl acetate copolymers in other form	2 655 207	34 212 587	6 730 811	92 703 639
3901903000	Oth polymers of ethylene in liquid or pastes	22 302	283 941	99 732	1 353 844
3901909000	Oth polymers of ethylene in other form	11 282 364	122 897 218	14 982 597	177 440 858
3902101000	Polypropylene in powder form	82 369	638 900	207 346	1 603 446
3902102000	Polypropylene in granule form	50 391 185	607 183 595	73 522 589	962 115 489
3902109000	Polypropylene in other form	1 955 878	23 776 774	3 517 834	44 410 687
3902203000	Polysobutylene liquids/pastes	85 372	861 267	204 051	2 861 288
3902209000	Polysobutylene in oth forms	125 944	1 787 320	229 766	4 187 125
3902303000	Propylene copolymers in liquid or pastes	1 662	1 862 513	8 628	10 499 881
3902309010	Propylene copolymers in granule form	19 526 175	228 675 336	32 869 539	388 749 318
3902309090	Propylene copolymers in other form	210 231	13 166 464	366 160	22 857 222
3902903000	Oth polymers of propylene in liquid or pastes	3 863	94 063	19 875	265 660
3902909000	Oth polymers of propylene in other form	700 911	8 899 994	1 968 485	28 864 467
3903110000	Expansile polymers of styrene	1 980 663	16 725 144	3 892 882	34 177 834
3903190000	Other polymers of styrene	6 442 999	57 900 940	11 330 718	108 252 523
3903203000	Styrene-acrylonitrile (SAN) copolymers in aqueous dispersion	75	1 163 527	789	1 356 604
3903209000	Oth styrene-acrylonitrile (SAN) copolymers	636 859	8 091 958	1 548 454	19 468 426
3903303000	Acrylonitrile-butadiene-styrene (ABS) copolymers in aqueous disp	35 221	682 407	210 346	2 254 295
3903309000	Acrylonitrile-butadiene-styrene copolymers in other form	7 148 597	90 861 379	17 154 074	233 579 022
3903903000	Oth polymers of styrene in aqueous dispersion	44 927	902 069	81 085	1 494 582
3903909000	Oth polymers of styrene in other form	258 936	4 394 693	1 019 568	12 416 263
3904101000	PVC homopolymers, suspension type not mixed with oth substance	1 383 421	6 168 249	1 313 026	6 890 345
3904109000	PVC in other form	2 247 431	43 364 076	2 688 609	59 174 691
3904210000	Oth poly(vinyl chloride) non plasticised	140 552	1 739 105	223 667	3 053 270
3904220000	Oth poly(vinyl chloride) plasticised	521 569	7 848 136	656 797	11 051 358
3904300000	Vinyl chloride-vinyl acetate copolymers	193 634	2 960 455	554 580	7 696 325
3904400000	Other vinyl chloride copolymers	35 085	1 104 551	136 277	3 681 143
3904504000	Vinylidene chloride polymr in dispersion	200	427 600	168	842 348
3904509000	Vinylidene chloride polymers in other form	231 407	3 928 395	464 643	9 039 796
3904610000	Fluoro-polymers polytetrafluoroethylene	4 551	137 017	33 359	849 269
3904693000	Fluoro-polymers polytetrafluoroethylene dispersions	2 670	17 676	27 256	130 969
3904699000	Oth fluoro-polymers in other form	15 317	132 593	132 513	1 599 052
3904903000	Oth fluoro-polymer polytetrafluoroethyl dispersions	0	10 348	0	74 044
3904909000	Oth polymers vinyl chloride in oth forms	398	154 421	9 154	520 174
3905120000	Poly(vinyl acetate) in aqueous dispersions	48 796	505 171	75 041	824 881
3905190000	Other poly(vinyl acetate)	131 367	1 105 634	163 586	1 733 630
3905210000	Vinyl acetate copolymers in aqueous dispersions	392 062	6 417 316	494 631	6 948 407
3905290000	Other vinyl acetate copolymers	109 638	1 238 467	291 364	3 195 619
3905301000	Poly(vinyl alcohol) in aqueous dispersions	103 125	1 112 839	324 407	2 420 056
3905309000	Poly(vinyl alcohol) in other form	1 677 630	20 480 498	4 605 174	51 812 383

**I.3. IMPOR MENURUT KOMODITI / IMPORT BY HS COMMODITY**  
**\*\*\* DESEMBER/DESEMBER 2011 \*\*\***

H S	Uraian Komoditi Commodity Description	Berat Bersih / Net Weight (Kg)		Nilai / Value C.I.F (US\$)	
		Bulan ini Current Month	Kumulatif Cum.Jan. to date	Bulan ini Current Month	Kumulatif Cum.Jan. to date
3905910000	Copolymers of vinyl acetate or of othervinylester	276 381	1 439 672	884 584	5 620 810
3905990000	Oth polymer of vinyl acetate/oth vinylesters;oth vinyl polymers; pr	73 871	788 206	823 557	8 021 637
3906101000	Poly(methyl methacrylate) in aquaeousdispersions	113 587	1 074 424	347 407	3 404 835
3906109000	Oth poly(methyl methacrylate)in other form	631 820	8 697 539	1 895 720	27 817 656
3906901100	Oth acrylic copolymers in aquaeousdispersions	763 122	6 289 883	1 143 652	10 733 966
3906901900	Oth acrylic copolymers in other forms	661 714	9 524 054	1 778 116	27 369 246
3906909100	Oth acrylic polymers in aquaeousdispersions	1 682 070	17 813 042	3 580 475	34 737 164
3906909900	Oth acrylic polymers in other forms	2 667 607	40 341 423	8 139 624	123 207 129
3907100000	Polyacetals	881 229	8 238 767	2 367 025	22 004 968
3907200000	Other polyethers	5 455 008	60 014 352	13 732 595	156 034 796
3907302000	Epoxide resins based powder coating	55 943	1 618 120	192 960	8 727 840
3907303000	Epoxide resins in liquids/pastes	689 974	11 767 527	4 350 783	53 442 310
3907309000	Epoxide resins in oth form	1 205 436	12 816 590	5 800 755	57 954 067
3907400000	Polycarbonates	3 360 532	37 484 371	9 743 721	114 847 257
3907500000	Alkyd resins	50 139	1 554 716	186 232	4 818 548
3907601000	Poly(ethylene terephthalate) in aqueousdispersions	688 293	2 947 120	1 114 295	6 722 188
3907609000	Poly(ethylene terephthalate) in oth form	9 197 134	95 431 118	15 341 415	168 979 598
3907700000	Poly(lactic acid)	41 413	229 263	130 214	775 357
3907912000	Oth polyesters unsaturated in chip form	3 973	210 094	966 540	32 632 129
3907919000	Oth polyesters unsaturated in oth form	320 497	5 605 980	1 012 700	17 982 947
3907994000	Oth polyester satureted based powdercoating	75 451	909 421	159 680	1 804 362
3907999000	Oth polyesters saturated in oth form	3 540 344	34 786 078	7 587 462	82 416 639
3908101000	Polyamides in primary forms, polyamide-6	3 699 134	56 040 689	13 616 038	196 378 751
3908109000	Oth polymde-6,-11,-12,-6,6,-6,9,-6,10	1 216 841	16 624 190	4 395 064	63 420 979
3908900000	Other polyamides	347 004	4 047 692	1 502 269	15 653 821
3909101000	Urea resins, thiourea resin in mouldingcompound	497 891	4 959 438	1 687 700	18 743 372
3909109000	Other urea resins	289 619	3 063 215	557 302	5 790 847
3909201000	Melamine resins in moulding compound	120 357	2 312 362	267 687	4 527 805
3909209000	Other melamine resins	141 976	2 146 914	509 265	9 872 104
3909301000	Oth amino-resins in moulding compound	205 307	2 964 345	337 212	6 274 808
3909309000	Oth amino-resins, oth thn mouldingcompound	452 430	7 456 294	1 193 870	21 430 135
3909401000	Phenolic resins in moulding compound	200 094	2 791 785	462 646	5 723 792
3909409000	Other phenolic resins	730 688	12 691 454	2 498 559	34 880 295
3909500000	Polyurethanes	1 755 398	24 334 935	6 911 558	90 495 945
3910002000	Silicones in dispersions or in the formof solutions	405 450	5 674 608	1 981 141	26 459 065
3910009000	Silicones in oth forms	647 729	7 261 008	3 098 389	33 719 441
3911101000	Petroleum,coumarone,indene/coumaroneinde in liquid or pastes	95 898	1 315 054	204 215	3 308 401
3911109000	Petroleum, coumarone, indene/coumaroneindene in oth form	1 353 058	20 067 944	3 649 601	51 116 624
3911900000	Oth petroleum, coumarone, indene/coumaroneindene in oth formr	1 123 251	15 927 918	3 621 888	54 446 183
3912110000	Cellulose acetates non-plasticised	0	84 516	0	493 218
3912120000	Cellulose acetates plasticised	5 465	160 359	33 973	1 002 418
3912201100	Water-based semi-finished nitrocellulosecellulose nitrates non pla	0	1 933	0	16 254
3912201900	Oth cellulose nitrates non plasticised	246 361	4 376 066	877 157	16 523 442
3912202000	Cellulose nitrates plasticised	0	60 235	0	232 857
3912310000	Carboxymethylcellulose & its salts	545 639	7 463 951	2 132 687	25 138 004
3912390000	Oth cellulose ethers	287 104	4 468 255	2 095 764	32 352 030
3912902010	Regenerated cellulose	16 589	100 377	84 600	414 323
3912902090	Other regenerated cellulose	92 224	1 617 607	621 521	6 505 977
3912909000	Oth cellulose in other form	158 623	3 386 080	955 870	19 747 817
3913100000	Alginic acid, its salts & esters	134 884	1 250 323	635 643	7 339 361
3913900000	Oth natural polymers & its modified, inprimary form	377 956	5 834 735	1 407 675	21 232 785
3914001000	Ion-exchangers based on plymrs of headof a kind used	235 931	3 035 124	818 315	8 573 016
3914009000	Oth ion-exchangers based on plymrs ofhead of a kind used	180 514	2 075 629	489 773	7 969 710
3915100000	Waste, parings & scrap, of polymers ofethylene	2 347 255	16 089 814	543 945	4 803 941
3915200000	Waste, parings & scrap, of polymers ofstyrene	0	55 180	0	32 004
3915901000	Waste, parings & scrap, of copolymers ofvinyl acetate	0	4	0	4
3915909000	Waste, parings & scrap, of other plastic	3 305 829	74 389 760	3 412 716	61 278 503
3916101000	Monofilament of polymers of ethylenechloride	3 131	18 571	9 673	81 442
3916102000	Monofilament of polymers of ethylenetrods, sticks and profile shap	1 366	69 157	61 612	780 782
3916201000	Monofilament of polymers of vinylchloride	32 370	253 055	120 014	1 170 569
3916202000	Monofilament of polymers of vinylrods, sticks and profile shapes	241 933	1 712 099	376 734	3 066 429
3916904000	Monofilament of other plasticsof hardened proteins	6 116	38 924	50 031	245 419
3916909000	Oth monofilament of other plastics	143 218	1 608 168	1 246 614	14 526 731
3917101000	Artificial guts (sausage casings) ofhardened proteins	504	111 571	1 209	2 217 979
3917109000	Artificial guts (sausage casings) ofcellulosic materials	74 262	1 606 292	714 785	16 570 625
3917210000	Tube,pipe,hose,fitting therefor ofplastic of polymers of ethylene	82 141	2 400 804	552 324	9 685 393
3917220000	Tube,pipe,hose,fitting therefor ofplastic of polymers of propylene	123 775	636 192	566 948	3 198 270
3917230000	Tube,pipe,hose,fitting therefor ofplastic of polymers of vinyl chlori	76 759	1 314 922	159 292	3 004 576
3917290000	Tube,pipe,hose,fitting therefor ofplastic of other plastics	315 867	3 090 362	1 089 648	14 976 629
3917310000	Flexible tubes, pipes and hoses havea minimum burst pressure of :	114 868	1 113 819	519 021	17 953 636
3917321000	Sausage & ham casings, without fittingsof plastics	32 036	225 159	109 590	1 194 374

**I.3. IMPOR MENURUT KOMODITI / IMPORT BY HS COMMODITY**  
**\*\*\* DESEMBER/DESEMBER 2011 \*\*\***

HS	Uraian Komoditi Commodity Description	Berat Bersih / Net Weight (Kg)		Nilai / Value C.I.F (US\$)	
		Bulan ini Current Month	Kumulatif Cum.Jan. to date	Bulan ini Current Month	Kumulatif Cum.Jan. to date
3917329000	Oth unflexible tubes, pipes & hoses, notreinforced, without fittings:	195 592	2 023 971	1 579 038	16 057 315
3917330000	Oth, not reinforced/otherwise combinedwith oth materials/fitting	6 691	71 197	116 233	736 622
3917390000	Oth tubes, pipes and hoses	470 545	9 201 597	924 855	23 491 659
3917400000	Fittings of plastics	641 302	5 596 042	3 934 806	35 436 040
3918101100	Tiles of polymers of vinyl chloride	33 775	1 011 171	38 309	1 339 184
3918101900	Oth floor covering of polymers of vinylchloride	1 352 829	23 307 183	1 004 514	15 826 662
3918109000	Wall or ceiling coverings of polymers ofvinyl chloride	738 241	7 126 042	777 709	8 559 865
3918901100	Tiles, of polyethylene	0	270 018	0	286 762
3918901300	Oth floor coverings of polyethylene	186 169	1 345 905	187 437	1 428 384
3918901900	Oth floor coverings of oth plastics	102 411	2 245 937	258 959	6 051 826
3918909100	Wall or ceiling covering of polyethylene	205 318	3 698 975	365 544	6 039 070
3918909900	Wall or ceiling coverings of oth plastic	291 234	3 123 492	774 797	7 403 168
3919101000	Tape in roll,width=<20cm,of polymers of vinyl chloride	84 095	920 847	725 932	6 665 125
3919102100	Tape in roll,width=<20cm,of polyethyleneused in mnfctre of teleph	54 201	943 561	370 381	6 423 932
3919102900	Tape in roll,width=<20cm,of polyethyleneused for other	511 695	4 749 763	2 295 710	25 385 917
3919109000	Oth self-adhesive plate, sheet, film,inroll, width =<20 cm, of oth pl	525 647	5 674 256	3 628 002	43 655 883
3919901000	Oth self-adhesive plates, sheets, film,foil, tape of polymers of vinyl	205 996	3 637 294	998 297	12 484 967
3919909000	Oth self-adhesive plates, sheets, film,foil, tape, strip of plastics	2 746 678	33 270 380	9 739 497	136 132 467
3920100000	Oth tape of polymer of ethylene,not formfg of telephonic/electric	2 320 076	27 945 389	5 615 968	75 587 193
3920200010	Bopp film, of polymers of propylene	1 757 375	30 714 700	3 577 942	68 868 749
3920200090	Oth tape of polymer of propyleneused as an adhesive by melting	594 315	9 829 103	2 288 517	32 963 574
3920301000	Polymers of styrene used as an adhesiveby melting	19 688	69 565	148 172	625 633
3920309000	Polymers of styrene not used asan adhesive by melting	46 573	456 372	299 776	2 157 597
3920430000	PVC tape weight >6% of plasticiser usedot than mfg of telephonic/	436 608	6 861 310	947 094	14 930 816
3920490000	Other of polymers of vinyl chloride	1 226 285	15 810 850	2 917 507	32 824 234
3920510000	Oth plate,sheet, film, foilorstrip of acrypolymers of methyl methacr	224	148 577	999	432 459
3920590000	Oth plates,sheets, film,foil & strip othacrylic polimer of methyl met	43 508	571 577	197 148	2 274 867
3920610000	Film, of polycarbonates	351 386	5 523 444	1 223 485	20 286 103
3920621000	Film, of poly(ethylene terephthalate)used as an adhesive by meltir	1 144 658	15 173 058	2 968 923	47 959 004
3920629000	Oth plate,sheet, foil & strip of poly-(ethylene terephthalate)	65 992	1 579 937	586 606	9 963 469
3920630000	Tapes, of unsaturated polyesters,	20 150	219 394	29 181	459 315
3920690000	Tapes, of oth polyesters, used as anadhesive by melting	788 390	12 672 037	2 745 611	44 096 763
3920711000	Cellophane film	116 219	2 175 476	619 437	11 229 088
3920712000	Viscose tear-off ribbon, foil	1 034	59 070	2 533	358 145
3920719000	Oth plate,sheet & strip of regeneratedcellulose usedoth than adhe	0	5 716	0	94 963
3920730000	Cellulose acetate, plasticized, usedas an adhesive by melting	0	158	0	3 539
3920790000	Plate,sheet,foil & strip of oth celluloderivatives	0	3 839	0	16 953
3920911000	Film of poly(vinyl butyral),thickness0.38-0.76mm width <= 2m	111 530	1 505 473	581 631	7 497 993
3920919000	Oth film of poly(vinyl butyral,plate,	69 183	773 040	252 106	3 677 946
3920921000	Plate,sheet,foil & strip of nylon 6of polyamides	56 794	154 236	321 428	1 097 737
3920922000	Plate,sheet,foil & strip of polyamides,used as an adhesive by melti	0	251	0	1 002
3920929000	Plate,sheet,foil & strip of othpolyamides	80 090	675 280	330 979	3 130 782
3920931000	Plate,sheet,foil & strip of melamine,of amino-resins	3 482	37 569	39 468	363 284
3920939000	Oth plate,sheet,foil & strip of aminoused oth than an adhesive by i	0	18 850	0	135 805
3920941000	Phenol formaldehyde (bakelite) sheets	56 565	1 015 205	94 998	1 645 545
3920949000	Oth plate,sheet,foil & strip of phenolicresins	39 501	560 027	41 074	544 830
3920990010	Corrugated sheets & plates, of otherplastics	111 000	804 970	109 547	1 442 198
3920990090	Oth plate,sheet,foil & strip of otherplastics	206 455	2 582 188	815 475	9 610 473
3921111000	Plates & sheets, cellular, of polymersof styrene	210 621	1 457 722	373 995	3 048 901
3921119000	Film, foil& oth strip, cellular, ofoth than plate and sheet	83 825	558 551	510 404	6 069 330
3921120000	Tapes of PVC,in plates & sheets formused as mfg telepni/elect.wir	3 337 660	38 333 334	2 740 890	32 887 694
3921130000	Plates & sheets of polyurethanes	145 852	1 794 579	1 553 069	16 138 989
3921141000	Plates and sheets of regeneratedcellulose	10 761	67 829	39 074	217 793
3921149000	Film,foil & oth strip of regeneratedcellulose used in mfg telepnic/e	19 359	356 874	82 441	1 109 819
3921191000	Tapes in plate & sheet,of oth plastics	186 947	1 623 314	506 663	5 932 350
3921199000	Tapes in oth form,used in the oth thanmfg of telephonic/electric w	2 164 261	23 297 146	2 333 964	31 981 861
3921902000	Plates & sheets, not cellular plateand sheet	1 419 598	16 544 081	2 059 539	26 388 129
3921909000	Film,foil & oth strip, not cellularoth than plate and sheet	2 401 242	24 831 245	6 910 235	66 491 105
3922100000	Baths, shower-baths, sinks & washbasins	145 297	1 585 458	831 952	7 711 471
3922201000	Lavatory covers of plastic	27 317	484 551	119 812	2 330 535
3922202000	Lavatory seats, of plastics	49 173	289 970	320 491	1 237 222
3922901100	Parts of flushing cisterns, of plastics	15 798	265 378	94 830	2 083 150
3922901900	Flushing water closets (lavatory pans)and urinals	54 962	528 768	114 555	1 407 548
3922909000	Similar sanitary ware, of plastics	123 340	1 576 865	368 671	3 357 575
3923100000	Boxes used for cinematographic films,tape and disks	1 111 649	13 439 525	3 774 521	43 821 856
3923211000	Aseptic bag of polymers of ethylene withaluminium foil in forcing i	27 259	461 464	586 516	6 378 077
3923219000	Oth sacks & bags, of polymers ofethylene	1 051 881	12 005 523	3 238 364	39 722 295
3923290000	Oth articles for the conveyance or packing of goods of oth plastics	1 124 963	11 878 779	4 568 191	46 327 724
3923301000	Toothpaste tubes container, of plastic	14 899	213 817	146 950	1 947 651
3923309000	Carboys, bottles, flasks & similararticle, not tootpaste tube contain	1 451 682	14 441 115	4 671 886	50 463 588
3923400000	Spool,cop,bobbin & similar support	134 681	1 718 619	636 575	10 892 670

**I.3. IMPOR MENURUT KOMODITI / IMPORT BY HS COMMODITY**  
**\*\*\* DESEMBER/DESEMBER 2011 \*\*\***

H S	Uraian Komoditi Commodity Description	Berat Bersih / Net Weight (Kg)		Nilai / Value C.I.F (US\$)	
		Bulan ini Current Month	Kumulatif Cum.Jan. to date	Bulan ini Current Month	Kumulatif Cum.Jan. to date
3923500000	Stoppers, lids, caps and other closures	596 478	8 262 138	3 477 582	49 226 895
3923900000	Oth articles for the conveyance/packinggoods of plastics	682 788	8 396 321	2 654 452	34 276 147
3924100000	Tableware & kitchenware	57 918	1 644 339	107 320	6 261 187
3924901000	Bed pans, urinals (portable type) & chamber pots	16 306	184 515	68 532	772 067
3924909000	Oth household & toilet articles, ofplastics	991 950	11 586 879	3 487 014	50 704 957
3925100000	Reservoirs,tanks,vats & similar contain.capacity <= 300l	9 941	114 744	18 388	363 623
3925200000	Doors, windows & their frames & threshold for doors	250 412	2 840 873	269 002	4 303 988
3925300000	Shutters,blinds (includ venetian blinds)and similar articles and part	49 456	998 250	175 018	2 320 706
3925900000	Oth builders ware of plastics, not elsewhere specified	125 340	2 662 098	511 686	6 119 995
3926100000	Office or school supplies of plastics	147 050	2 174 720	362 321	5 521 796
3926206000	Articles of apparel used for protectionof plastics	4 308	157 964	113 786	1 149 676
3926209000	Oth articles of plastics, including belt	593 503	6 612 857	2 359 815	34 818 627
3926300000	Fittings for furniture, coachworkor the like	146 329	1 991 866	632 290	6 192 798
3926400000	Statuettes & othornamental articles	137 405	1 120 922	358 471	3 801 523
3926901000	Floats for fishing nets, of plastics	30 633	356 688	73 601	935 683
3926902000	Fan & handscreen, frame & handlethereof and parts	86 350	374 959	99 909	1 028 472
3926903200	Plastic moulds with denture prints	0	1 565	0	43 606
3926903900	Oth hygienic, medical & surgical	309 016	3 153 484	3 456 972	38 026 576
3926904100	Police shields, of plastics	0	4 013	0	465 704
3926904200	Protective mask & similar article forused in welding & similar work	43 720	310 723	252 308	6 552 575
3926904400	Life saving cushions for protection ofpersons falling from heght	319	14 903	1 266	64 704
3926904500	Reflected light nails, of plastics	5 632	40 470	106 270	330 444
3926904900	Oth safety & protective devices,	37 303	761 773	454 949	8 555 944
3926905300	Transmission or conveyor belts or beltin	24 868	500 965	315 510	4 641 970
3926905500	Plastic j-hooks & bunch blocks fordetonator	7 885	80 358	24 396	827 083
3926905900	Oth industrial articles, of plastics	571 098	6 554 074	8 636 644	86 257 213
3926906000	Nipple former, breastshell, nipple shield, hand expression furnel	0	84 343	0	329 357
3926907000	Corset busks & similar supports forarticles of appared or clothing	28 868	1 265 455	256 562	2 686 231
3926908000	Cards for jewelleryorsmall objects ofpersonal adornment	116 874	1 930 826	615 392	6 944 219
3926909000	Oth articles of plastics & othmaterial	2 919 134	33 244 811	11 962 838	133 155 185
4001101100	Natural rubber latex,cont ammoni >=0.5% catrige concentrate	783 702	8 043 974	2 008 449	22 749 178
4001101900	Natural rubber latex,cont ammoni >=0.5% processed by other me	17 265	766 241	39 840	2 515 251
4001102100	Natural rubber latex,cont ammoni <0.5% centrifuge concentrate	15	15	1 099	1 099
4001102900	Natural rubber latex,cont ammoni <0.5% processed by other met	40 000	1 160 464	127 600	6 796 606
4001211000	Natural rubber in smoked sheets,rss grade 1	193	394	882	1 052
4001213000	Natural rubber in smoked sheets,rss grade 3	460 000	840 000	1 550 900	3 385 378
4001219000	Natural rubber in oth forms	33 022	197 159	94 139	696 153
4001221000	Tsnr, standard indonesian rubberSIR 3 cv	33 876	667 735	92 755	2 694 854
4001222000	Tsnr, oth standard indonesianrubber	282 240	3 583 306	1 386 493	17 218 034
4001223000	Tsnr, standard malaysiaian rubber	1 736	27 041	7 614	106 128
4001225000	Tsnr, thai tested rubber	0	59	0	462
4001229000	Oth tehcnically specified naturalrubber (TSNR)	184 100	598 785	600 933	2 527 490
4001291000	Air-dried sheet,oth natural rubberin other form	0	15	0	1 087
4001292000	Latex crepe	0	63	0	672
4001294000	Remilled crepe, including flat barkcrepe	0	467 520	0	2 234 923
4001295000	Oth crepe	0	90 000	0	387 000
4001296000	Superior processing rubber	0	4	0	1 937
4001297000	Skim rubber	40 000	166 633	163 200	981 534
4001298000	Scrap (tree,earthorsmoked) & cuplunp	0	1 233	0	8 574
4001299000	Oth natural rubber in oth forms	0	16 761	0	87 361
4001309900	Oth balata,gutta-percha,guayule, chiclesimilar, in other form	6 000	40 638	20 201	152 249
4002110000	Styrene-butadiene rubber (SBR), inlatex form	869 171	13 314 069	1 516 341	26 589 646
4002190000	Carboxylated styrene-butadine rubber(SBR) in other form	10 506 783	112 901 682	33 945 289	365 855 397
4002200000	Butadiene rubber (BR)	5 310 774	72 522 670	20 485 064	288 026 055
4002310000	Isobutene-isoprene (butyl) rubber (IIR)	759 356	13 241 259	3 402 340	58 484 659
4002390000	Halo isobutane-isoprene rubber(CIIR of BIIR)	878 236	8 982 881	4 057 748	39 252 286
4002410000	Chloroprene (chlorobutadiene) rubberin latex form	270 563	1 660 330	1 710 230	4 294 709
4002490000	Chloroprene (chlorobutadiene) rubberin other form	428 265	6 306 413	2 215 252	30 621 206
4002510000	Acrylonitrile-butadiene rubber (NBR),in latex form	1 917 249	11 126 962	3 770 710	26 649 416
4002590000	Acrylonitrile-butadiene rubber (NBR),in other form	481 402	5 343 938	1 740 170	20 944 035
4002601000	Isoprene rubber (IR) in primary forms	23 953	254 364	128 053	1 239 977
4002609000	Isoprene rubber (IR) in other forms	67 866	1 698 464	238 138	7 486 030
4002700000	Ethylene-propylene-non-conjugateddiene rubber (EPDM)	916 585	9 629 571	4 107 176	38 872 176
4002801000	Mixture of natural rubber latex withsyntetic rubber latex	159 060	3 685 205	438 005	9 264 678
4002809000	Oth mixture of natural rubber latex withsyntetic rubber latex	35 321	285 482	104 124	1 480 815
4002911000	Oth synthetic rubber latex & facticederived from oils of poly graft i	69 063	1 344 300	161 433	2 809 305
4002919000	Oil synthetic rubber& factice derivedfrom oils of other latex	63 116	4 867 417	103 704	8 776 969
4002991000	Oth synthetic rubber & factice derivedfrom oils in oth form	36 080	270 385	134 218	1 046 002
4002999000	Oth synthetic rubber latex & facticederived from oils	434 640	3 131 238	1 860 694	15 034 617
4003000000	Reclaimed rubber in primary formsoarin plates, sheets or strips	1 304 658	15 197 809	785 752	10 180 192
4004000000	Waste,paring & scrap of rubber (othhard rubbers)	1 498 497	9 797 580	540 915	5 893 641



**I.3. IMPOR MENURUT KOMODITI / IMPORT BY HS COMMODITY**  
**\*\*\* DESEMBER/DESEMBER 2011 \*\*\***

H S	Uraian Komoditi Commodity Description	Berat Bersih / Net Weight (Kg)		Nilai / Value C.I.F (US\$)	
		Bulan ini Current Month	Kumulatif Cum.Jan. to date	Bulan ini Current Month	Kumulatif Cum.Jan. to date
4012901400	Oth solid tyres,external diameter > 250width<450mm, used of cha	0	53 348	0	238 160
4012901500	Oth solid tyres,external diameter >250,width>450mm, used of cha	10 297	12 030	52 574	62 734
4012901600	Oth solid tyres,external diameter>250mm,of a width > 450 mm	38 306	307 257	154 830	1 213 924
4012901900	Other solid tyres	24 515	319 253	113 803	1 373 403
4012902100	Solid tyres,enternal diameter <100 mm,	0	23	0	1 879
4012902900	Oth cushion tyres	10 934	70 813	52 752	346 475
4012907000	Replaceable tyre treads, width<450mm	118 439	791 185	430 142	2 733 522
4012908000	Tyre flaps	16 483	279 095	25 960	774 938
4012909000	Oth retreaded/used pneumatic,solid/cushion tyres, of rubber	27 928	455 801	97 097	1 017 525
4013101100	Inner tubes,of rubber,used on motor carwidth tyres<450mm	88 397	1 469 269	89 321	3 002 872
4013101900	Inner tubes,of rubber,used on motor carwidth tyres>450mm	0	186 064	0	497 837
4013102100	Inner tubes,of rubber,used on bus/lorriwidth tyres<450mm	6 668	362 293	27 096	908 054
4013102900	Inner tubes,of rubber,used on bus/lorriwidth tyres>450mm	40 806	400 281	17 425	400 274
4013200000	Inner tubes,of rubber,used on bicycles	90 778	1 351 259	160 798	2 226 786
4013901100	Inner tube,of rubber,use on earth movingwidth tyres<450mm	2 214	39 829	13 014	181 015
4013901900	Inner tube,of rubber,use on earth movingwidth tyres>450mm	64 334	117 109	45 504	284 970
4013902000	Inner tube,of rubber,used on motorcycleor motor scooters	164 547	2 487 580	178 028	2 600 571
4013903100	Inner tube,of rubber,used on oth vehicleof chap.87, width tyres<4	0	24 303	0	13 510
4013903900	Inner tube,of rubber,used on oth vehicleof chap.87, width tyres>4	11 050	140 009	12 678	160 252
4013904000	Inner tube,of rubber,used on aircraft	1	1	139	139
4013909100	Oth inner tube,of rubber,suitable forfitting to tyres of width<450m	16 075	175 947	24 442	650 603
4013909900	Oth inner tube,of rubber,suitable forfitting to tyres of width>450m	57 172	716 511	32 048	890 268
4014100000	Sheath contraceptives	83 695	683 421	928 362	9 160 239
4014901000	Teats for feeding bottles & similar kind	4 736	145 729	93 095	1 929 150
4014904000	Stoppers for pharmaceutical use	25 179	403 186	340 942	7 201 291
4014909000	Oth hygienic/pharmaceutical articles,ofvulcanised rubber	6 053	143 159	57 403	1 849 708
4015110000	Gloves, mittens & mitts, surgical	139 732	1 150 536	1 083 869	8 342 276
4015190000	Gloves, mittens & mitts, for otherpurposed	99 637	837 741	581 919	5 138 328
4015900000	Oth article of apparel, clothing accessfor all purposed	14 631	275 148	260 742	2 810 477
4016100000	Oth articles of vulcanised rubber otherof cellular rubber	68 444	509 626	280 092	3 079 971
4016911000	Mats	140 512	1 101 639	285 677	3 374 596
4016919000	Floor coverings	183 236	1 446 849	415 207	2 830 656
4016921000	Eraser tips	63 188	833 202	307 870	2 855 991
4016929000	Other erasers	50 580	594 520	142 578	2 297 712
4016931000	Gaskets, coverings & oth, packing forelectrolytic capacitor	28 633	399 723	716 558	7 791 739
4016939000	Oth gaskets, washers & oth seals	601 039	8 063 562	12 690 867	145 677 765
4016940000	Boat/dock fenders,whether/not inflatable	454 142	1 933 505	1 457 594	7 005 268
4016950000	Oth articles of vulcanised rubber,	85 358	603 181	488 486	3 612 195
4016991100	Oth article of vulcanised rubber,for vhc of heading 87.02-87.05&8	272 408	3 272 672	3 984 440	47 076 102
4016991200	Oth article of vulcanised rubber,forvehicles 87.09,87.13,87.15&87	5 870	91 483	91 554	1 587 222
4016991700	Oth article of vulcanised rubber,forfor bicycles of heading 87.12	0	6 448	0	75 791
4016991900	Oth parts & access for vehicles ofrubber	27 067	1 219 774	431 873	12 442 866
4016992000	Parts & access of rotochutes ofheading 88.04	28	3 119	310	137 878
4016993000	Rubber bands	989 211	7 596 081	993 485	14 694 191
4016995100	Rubber rollers	65 175	1 325 530	419 509	6 009 981
4016995900	Oth article of a kind used in machinery/mechanical/electrical appli	60 397	549 414	1 168 604	12 205 481
4016996000	Rail pad, of rubber	380	56 164	8 237	363 551
4016997000	Structural bearings including bridgebridge bearings, oth than rail p	9 010	309 895	200 800	2 847 008
4016998000	Rubber grommets & rubber cover forautomotive wiring harness	99 715	1 227 582	2 117 937	23 152 801
4016999000	Oth articles of vulcanised rubber foroth purposed	386 286	3 687 045	2 986 293	26 360 189
4017000000	Hard rubber in all form,include waste &scrap, articles of hard rubb	26 865	475 752	554 815	8 543 614
4101200000	Whole hide & skin,weight/skin<8kg(simplydried), 10kg(dry-salt), 1	690 266	9 482 778	349 443	4 524 268
4101500000	Whole hide & skin,of a weight >16 kg	60 880	664 356	65 777	788 543
4101900000	Oth raw hides & skin of bovine/equineanimals	22 300	449 090	16 809	186 209
4102100000	Raw skins of sheep/lambs with wool on	19 007	358 925	22 872	534 112
4102210000	Raw skins of sheep/lambs without wool on, pickled	0	74 580	0	723 398
4102290000	Oth raw skins of sheep/lambs withoutwool on, not pickled	42 556	386 500	10 639	171 364
4103200000	Raw hide & skin of reptiles	0	2 468	0	51 366
4103900000	Raw hide & skin of oth animal	85 403	1 056 677	40 645	623 050
4104110010	Bovine leather,vegetable pre-tannedfull grains, wet state	90 706	1 120 156	400 250	4 142 356
4104110090	Oth tanned/crust hide & skin of bovine,wet state, full grains	603 642	7 968 747	834 289	12 006 083
4104190000	Oth tanned/crust hide & skin of bovine,wet state, not full grains	258 360	5 889 720	1 092 265	20 896 083
4104410000	Crust vegetable (semi-tanned) hide &skins, full grains	176 258	4 347 848	3 389 940	71 501 158
4104490000	Oth crust vegetable (semi-tanned) hide& skin, full grains	332 057	8 870 287	4 105 779	73 286 434
4105100000	Tanned/crust skins of sheep/lamb,without wool on, in the wet stal	31 432	1 547 573	290 102	12 532 087
4105300000	Tanned/crust skins of sheep/lamb,without wool on, in dry state	759 284	826 982	651 495	3 962 604
4106210000	Tanned/crust hide & skin of goat/kid,in the wet state	0	235 529	0	1 447 560
4106220000	Tanned/crust hide & skin of goat/kid,in the dry state	0	8 047	0	276 813
4106320000	Tanned/crust hide & skin of swinein the dry state	0	11 940	0	281 546
4106409000	Oth tanned/crust hide&skin of reptiles	237	2 488	2 345	31 564
4106920000	Oth tanned/crust hide & skin of oth,animals in the dry state	522	13 469	45 949	1 200 052











































**I.3. IMPOR MENURUT KOMODITI / IMPORT BY HS COMMODITY**  
**\*\*\* DESEMBER/DESEMBER 2011 \*\*\***

H S	Uraian Komoditi Commodity Description	Berat Bersih / Net Weight (Kg)		Nilai / Value C.I.F (US\$)	
		Bulan ini Current Month	Kumulatif Cum.Jan. to date	Bulan ini Current Month	Kumulatif Cum.Jan. to date
6814900010	Worked mica & articles of mica, in rolls& pieces, simply cut to sha	2 020	20 110	18 067	123 200
6814900090	Oths worked mica & articles of mica	951	8 192	80 751	606 173
6815101000	Yarn/thread non-electrical articlesgraphite/carbon	6 741	79 650	330 830	3 555 679
6815102000	Bricks, paving slabs, floor tiles, etcnon electrical articles graphite/c	198 001	1 105 987	6 050	355 443
6815109000	Oth non electrical articles graphiteor carbon	10 277	175 788	107 629	1 837 445
6815200000	Articles of peat	6 475	10 886	3 154	18 382
6815910000	Articles of stone, contents magnesite,dolomite/chromite	8 070	852 198	29 079	750 406
6815990000	Oth articles of stone,oth thn contentmagnesite,dolomite/chromite	84 860	410 078	127 727	1 412 857
6901000000	Bricks,blocks,tiles & oth ceramic goodsof siliceous fossil meals/of s	60	2 212	2 729	40 699
6902100000	Goods of siliceous cont by weight,singly/together mg,ca,cr > 50%	2 229 029	24 557 952	2 728 181	21 469 671
6902200000	Goods of siliceous cont by weight,singly/together alumina,silica > 5	880 576	20 132 191	1 482 415	23 820 413
6902900000	Goods of siliceous cont by weight, ofoth metals compound	9 902 250	45 425 181	7 803 066	36 203 573
6903100000	Oth refractory ceramic goods cont byweight, graphite/carbon > 50	17 697	152 658	87 409	1 001 698
6903200000	Oth refractory ceramic goods cont byweight, alumina/silica > 50%	102 830	1 471 677	401 624	4 063 461
6903900000	Oth refractory ceramic goods cont byweight, oth metal compound	571 366	5 944 027	1 978 931	17 801 073
6904100000	Ceramics building bricks	0	523	0	2 782
6904900000	Flooring blocks, support/filler tiles& the like	0	51 254	0	118 877
6905100000	Roofing tiles of ceramic	81 739	925 566	42 718	1 254 120
6905901000	Lining bricks for ball millslining bricks for ball mills	25 835	31 536	37 587	63 976
6905909000	Chimney-pots,cowls,chimney liners, architectural ornaments & oth	0	77 619	0	385 980
6906000000	Ceramic pipes, conduits, guttering,pipefittings.	0	3 011	0	44 313
6907100000	Tile,cube&similar article,whether/notrectangular,circle <7cm	623 040	623 742	146 752	150 280
6907900000	Oth thn tile,cube&similar article,whether/not rectangular,circle<7c	33 846 619	293 859 924	9 696 550	85 790 226
6908100000	Oth thn tile,cube&similar article,whether/not rectangular,circle>=7	0	5 724 360	0	1 561 544
6908901000	Oth thn tile,cube&similar articl,whethr/not rectangular,circle>=7cr	672 353	3 259 629	188 107	916 844
6908909000	Oth tiles	8 163 363	67 558 026	2 519 654	20 886 094
6909110000	Ceramic wares for laboratory, chemicalor oth technical of porcelai	32 680	2 368 456	96 709	4 326 724
6909120000	Ceramic wares having a hardness >= 9the mohs scale	776 803	7 236 049	665 634	7 384 749
6909190000	Oth ceramic wares for laboratory,chemical/oth technical uses	63 753	1 271 953	470 255	5 405 226
6909900000	Ceramic trough,tub,used in agricultureceramic pots, jars for packir	4 918	90 013	28 824	358 837
6910100000	Ceramic sinks, wash basins, wash basinof porcelain/china	1 348 671	10 454 254	1 085 641	9 049 994
6910900000	Ceramic sinks, wash basins, wash basinof oth than porcelain/china	148 999	2 143 014	143 716	2 719 876
6911100000	Tableware & kitchenware of porcelain/china	1 442 349	21 645 631	1 028 609	11 570 202
6911900000	Oth household, toilet articles ofporcelain/china	144	126 270	1 663	139 474
6912000000	Tableware & kitchenware, oth householdtoilet art, oth than porce	106 067	816 847	228 058	1 370 644
6913100000	Statuettes & oth ornamental ceramic art.of porcelain/china	63 814	1 063 832	90 519	1 013 197
6913900000	Statuettes & oth ornamental ceramic art.of oth than porcelain/chi	5 987	276 938	11 761	355 487
6914100000	Oth ceramic articles of porcelain/china	18 492	339 894	18 629	580 451
6914900000	Oth ceramic articles of oth thanporcelain/china	1 131 601	6 406 437	1 620 977	9 730 983
7001000000	Cullet & oth waste & scrap of glass:glass in the mass.	7 958 691	65 747 335	629 333	4 991 436
7002100000	Glass in balls	11 268	44 008	33 618	155 950
7002200000	Glass in rods	0	206 495	0	355 587
7002311000	Fused quartz/oth fused silica forvacuum tubes	351	2 956	13 189	72 379
7002319010	Fused quartz/oth fused silica forenamel glass	402	102 387	1 190	73 077
7002319090	Glass in ball,tube of fused quartz/othfuse silica,oth thn boro silict g	15 238	810 146	121 570	2 024 360
7002329010	Glass having a linear coefficient 0-300celcius for venamel glass	287 131	5 498 330	587 574	10 646 440
7002329090	Glass having a linear coefficient 0-300celc oth thn vacum/boro silic	30 242	281 924	26 702	397 243
7002391000	Oth transparent neutral glass forvacuum tubes	14	2 947	56	18 884
7002399010	Oth transparent neutral glass for enamelglass	0	4 811	0	19 710
7002399090	Oth glass having linear coeff. 0-300coth thn vacum&boro silict glas	1	169 544	142	442 424
7003121000	Optical colored glass, not opticallyworked	0	16 472	0	176 873
7003122000	Non wired sheets,in squares/rectangularshape incl.1,2,3,4 corners	633	361 359	181 631	3 163 845
7003129000	Oth non-wired sheets colored glass	23	135 477	1 668	59 661
7003191000	Optical glass, not optically workedoth colored	0	3	0	14
7003199000	Oth non-wired sheets not colored glassor profiles	810 811	4 490 979	442 690	6 311 397
7003200000	Cast glass and rolled glass,wired sheets	0	16 821	0	31 083
7003300000	Cast glass and rolled glass,profiles	0	2 885	0	13 309
7004201000	Optical drawn,blown glass,not opticallyworked opacified, flashed,	0	15	0	821
7004209000	Optical drawn, blown glass, opticallyworked,flashed,opacified, abs	1 152	15 659	64 099	604 148
7004909000	Oth optical drawn,blown glass,opticallyworked,flashed,opacified, z	576 016	3 824 325	181 527	1 401 817
7005101000	Optical float glass,not optically worked,flashed,opacified, absorber	0	101 160	0	37 049
7005109000	Float glass in sheet, optically workedflashed, opacified, absorbent	62 152	681 956	50 593	620 397
7005211000	Oth non-wired glass, colored, opacifiedoptical glass, not optically v	1 500	265 875	2 614	290 410
7005219000	Oth non-wired glass, colored, opticallyworked, flashed, opacified	218 839	6 801 915	117 931	3 049 166
7005291000	Oth non-wired glass, not colored, notoptically worked	241 667	1 571 237	85 669	581 781
7005299000	Oth non-wired glass, not colored,optically worked	31 600	1 924 608	37 681	1 242 119
7005300000	Float glas&surface ground/polish glas,wired glass	0	36 180	0	60 514
7006001000	Optical glass, not optically workedfor glass of heading 70,03,70,04	0	32 753	0	72 699
7006009000	Optical glass, optically worked forglass of heading 70,03,70,04,70,0	0	2 053 039	0	2 618 304
7007111000	Toughened (tempered) safety glasssuitable for vehicles of chapter	53 073	1 147 940	241 966	6 069 468
7007112000	Toughened (tempered) safety glass suitable for aircraft,spacecraft	174	460	10 200	80 916



**I.3. IMPOR MENURUT KOMODITI / IMPORT BY HS COMMODITY**  
**\*\*\* DESEMBER/DESEMBER 2011 \*\*\***

H S	Uraian Komoditi Commodity Description	Berat Bersih / Net Weight (Kg)		Nilai / Value C.I.F (US\$)	
		Bulan ini Current Month	Kumulatif Cum.Jan. to date	Bulan ini Current Month	Kumulatif Cum.Jan. to date
7103990000	Other precious stones, worked	0	36	0	1 108
7104101000	Piezo-electric quartz, unworked	0	3	0	668
7104102000	Piezo-electric quartz, worked	2 501	15 667	50 143	353 265
7104900000	Other synthetic precious stones,worked	42	19 858	1 886	231 431
7105100000	Dust and powder of diamonds	83	1 257	46 010	463 017
7105900000	Dust & powder of other natural orsynthetic precious/semi preciou	248	524	994	9 581
7106100000	Silver powder	403	38 141	14 783	314 180
7106910000	Silver, unwrought	740	33 869	628 235	15 865 425
7106920000	Silver, semi-manufactured	2 392	24 760	578 756	8 777 181
7107000000	Base metals clad with silver,notfurther worked than semi-manuf.	64	25 690	40 404	1 751 088
7108110000	Gold powder	0	2	0	331
7108121000	Gold in lumps, ingots or cast bars	57	1 157	1 621 684	45 296 130
7108129000	Gold in other unwrought forms :	238	7 617	1 426 203	18 547 736
7108130000	Gold,non monetary,oth semi-manufacturedform	45	1 284	336 108	5 172 428
7109000000	Base metals/silver,clad with gold notfurther worked than semi-ma	0	66	0	576 535
7110111000	Platinum, in lumps, ingots, cast bars,powder or sponge	6	226	12 450	171 725
7110119000	Platinum in oth form, unwrought	0	802	0	6 852
7110190000	Platinum, wrought	0	339	0	60 692
7110212000	Palladum in lumps, ingots, cast bars,powder or sponge	4	232	310	145 098
7110219000	Palladum, unwrouht, in other form	0	1 216	0	8 467
7110319000	Rhodium, unwrouht, in other form	81	86	1 259	1 493
7110411000	Iridium, osmium & ruthenium in lumpsingots,cast bars,powder or :	69	1 112	7 372	45 217
7110419000	Iridium, osmium and ruthenium, inother forms, unwrought	50	15 388	4 214	110 810
7110490000	Iridium, osmium & ruthenium, wrought	61	1 965	1 351	37 576
7111009000	Base metals, clad with platinumsemi-manufactured	0	307	0	56 410
7112999000	Waste & scrap of oth precious metal	3	904	151	22 340
7113111000	Parts of jewellery of silver	0	2 805	0	8 253 213
7113119000	Jewellery of silver	64	2 293	2 311	677 380
7113191000	Parts of jewellery of other preciousmetal	1	1 238	685	20 386
7113199000	Jewellery of other precious metal	961	28 401	14 011	216 664
7113201000	Parts of jewellery of base metal,clad with precious metal	0	2	0	3 164
7113209000	Jewellery of base metal, clad withprecious metal	2	85 951	4	102 091
7114110000	Articles of silversmiths wares ofsilver, whether or not plated or cla	49	237	2 582	58 512
7114190000	Articles of goldsmiths wares ofoth precious metal,	164	191	13 421	16 976
7114200000	Articles of goldsmiths wares ofbase metals, clad with precious met	0	1 744	0	1 939
7115100000	Catalysts of platinum, in the formof wire cloth or grill	2 966	3 517	172 340	202 757
7115901000	Other articles of golds or silver	32 645	362 127	2 355 455	21 670 877
7115902000	Other articles of metal clad with goldor silver	0	31	0	74 866
7115909000	Oth articles of precious metal/of metalclad with precious metal	88	1 307	27 823	196 187
7116200000	Articles of precious/semi-preciousstones(natural/synthetic/recons	0	27	0	33 810
7117111000	Parts cuff-links and studs, of basemetal, whether or not plated	382	3 660	11 410	122 934
7117119000	Cuff-links and studs of base metalwhether/not plated with preciou	1 481	73 711	18 267	451 313
7117191000	Bangles of base metal, whether or notplated with precious metal	743	55 484	12 357	220 295
7117192000	Parts of oth imitation jewelleryof base metal, whether or not plate	12	43 667	312	168 726
7117199000	Other imitation jewellery of base metalwhether or not plated	249 307	4 601 204	921 178	13 258 369
7117901000	Bangles	234	56 487	1 377	264 025
7117902000	Other imitation jewellery	180 091	2 006 423	634 747	8 047 218
7117909000	Parts of imitation jewellery	8 484	166 677	60 417	591 380
7118101000	Silver coin, not being legal tender	0	994	0	5 769
7118109000	Oth coin (not gold coin), not beinglegal tender	4 572	156 380	27 386	643 522
7118909000	Oth coin (oth than gold/silver coin)	0	1 742	0	5 429
7201100000	Non-alloy pig iron cont. by weight0.5% or less of phosphorus	568 754	26 821 780	368 014	12 160 112
7201200000	Non-alloy pig iron cont. by weightmore than 0.5% of phosphorus	0	79 224	0	343 896
7201500000	Alloy pig iron: spiegeleisen	9 979 880	27 030 506	5 369 173	14 624 263
7202110000	Ferro-manganese, cont. by weight morethan 2% of carbon	164 461	6 574 976	179 040	8 955 267
7202190000	Ferro-manganese, cont. by weight <=than 2% of carbon	450 427	5 938 800	556 188	8 119 624
7202210000	Ferro-silicon, cont. by weight morethan 55% of silicon	1 478 268	15 931 128	2 064 545	24 634 885
7202290000	Ferro-silicon, cont. by weight <=than 55% of silicon	279 177	3 046 782	835 426	7 800 412
7202300000	Ferro-silico-manganese	1 420 000	19 197 087	1 616 645	22 707 532
7202410000	Ferro-chromium, cont. by weight morethan 4% of carbon	99 054	1 289 920	187 439	2 634 234
7202490000	Ferro-chromium, cont. by weight <=than 4% of carbon	76	169 018	273	515 630
7202600000	Ferro-nickel	86	46 998	2 062	1 126 563
7202700000	Ferro-molybdenum	15 323	278 302	303 394	5 449 662
7202800000	Ferro-tungsten & ferro-silico-tungsten	0	871	0	11 614
7202910000	Ferro-titanium and ferro-silico-titanium	4 000	85 064	28 378	602 822
7202920000	Ferro-vanadium	4 000	97 872	98 933	2 265 796
7202930000	Ferro-niobium	0	126 833	0	3 622 218
7202990000	Other ferro-alloys	245 289	2 750 751	702 313	7 659 114
7203100000	Ferrous products obtained by directreduction of iron ore	98	177 975 800	931	83 516 695
7203900000	Other ferrous products	8 951	34 717	51 164	203 847
7204100000	Waste and scrap of cast iron	134 494	10 482 885	66 690	4 931 024



















**I.3. IMPOR MENURUT KOMODITI / IMPORT BY HS COMMODITY**  
**\*\*\* DESEMBER/DESEMBER 2011 \*\*\***

H S	Uraian Komoditi Commodity Description	Berat Bersih / Net Weight (Kg)		Nilai / Value C.I.F (US\$)	
		Bulan ini Current Month	Kumulatif Cum.Jan. to date	Bulan ini Current Month	Kumulatif Cum.Jan. to date
7612901000	Aluminium casks, drums, cans, boxes and seamless containers for f	7	32 925	43	351 775
7612909000	Oth.aluminium casks,drums,cans, boxes& containers, for any mate	659 387	5 496 725	3 815 428	30 445 936
7613000000	Aluminium containers for compressed or liquified gas	25 761	150 525	446 623	2 260 652
7614101100	Cable with steel core of circular cross section not exceeding 500 m	1 009 828	9 794 587	2 640 686	23 713 419
7614101200	Cable with steel core of circular cross section > 500 mm but < 1,000 m	0	114	0	4 372
7614101900	Other cable with steel core	145 299	435 873	301 008	2 241 244
7614109000	Other stranded wire with steel core	24 449	1 471 844	33 824	3 787 973
7614901100	Cable without steel core of circular cross section not exceeding 500	1 354	135 840	41 121	493 495
7614901200	Cable without steel core of circular cross section > 500 mm but < 6	0	55 985	0	481 563
7614901900	Other cable without steel core	673	18 844	9 558	551 463
7614909000	Other stranded wire without steel core	78 402	1 250 132	215 125	5 034 675
7615110000	Pot scourers and scouring or polishing pads, gloves and the like of	878	14 787	4 935	51 259
7615190000	Oth table, kitchen/oth household articles & parts thereof of alumin	560 499	4 569 586	2 097 445	17 489 456
7615201000	Bedpans, urinals (portable type) and chamber	0	633	0	50 036
7615209000	Other sanitary ware and parts thereof of aluminium	13 711	142 584	41 049	391 293
7616101000	Nails of aluminium	22 625	170 077	76 828	448 424
7616102000	Staples and hooks of aluminium	33 812	389 428	185 289	2 399 052
7616109000	Tacks, rivets, cotters, cotter pins and washers of aluminium	41 308	699 006	376 819	7 274 760
7616910000	Other cloth, grill, netting and fencing, of aluminium wire	88 074	1 274 436	92 617	2 543 078
7616992000	Ferrules for use in the manufacture of pencils	1 985	74 063	7 702	804 068
7616993000	Alum. slugs, round, of such dim. that the thick's > one tenth of the di	240 865	1 891 443	403 197	4 782 427
7616994000	Bobbins, spools, reels and similar supports for textile yarn	41 996	319 298	96 785	868 786
7616996000	Latex spouts and latex cups	923	1 853	22 151	43 755
7616999010	Venetian blinds	25 748	79 400	175 885	513 673
7616999090	Other articles of aluminium	352 768	4 504 599	3 038 941	36 726 539
7801100000	Refined lead	4 200 354	56 392 522	8 799 483	142 702 226
7801910000	Oth unwrought lead & containing by weight antimony as the principal c	1 144 953	30 011 761	2 332 529	69 629 598
7801991000	Oth unwrought lead & containing by weight unrefined	511 090	9 186 355	992 669	21 605 563
7801999000	Oth unwrought lead & containing by weight	427 598	3 430 787	1 043 695	9 808 324
7804110000	Sheets, strip and foil of a thickness < 0,2 mm	1 060	24 205	13 830	142 483
7804190010	Lead embossed, cut to shape, perforated, coated, printed, backed, rei	14 321	68 083	105 167	1 535 765
7804190090	Oth. lead plates, sheets, strip and foil, lead	6 464	627 366	113 359	5 360 613
7804200000	Powders and flakes	500	75 505	4 408	51 953
7806002000	Other articles of lead, bars, rods, profiles and wire	274	60 229	14 293	1 248 025
7806003000	Other articles of lead, tubes, pipes and tube or pipe fittings (for	310 026	2 236 496	449 028	3 247 645
7806009010	Lead wool, washers, electro-plating anodes	2 226	24 770	17 700	2 531 818
7806009090	Other articles of lead	5 980	47 179	144 895	817 579
7901110000	Zinc not alloyed containing by weight 99.99% or more of zinc	5 255 333	66 694 445	10 437 509	153 439 544
7901120000	Zinc not alloyed containing by weight < 99.99% of zinc	2 961 691	39 006 473	5 900 262	90 795 799
7901200000	Zinc alloys	1 392 431	16 361 526	2 689 701	38 345 508
7903100000	Zinc dust	58 705	1 156 141	161 158	3 412 196
7903900000	Zinc powders and flakes	123 135	1 660 070	457 523	6 457 100
7904000010	Zinc wire, bars, rods, not surface treated	21 522	217 334	30 930	504 008
7904000090	Zinc profiles	16 695	85 153	40 036	667 894
7905001010	Zinc plates, sheets, strip not surface treated	576 010	3 411 909	696 905	5 225 038
7905001020	Zinc plates, sheets, strip surface treated	20 519	1 116 020	7 187	505 249
7905002010	Zinc foil not surface treated	10 276	234 933	12 576	268 305
7905002090	Zinc foil surface treated	3 461	14 461	6 944	19 418
7907003000	Gutters, roof capping, skylight frames & oth fabricated building coi	278 415	1 956 018	864 659	2 342 456
7907004000	Zinc tubes, pipes, tube, pipe fittings (couplings, elbows, sleeves)	5 910	234 432	62 020	535 117
7907009010	Electro-plating anodes; stencil plates	165 731	2 252 184	403 864	6 569 336
7907009020	Domestic articles and parts thereof	2	172 749	58	406 189
7907009090	Oth articles of zinc oth than domestic	209 304	1 913 303	585 577	6 247 958
8001100000	Tin, not alloyed	22 028	1 159 610	518 731	2 963 532
8001200000	Tin alloys	21 858	298 204	669 218	10 109 516
8002000000	Tin waste and scrap.	0	1 000	0	498
8003000000	Tin bars, rods, profiles and wire.	45 979	620 624	822 247	13 330 460
8007002000	Other articles of tin, sheets and strip, plates, thickness > 0,2mm	103 153	7 209 014	540 893	10 730 824
8007003000	Tin-foil (whether or not printed or backper), thick < 0,2 mm, powde	418	5 952	7 211	43 610
8007004000	Tin-tubes, pipes and tube or pipe fittings (for example, couplings, elb	1	1 435	921	53 363
8007009010	article of tin, collapsible tubes for dentifrices, colours, and the like,	0	45	0	1 154
8007009090	Other articles of tin	42 292	247 813	165 594	981 064
8101100000	Tungsten (wolfram) powders	483	25 919	19 126	1 249 014
8101940000	Unwrought tungsten, including bars and rods obtained simply by si	29	1 821	5 044	495 383
8101960000	Tungsten wire	3 656	91 973	137 052	3 018 329
8101990010	Tungsten bar & rods, oth than those obtained simply by sintering, profiles	68	1 585	17 273	153 129
8101990090	Other tungsten (wolfram)	350	6 783	46 059	444 448
8102100000	Molybdenum powders	0	1 613	0	54 045
8102940000	Unwrought molybdenum, including bars and rods obtained simply	0	49	0	280
8102950000	Molybdenum bar & rods, o. than those obt'd simp. by sintering, profil	7	1 081	1 625	77 694
8102960000	Molybdenum wire	2 884	22 882	83 912	805 175

**I.3. IMPOR MENURUT KOMODITI / IMPORT BY HS COMMODITY**  
**\*\*\* DESEMBER/DESEMBER 2011 \*\*\***

HS	Uraian Komoditi Commodity Description	Berat Bersih / Net Weight (Kg)		Nilai / Value C.I.F (US\$)	
		Bulan ini Current Month	Kumulatif Cum.Jan. to date	Bulan ini Current Month	Kumulatif Cum.Jan. to date
8102990000	Other molybdenum	2	108	9 260	16 768
8103200000	Unwrought tantalum, including bars and rods obt'd simp.by sinterir	24 970	105 042	4 857 401	19 350 033
8103900000	Other tantalum	823	1 265	31 533	42 895
8104110000	Unwrought magnesium containing at least 99.8 % by weight of mag	276 192	2 506 677	843 752	8 097 882
8104190000	Other unwrought magnesium	3 238	87 666	4 664	255 949
8104300000	Magnesium raspings, turnings & granules, graded according to size;	500	82 175	21 000	667 947
8104900000	Other magnesium	7 373	52 395	31 473	180 537
8105201000	Unwrought cobalt	50	20 050	4 250	762 094
8105209000	Mattes cobalt; cobalt powders	0	44 653	0	1 402 210
8105900000	Other cobalt mattes	913	10 478	51 174	695 771
8106009000	Other bismut	4 807	12 339	128 231	323 599
8107200000	Unwrought cadmium, powders	0	12	0	3 453
8107900000	Other cadmium	6	1 347	1 206	10 015
8108200000	Unwrought titanium; powders	2 446	12 247	10 600	41 210
8108300000	Titanium waste and scrap	0	5	0	27
8108900000	Other titanium	52 090	405 289	1 829 018	13 113 811
8109200000	Unwrought zirconium; powders	1 366	8 964	2 620	35 670
8109900000	Other zirconium	60 088	109 236	44 012	156 740
8110100000	Unwrought antimony; powders	20 000	292 861	266 000	4 284 458
8110900000	Other antimony	20 538	77 270	194 084	709 221
8111000000	Manganese and articles thereof, includewaste and scrap.	0	38 450	0	132 905
8112120000	Unwrought beryllium; powders	0	6 352	0	75 025
8112190000	Other beryllium	3 505	15 119	106 108	597 433
8112210000	Unwrought chromium; powders	12 777	68 995	158 136	754 740
8112290000	Other Chromium	162	3 411	3 727	114 543
8112990000	Other thallium	0	156	0	2 840
8113000000	Cermets and articles thereof, including waste	1	3	19	4 996
8201100000	Spades and shovels	286	99 348	999	143 731
8201200000	Forks	0	11 536	0	155 488
8201301000	Hoes (mamooties) and rakes	26 236	204 384	36 662	187 007
8201309000	Mattocks and picks	1 657	31 413	2 764	52 146
8201400000	Axes, bill hooks and similar hewing tool	67	17 439	902	40 027
8201500000	Secateurs & similar one-handed pruners and shears (including pou	8 838	112 467	30 327	251 144
8201600000	Hedge shears, two-handed pruning shears and similar two handed	0	3 616	0	6 985
8201900000	Other hand tools of a kind used in agriculture, horticulture or fores	114	24 583	314	126 875
8202100000	Hand saws	177 993	2 228 364	241 926	3 472 132
8202200000	Band saw blades	77 131	1 072 423	389 211	5 556 562
8202310000	Circular saw blades with working part of steel	15 933	201 700	98 654	1 207 916
8202390000	Other circular saw blades, including parts	108 260	1 184 169	254 959	3 122 812
8202400000	Chain saw blades	92 388	1 145 613	262 594	3 508 978
8202910000	Straight saw blades for working metal	25 534	133 249	38 529	269 756
8202991000	Straight saw blades	9 596	89 934	39 388	757 449
8202999000	Other saw blades	52 290	973 696	143 172	3 902 468
8203100000	Files, rasps and similar tools	63 451	925 879	136 526	3 248 345
8203200000	Pliers (including cutting pliers), pincers, tweezers and similar tools	445 126	4 565 469	909 773	9 415 542
8203300000	Metal cutting shears and similar tools	37 680	659 574	231 002	2 532 751
8203400000	Pipe-cutters, bolt croppers, perforating punches, and similar tools	85 905	699 122	209 081	2 126 087
8204110000	Hand operated spanners and wrenches non - adjustable	498 903	5 893 315	1 196 998	12 051 760
8204120000	Hand operated spanners and wrenches adjustable	308 830	3 307 507	1 300 414	10 378 300
8204200000	Interchangeable spanner sockets, with or without handles	235 611	1 831 147	722 563	6 455 615
8205100000	Drilling, threading or tapping tools	48 600	711 570	334 455	4 223 108
8205200000	Hammers and sledge hammers	651 434	6 432 201	739 311	8 837 334
8205300000	Planes, chisels, gouges and similar cutting	191 437	1 673 865	274 948	2 402 455
8205400000	Screwdrivers	191 479	3 079 487	511 195	6 238 475
8205511000	Flat irons	11	5 591	168	23 871
8205519000	Other household tools	6 449	81 491	44 767	802 935
8205590000	Other hand tools, other than household tools	510 016	5 003 479	1 486 659	15 700 281
8205600000	Blow lamps	38	11 642	930	21 430
8205700000	Vices, clamps and the like	160 597	2 378 074	634 106	8 735 976
8205800000	Anvils; portable forges; hand-/pedal-op'ted grinding wheels with fi	6 700	77 115	71 203	779 156
8205900000	Sets of articles of two or more of the foregoing subheadings	41 868	693 804	253 141	3 620 940
8206000000	Tools of two or more of the headings 82.02 to 82.05 put up in sets for	150 339	1 908 049	687 354	11 047 709
8207130000	Rock drilling or earth boring tools with working part of cermets	10 867	150 660	473 365	4 821 513
8207190000	Other rock drilling or earth boring tools, including parts	127 494	3 262 374	6 447 625	53 287 820
8207200000	Dies for drawing or extruding metal	45 940	933 866	5 557 231	61 810 482
8207300000	Tools for pressing, stamping or punching	981 195	3 954 025	15 076 133	68 708 814
8207400000	Tools for tapping or threading	48 325	326 288	1 273 417	13 122 580
8207500000	Tools for drilling, other than for rock drilling	153 643	1 493 832	2 620 204	20 191 404
8207600000	Tools for boring or broaching	3 415	218 174	345 535	6 759 811
8207700000	Tools for milling	18 994	234 634	780 785	7 495 562
8207800000	Tools for turning	19 215	327 901	651 971	11 267 975

































































**I.3. IMPOR MENURUT KOMODITI / IMPORT BY HS COMMODITY**  
**\*\*\* DESEMBER/DESEMBER 2011 \*\*\***

H S	Uraian Komoditi Commodity Description	Berat Bersih / Net Weight (Kg)		Nilai / Value C.I.F (US\$)	
		Bulan ini Current Month	Kumulatif Cum.Jan. to date	Bulan ini Current Month	Kumulatif Cum.Jan. to date
8906901000	Lifeboats oth than rowing boats, othvessels of displacement <= 30	0	170 904	0	14 726 769
8906909000	Lifeboats oth than rowing boats, othvessels of displacement > 30 t	6 513	3 424 690	57 907	46 159 505
8907100000	Floating structures, inflatable rafts	40 722	367 243	352 293	3 496 607
8907901000	Buoys	21 790	274 951	190 935	2 167 583
8907909000	Other floating structures	137 337	2 368 187	975 552	15 875 483
8908000000	Articles of headings 89.01-89.06imported for breaking up	0	77 055	0	223 649
9001101000	Optical fibres,optical fibre bundles&cables for telecom.&oth electr	11 919	6 650 476	1 172 289	18 021 377
9001109000	Optical fibres, optical fibrebundles&cables for other purpose	2 392	194 401	121 887	2 697 771
9001200000	Sheets&plates of polarising material	328	49 136	1 826	189 871
9001300000	Contact lenses	93 952	860 990	6 241 779	68 908 047
9001400000	Spectacle lenses of glass	34	9 423	7 855	92 642
9001500000	Spectacle lenses of other materials	12 426	99 848	309 594	4 910 230
9001901000	Lenses & optic elements for photograpor cinematographic camera	16 797	127 166	2 099 969	15 443 278
9001909010	Lenses & prisms forlighthouses/beacons	132	1 744	3 523	118 265
9001909090	Oth elements of glass not opticallyworked	7 798	108 824	1 418 627	20 840 118
9002111000	Objective lenses for cinematographicprojector	10	3 289	893	20 234
9002119000	Objective lenses for cameras & otherprojector	12 240	81 446	485 825	2 809 808
9002190000	Objective lenses for oth instruments& apparatus	3 038	32 275	153 844	1 071 904
9002201000	Filters for cinematographic projectors	0	38	0	613
9002202000	Filters for cinematographic cameras,photographic cameras & oth p	0	22 262	0	266 772
9002203000	Filters for telescopes/microscopes	71	2 259	4 859	149 822
9002209000	Filters for oth instruments&apparatus	42 882	454 155	72 831	1 243 272
9002901000	Lenses&prisms for lighthouses/beacons	18	1 308	1 621	7 848
9002902000	Lenses&prisms for cinematographicprojectors	0	1	0	325
9002903000	Lenses&prisms for cinematographic cam.photographic cameras&c	153	4 154	49 735	433 480
9002904000	Lenses&prisms for medical&surgicalinstruments	5	60	173	2 088
9002909000	Lenses&prisms for oth instruments	2 660	51 133	470 183	3 941 910
9003110000	Frames&mountings for spectacles,goggles of plastics	110	13 735	15 041	339 299
9003190000	Frames&mountings for spectacles,goggles of other materials	14 345	181 428	158 014	2 473 950
9003900000	Parts of frames&mountings forspectacles, goggles&the like	13 392	132 129	2 602 210	5 162 606
9004100000	Sunglasses	70 903	830 126	867 137	9 125 980
9004901000	Corrective spectacles	35 729	497 733	276 064	4 040 956
9004902000	Corrective goggles	72	2 871	144	9 999
9004905000	Protective goggles	2 709	18 688	19 337	200 965
9004909000	Other spectacles & goggles	136 424	1 664 729	621 431	7 664 168
9005100000	Binoculars	3 582	60 505	8 599	2 246 610
9005801000	Astronomical instrumens, excludinginstruments for radio-astronor	15 045	34 404	62 202	146 178
9005809000	Monoculars & oth optical telescopes	4 894	96 298	45 729	6 686 066
9005901000	Parts&accessories (incl mountings) forastron.cal instr.ex.instrum.f	0	67	0	801
9005909000	Parts&accessories (include mountings)for oth optical telescopes	190	6 323	561 437	2 564 479
9006101000	Laser photo plotters	0	5 838	0	39 652
9006109000	Oth cameras of a kind used forpreparing printing plates/cylinders	0	405	0	154 417
9006300000	Cameras specially design for underwater use for aerial survey, mex	1 604	3 176	1 683 167	3 058 617
9006400000	Instant print cameras	483	7 629	46 140	233 508
9006510000	Oth cameras with a slr, for roll filmof a width <= 35 mm	0	277	0	3 690
9006520090	Other cameras for roll film of a width> 35 mm	33 880	364 402	174 673	2 767 950
9006530010	Cameras of a kind used for rec. doc onmicrofilm, microfiche	1	4	183	625
9006530090	Cameras of oth. a kind used for rec.doc on microfilm, microfiche	122	214	4 139	11 620
9006591000	Lasers photo plotters/imagesetterswith raster image processor	0	6 888	0	322 845
9006599010	Camr. of a kind used for recording doc.on mic.film, microfiche/oth	0	78	0	3 809
9006599090	Other camera for recording documenton mic.film, microfiche/oth	121	4 762	224 364	602 805
9006610000	Discharge lamp ("electronic") flashlight	0	38 974	0	94 411
9006690000	Oth photographic flashlight apparatus& flashbulbs	2 811	33 079	19 842	163 037
9006911000	Parts & accessories for laser photoplotters of subhd 9006.10.10	0	2 620	0	12 725
9006913000	Parts & accessories for cameras ofsubhead. 9006.40.00 to 9006.53	8 935	128 637	55 757	628 051
9006919000	Other parts & accessories for cameras	47	26 255	1 282	167 306
9006991000	Parts & accessories for photographicflash-light apparatus	2 110	29 963	7 552	3 423 908
9006999000	Parts & accessories not for photograpflash-light apparatus	26 153	46 490	50 413	1 015 591
9007110000	Cinematographic cameras for film ofwidth <16 mm/for double-8 n	0	20	0	1 027
9007190000	Other cinematographic cameras	149	24 281	72 572	593 571
9007201000	Projectors for film of <16 mm in width	2 913	17 642	8 886	61 751
9007209000	Oth projectors whether/not incorp.sound recording/reproducing a	29 587	98 934	5 864 518	18 785 297
9007910000	Parts and accessories for cameras	3 594	117 112	109 330	1 713 259
9007920000	Parts and accessories for projectors	6 781	88 166	811 502	8 875 328
9008100000	Slide projectors, oth thancinematographic	0	5 055	0	23 966
9008200000	Microfilm, microfiche/oth m. readers,whether/not capable of proc	2	2	1 661	1 661
9008300000	Other image projectors	85 980	789 083	255 030	3 663 964
9008401000	Photogr.enlargers&reducers (oth thanc.graphic) use in the print in	10	10	1 630	1 630
9008409000	Other photographic enlargers andreducers (other than cinemato	9	7 120	808	39 334
9008901000	Parts and accessories of the goods ofsubheading 9008.20.00	0	1 021	0	3 000
9008909000	Parts and accessories of other imageprojectors	302	6 899	16 276	173 776

**I.3. IMPOR MENURUT KOMODITI / IMPORT BY HS COMMODITY**  
**\*\*\* DESEMBER/DESEMBER 2011 \*\*\***

HS	Uraian Komoditi <i>Commodity Description</i>	Berat Bersih / <i>Net Weight</i> (Kg)		Nilai / <i>Value C.I.F</i> (US\$)	
		Bulan ini <i>Current Month</i>	Kumulatif <i>Cum.Jan. to date</i>	Bulan ini <i>Current Month</i>	Kumulatif <i>Cum.Jan. to date</i>
9010100000	Apparatus and equipment for automatically developing x-ray film	10 750	108 573	302 975	1 711 383
9010501000	App. for the projec./drawing of circ.patt.on sensit.substrates for m	43	9 077	490	310 879
9010509000	Oth app&equip for p.grap (including cinematographic); negatoscop	300	885	11 504	90 653
9010600000	Projection screens of 300 inches or more	203 990	1 075 021	695 411	3 791 640
9010901000	Parts&acc. for projection screens,/for articles of subheading 9010.	61	3 661	345	12 823
9010903000	Parts&acc.of app for the projection/drawing of circuit patt. of PCB	439	787	31 049	37 765
9010909000	Parts & acc.of oth apparatus&equip for photographic laboratories	2 478	209 389	36 431	2 905 493
9011100000	Stereoscopic microscopes	9 969	46 171	865 417	4 407 829
9011200000	Other microscopes, for photomicrographic cinematography/mi	13 679	68 514	54 861	1 329 040
9011800000	Other microscopes	13 985	124 359	1 646 598	6 532 302
9011900000	Parts and accessories of stereoscopic microscope	84	921	66 415	158 827
9012100000	Microscopes oth than optical microscopediffraction apparatus	3 845	25 498	580 425	1 418 868
9012900000	Parts and accessories for microscope	97	679	82 753	131 312
9013100000	Telescopic sights for fitting to armsperiscopes; telescopes design t	0	788	0	203 502
9013200000	Lasers, other than laser diodes	111	8 484	14 822	816 404
9013801000	Optical error verifications&repairapp.for PCB/PWBs&PCAs	328	2 061	13 350	61 460
9013802000	Liquid crystal devices	30 992	167 677	1 754 191	10 579 077
9013809000	Other devices, appliances&instruments of other optical appliances	13 410	134 796	1 247 255	13 901 943
9013901000	Parts & accessories of goods of subheading 9013.20.00	20	2 604	776	119 610
9013903000	Parts & acc.of goods of sub head.9013.10.00/9013.80.00	0	994	0	20 741
9013904000	Parts&acc.of optic error verification&repair app for PCB/PWBs&PC	0	15	0	224
9013909000	Parts&accessories of other goods of subheading 90.13	39	31 089	16 121	1 490 305
9014100000	Direction finding compasses	8 126	150 839	30 421	949 215
9014200000	Instrum.&appl.for aeronautical/spacenavigation (other than comp	163	5 595	226 182	2 498 385
9014801000	Navig'nal instrum.&appl.used on ships,work with an automatic dat	8 812	40 422	216 732	893 917
9014809000	Other navigational instruments&appliances	15 974	94 486	986 355	10 629 963
9014901000	Parts&acc.of ships navig'nal instrumwork with an automatic data p	1 200	16 650	780 247	5 687 724
9014909000	Parts&accessories of oth navigational instruments&appliances	75 764	214 567	220 698	1 568 823
9015101000	Rangefinders used in photography&cinematography	12	201	1 114	2 945
9015109000	Other rangefinders	9 131	59 463	49 807	15 503 839
9015200000	Theodolites and tachymeters(tacheometers)	6 718	72 991	309 009	1 244 675
9015300000	Levels [measuring higher of ground]	13 883	135 340	58 313	453 101
9015400000	Photogrammetrical surveying instruments & appliances	38 767	170 070	1 156 605	2 346 926
9015801000	Radio sonde and radio wind apparatus	0	11 350	0	204 126
9015809000	Other instruments&appliances for surveying	102 880	651 984	3 836 971	41 994 128
9015900000	Parts&accessories of surveying instruments and appliances	73 946	1 308 245	5 626 040	79 248 280
9016001000	Balances of a sens'vity of 5cg/better,w/without their weights, elec	17 760	155 495	124 964	5 286 803
9016009000	Balances of a sens'vity of 5cg/better,w/without their weights,not e	41 574	422 905	115 369	2 066 289
9017101000	Plotters whether i/o units of hd 84.71 or drawing/drafting of head	356	28 108	8 073	396 153
9017109000	Other drafting tables & machines,whether/not automatic	22 359	293 224	341 971	2 911 213
9017201000	Rulers	19 224	363 515	35 155	764 253
9017203000	App.for the project/drawing of circ.patt.on sens'zed subs's for mfc	1 931	46 593	8 769	125 282
9017204000	Photo plotters for the manufacture of PCB/PWBs	0	9	0	1 159
9017205000	Plotters whether i/o units of h 84.71/drawing/drafting machines o	0	514	0	39 703
9017209000	Other drawing, marking-out/mathematical calculating instruments	14 876	758 757	168 430	2 192 386
9017300000	Micrometers, callipers and gauges	49 805	506 532	1 257 149	14 371 515
9017800000	Other instruments micrometers callipers&gauges	364 982	4 056 605	1 827 583	12 676 000
9017902000	Parts&acc.of app.for the project/drwg of circ.patt.on sens.sub's tes	0	1 117	0	148 914
9017903000	Parts&acc.of photo plotters for the manufac. of PCB/PWBs	1	764	33	93 849
9017904000	Parts&acc.incl.PCA of plotters whether i/o units of head 84.71/of h	0	841	0	74 549
9017909000	Parts and accessories of other instruments	1 754	81 682	38 357	1 570 761
9018110000	Electro-cardiographs	3 386	31 245	283 519	2 183 759
9018120000	Ultrasonic scanning apparatus	6 199	72 466	1 056 810	11 898 979
9018130000	Magnetic resonance imaging apparatus	110 584	342 373	2 312 792	9 581 052
9018140000	Scintigraphic apparatus	0	5 598	0	592 056
9018190000	Other electro-diagnostic apparatus	62 607	564 092	4 872 090	50 633 906
9018200000	Ultra-violet/infra-red ray apparatus	4 175	48 782	19 998	328 768
9018311000	Disposable syringes	131 116	1 187 136	935 065	8 886 397
9018319000	Other syringes, with/without needles	32 423	501 954	806 354	7 668 738
9018320000	Tubular metal needles and needles for sutures	32 677	547 131	467 877	5 881 409
9018391000	Oth. catheters	62 143	450 348	744 942	6 705 196
9018392000	Oth.tubular metal needles and needles for sutures	20 664	186 870	340 929	2 649 497
9018399000	Other instruments and appliances, used in dental science	94 266	4 229 681	1 730 762	30 754 994
9018410000	Dental drill eng.,whether/not comb.on a single bs with oth dental i	25	61	18 422	19 954
9018490000	Oth.dental drill eng.,whether/not comb.on a single bs with oth der	408	45 192	22 106	589 273
9018500000	Other ophthalmic instruments&appliances	8 930	78 680	2 028 892	7 647 813
9018902000	Intravenous administration set (adult)	48 151	422 970	498 351	5 799 489
9018903000	Electronic instruments and appliances	236 717	503 087	2 041 616	11 703 795
9018909000	Other instruments&appliances in medical	667 458	6 848 685	10 083 854	67 466 009
9019101000	Electr. mechano-therapy appl.massag apparatus	46 538	322 034	421 142	3 179 496
9019109000	Oth. electr. mechano-therapy appl.massag app.	19 337	401 104	166 783	2 680 193

I.3. IMPOR MENURUT KOMODITI / IMPORT BY HS COMMODITY  
 \*\*\* DESEMBER/DESEMBER 2011 \*\*\*

HS	Uraian Komoditi Commodity Description	Berat Bersih / Net Weight (Kg)		Nilai / Value C.I.F (US\$)	
		Bulan ini Current Month	Kumulatif Cum.Jan. to date	Bulan ini Current Month	Kumulatif Cum.Jan. to date
9019200000	Ozone therapy, oxygen therapy, aerosol therapy, artificial respirator	47 414	356 139	2 193 124	13 386 293
9020000000	Oth breathing appl.& gas masks, excl. protec. masks having neith. m	20 483	202 271	733 521	6 179 894
9021100000	Orthopaedic/fracture appliances	16 587	117 122	124 582	1 411 740
9021210000	Artificial teeth	595	12 540	84 789	130 608
9021290000	Other artificial teeth	0	561	0	3 073
9021310000	Artificial joints	0	33	0	159
9021390000	Other artificial joints	0	34	0	34 260
9021400000	Hearing aids, excluding parts and accessories	0	3 355	0	8 433 678
9021500000	Pacemakers for stimulating heart muscles, excluding parts & access	2 913	5 708	1 282 396	2 100 396
9021900000	Oth appl. which are worn/carried/implanted in the body, to comp'te fr	2 523	162 836	258 175	70 394 104
9022120000	Computed tomography apparatus	31 829	194 798	3 323 694	22 401 398
9022130000	Oth. computed tomography apparatus for dental use	4 336	13 875	212 945	861 134
9022140000	Oth. computed tomography apparatus for medical, surgical/veterin	145 465	456 168	9 118 488	33 447 875
9022191000	X-ray app for the physical inspection of solder joints on PCB/PWB a	54 318	100 186	830 573	2 926 167
9022199000	X-ray apparatus for other uses	21 306	145 366	1 157 061	5 846 459
9022210000	Alpha, beta/gamma radiations app for medic. surgical, dental/veterin	7 512	21 151	144 238	430 608
9022290000	Alpha, beta/gamma radiations apparatus for other uses	5 738	20 153	756 783	5 255 428
9022300000	X-ray tubes for medical, surgical, veterinary uses	0	4 146	0	1 289 492
9022901000	Parts & acc. of x-ray app f the physical inspect. of solder joints on PCA:	4 711	11 758	833 857	2 870 489
9022909000	Parts & accessories for other x-ray, alpha, beta/gamma radiations a	12 959	77 947	708 601	3 255 425
9023000000	Instrum. app. & models, for demonstra'nal purp. (exam. in education.	88 524	586 130	5 707 827	28 165 281
9024101000	Machines and appliances for testing metals, electrically operated	21 419	250 811	1 168 967	8 260 594
9024109000	Machines and appliances for testing metals, non-electrically operat	102 565	190 375	397 300	3 317 442
9024801000	Machines & appliances for testing other material, electrically oper	26 359	164 531	1 573 640	10 540 931
9024809000	Machines & appliances for testing other material, non-electrically o	14 394	140 610	754 140	6 197 131
9024901000	Parts & acc. for elec. operated machines and appliances for testing r	2 344	56 791	152 139	3 040 125
9024902000	Parts & acc. for non-elect'ly operated machines & appl. for testing m	1 065	15 483	109 608	372 982
9025110000	Thermometers & pyrometers not combined with oth instruments, li	8 153	89 448	188 233	1 229 131
9025191000	Thermometers & pyrometers not combined with oth instruments, e	7 500	192 834	260 450	5 223 216
9025192000	Thermometers & pyrometers not combined with oth instruments, n	1 026	35 267	60 628	764 896
9025801000	Temperature gauges for motor vehicles	1 922	27 714	20 502	386 120
9025802000	Oth. temperature gauges for motor vehic. electrical	20 793	218 189	291 732	3 020 334
9025803000	Oth. temperature gauges for motor vehic. non electrical	18 660	185 001	101 772	795 024
9025901000	Parts and accessories for electrically operated instruments	4 840	196 992	101 842	2 835 465
9025902000	Parts & accessories for non-electrically operated instruments	1 200	30 889	20 209	534 226
9026101000	Level gauges for motor vehicles electrically operated	25 218	157 851	418 483	2 908 940
9026102000	Level gauges for motor vehicles not electrically operated	17 229	141 523	251 328	1 927 778
9026103000	Oth measur/checking the flow/level of liquids instrum., elec. opt	35 883	484 406	1 568 783	23 756 161
9026109000	Oth measur/checking the flow/level of liquids instrum., not elec. op	83 861	381 394	2 312 251	10 180 862
9026201000	Pressure gauges for motor vehicles, electrically operated	13 700	291 115	352 339	8 036 026
9026202000	Pressure gauges for motor vehicles, not electrically operated	8 037	105 925	125 225	1 935 585
9026203000	Other measuring/checking pressure instruments, electrically opera	50 167	575 190	1 568 682	14 549 928
9026204000	Other measuring/checking pressure instruments, not electrically op	40 595	537 233	501 031	7 536 427
9026801000	Oth instruments/app. for measuring, electrically operated	70 775	1 055 345	1 305 876	18 843 613
9026802000	Oth instruments/app. for measuring, not electrically operated	20 653	339 949	617 704	7 510 446
9026901000	Parts & acc. for electrically operated instruments and apparatus	357 588	877 221	3 420 223	30 783 855
9026902000	Parts & acc. for non-electrically operated instruments and apparatus	18 111	296 337	2 154 290	5 894 795
9027101000	Gas/smoke analysis apparatus, electrically operated	10 437	104 962	499 619	5 761 530
9027102000	Gas/smoke analysis apparatus not electrically operated	6 680	29 560	448 270	2 191 760
9027201000	Chromatographs & electrophoresis instrum, electrically operated	1 342	20 843	458 234	2 314 120
9027202000	Chromatographs & electrophoresis instrum, not electrically operate	612	14 433	12 186	268 858
9027301000	Spectrometers, sp. photometers & sp. graphs use optic radiat, elect'ly	4 668	54 477	1 033 503	6 957 688
9027302000	Spectrometers, sp. photometers & sp. graphs use optic radiat, nt-elect	13 904	57 096	1 237 990	5 836 298
9027501000	Oth instrum. & app. using optic radiat'ns (uv, visible, ir), electr'ly ope	5 812	61 417	937 262	11 192 785
9027502000	Oth instrum. & app. using optic radiat'ns (uv, visible, ir), not-elect'ly o	491	10 847	5 808	637 192
9027801000	Exposure meters	2 263	19 181	410 463	3 521 320
9027802000	Coagulometers	8 662	160 709	497 080	1 633 394
9027803000	Other instruments and apparatus electrically operated	14 823	176 635	1 916 101	11 538 294
9027804000	Other instruments and apparatus not electrically operated	2 671	10 714	43 897	773 418
9027901000	Parts & acc. includg PCA of h 90.27, oth for gas/smoke analysis app. &	3 056	27 375	499 129	2 716 710
9027909100	Parts & acc. of gas/smoke analysis app. and microtomes, electrically	883	72 587	100 430	1 910 366
9027909900	Parts & acc. of gas/smoke analysis app. & microtomes, not-electricall	5 649	74 843	485 714	4 653 446
9028101000	Gas meters of a kind mounted in gas containers	43 258	522 605	333 738	6 143 809
9028109000	Other gas meters of kind mounted in gas containers	1 473	74 821	27 601	869 690
9028201000	Totalizing water meters	99	663 595	1 393	3 592 804
9028209000	Other liquid meters	7 560	79 179	143 039	1 709 130
9028301000	Kilowatt hour meters	158 536	2 818 953	3 878 673	64 710 657
9028309000	Other electricity meters	53 281	565 245	794 508	6 063 043
9028901000	Water meter housings/bodies	68 366	854 260	918 196	9 410 098
9028909000	Oth parts & accessories of gas, liquid/electricity supply/production i	33 773	760 364	632 252	12 274 514
9029102000	Taximeters	0	6 810	0	28 942

## I.3. IMPOR MENURUT KOMODITI / IMPORT BY HS COMMODITY

\*\*\* DESEMBER/DESEMBER 2011 \*\*\*

HS	Uraian Komoditi Commodity Description	Berat Bersih / Net Weight (Kg)		Nilai / Value C.I.F (US\$)	
		Bulan ini Current Month	Kumulatif Cum.Jan. to date	Bulan ini Current Month	Kumulatif Cum.Jan. to date
9029109000	Mileometers, pedometers and the like	3 087	166 751	103 369	3 191 264
9029201000	Speedometer for motor vehicles	75 966	878 600	1 043 598	12 038 272
9029202000	Tachometers for motor vehicles	50 272	607 641	647 992	8 097 577
9029209000	Oth speed indicators&tachometers;stroboscopes	54 248	698 145	2 035 832	26 520 317
9029901000	Parts&acc.of goods of sub h 9029.10/of stroboscopes of subheadir	17 354	215 482	413 994	3 386 243
9029902000	Parts and accessories of goods of subheading 9029.20	192 318	2 435 465	4 970 740	59 821 527
9030100000	Instruments & apparatus for measuring/detecting ionising radiatio	15 827	27 550	592 541	2 764 825
9030200000	Cathode-ray oscilloscopes &cathode-ray oscillographs	6 468	65 664	96 125	1 455 361
9030310000	Multimeters without a recording device	9 797	475 569	109 770	1 801 195
9030320000	Multimeters with a recording device	9 379	85 275	70 845	864 456
9030331000	Instruments and apparatus for measuring/check voltage without a	10 789	117 587	366 671	3 074 057
9030332000	Impedance-measuring instruments andapparatus designed to prov	971	52 622	17 966	1 286 754
9030333000	Ammeters and voltmeters for motorvehicles	4 604	22 360	44 328	263 743
9030339000	Oth instr&app for meas'g/check.voltagecurr.resist./power,w/o rec	30 672	487 719	442 570	6 567 457
9030390000	Other heading 90.30with a recording device	10 926	206 076	454 601	9 796 382
9030400000	Other instruments and apparatus,designed for telecommunication	2 022	17 753	202 313	7 417 112
9030821000	Wafer probers	3 485	7 157	120 000	207 111
9030829000	Oth instrum.&app.for measuring/checking semiconductor wafers/	5 559	53 430	352 305	3 065 344
9030841000	Instrments & app., with a recordingfor measure, check electrical	433	19 165	85 015	1 409 715
9030849000	Oth instru. and app., with a recordingfor measure, check electrical	2 046	43 062	67 017	1 639 538
9030891000	Instru.&app.s,w/o recording device forgoods other than subheadir	6 803	18 437	213 305	654 751
9030899000	Other instruments & apparatus,without recording device	63 171	354 596	1 048 390	9 500 413
9030901000	Parts&accessories including PCA ofgoods of subhead 9030.40&903	1 192	33 832	65 291	3 475 078
9030902000	Parts&acc. of instrum.&app for measure/check elect'al quantities	526	4 775	82 525	597 167
9030903000	Parts&acc.of optical instrum.&appl.formeasuring/checking PCB/PV	17	9 790	1 662	291 235
9030909000	Other parts&accessories of goods ofhead 90.30	25 688	185 716	1 295 328	10 037 504
9031101000	Machines for balancing mechanicalparts, electrically operated	35 072	528 479	1 667 069	17 489 704
9031102000	Machines for balancing mechanicalparts, not electrically operated	9 955	21 793	591 353	780 390
9031201000	Test benches, electrically operated	11 532	250 936	595 180	5 529 106
9031202000	Test benches,not electrically operated	2 780	42 495	56 153	897 363
9031410000	Oth optical instrum.&appl.for inspec.s.cond.wafers/devices/p.mas	0	6 023	0	554 123
9031491000	Optic' instrum&appl.for measur surfaceparticulate contamn. on s.c	8	13 278	4 918	325 952
9031492000	Optical error verification&repair app.for PCB/PWBs and PCAs	197	198	47 438	49 017
9031493000	Optical instrum.&appl. for measuring/checking PCB/PWBs&PCAs	66	30 272	2 961	1 058 596
9031499000	Other optical instruments andappliances for other purposes	41 644	426 663	969 925	15 461 003
9031801100	Cable test equipment, electricallyoperated	35 844	260 267	940 238	10 766 947
9031801900	Cable test equipment, not electricallyoperated	593	24 655	65 305	1 351 014
9031809200	Other instruments, appliances&machinesof head 90.31, electricall	148 000	1 700 570	6 136 473	69 477 629
9031809900	Other instruments, appl.&machines ofhead 90.31, not electrically	50 157	413 525	1 680 995	13 060 869
9031901100	Parts&acc.incl.PCA of optical instrum.&appl.for inspecting s.cond.	10 432	61 234	2 917 574	9 820 230
9031901200	Parts&acc.of optical error verific.&repair app.for PCB/PWBs&PCAs	342	2 043	3 982	112 038
9031901300	Parts&acc.of optic. miscrocopes fittedw/equip.for hand&trans.of s	1 511	18 747	79 573	873 024
9031901900	Parts&accessories for otherelectrically operated equipment	12 370	212 431	706 599	10 156 569
9031902000	Parts&accessories for non-electricallyoperated equipment	30 681	382 435	536 078	6 450 853
9032101000	Thermostats, electrically operated	90 628	1 098 540	995 939	12 622 252
9032102000	Thermostats, not electrically operated	9 210	98 821	187 193	1 540 152
9032201000	Manostats, electrically operated	159	44 274	15 365	569 766
9032202000	Manostats, not electrically operated	37 547	206 173	266 107	1 367 477
9032810000	Hydraulic/pneumatic regulating/ctrlinginstruments and apparatus	59 694	373 484	920 115	6 273 352
9032891000	Instru.&app.fitt.with anautomatic dataprocess.mach. for controll t	131 866	497 530	2 906 638	10 624 478
9032892000	Automatic instrum.&app.for controllingchem./electro-chem.soluti	567	12 154	5 291	132 266
9032893100	Automatic regulating voltage units(stabilizers)	134 648	2 105 964	370 011	6 741 122
9032893900	Oth automatic regulating/controllinginstrum.&app., electrically op	29 599	551 845	1 929 902	27 072 628
9032899000	Oth automatic regulating/controllinginstrum.&app.not electrically	3 555 372	5 500 468	26 562 899	79 396 043
9032901000	Parts and accessories of goods ofsubheading 9032.89.10	175	1 288	7 411	123 642
9032902000	Parts and accessories of goods ofsubheading 9032.89.20	251	805	11 021	43 312
9032903000	Parts and accessories of other goods,electrically operated	10 862	224 163	316 272	4 638 512
9032909000	Parts and accessories of other goods,not electrically operated	738 305	1 317 911	3 317 114	19 824 005
9033001000	Parts&acc. for machines,appl.,instrum.of chapter 90 for elect'ly op	64 843	490 501	1 778 195	17 317 968
9033002000	Parts&acc. for mach.appl.,instrum.ofchap. 90 for not electrically o	18 906	207 304	366 206	3 358 784
9101110000	Elec'ly wrist-watches,whether/not withastopwatch fac'ty,w/ mech	6	2 748	271	4 651
9101190000	Elec'ly wrist-watches,whether/not withastopwatch facility,with otl	86	57 520	110	397 133
9101210000	Other wrist-watches, whether/not withastop-watch fac'ty,w autor	9	478	981	80 957
9101290000	Oth wrist-watches,whether/not withastop-watch fac'ty,w non auti	2 548	48 206	19 564	432 202
9101910000	Other wrist-watches, electricallyoperated	0	91	0	667
9101990000	Other wrist-watches, not electricallyoperated	17 784	116 484	92 058	643 098
9102110000	Elec'ly wrist-watches oth head 91.01,wh'er/not w astop.w. fact,w/	4 229	80 587	326 528	6 442 970
9102120000	Elec'ly wrist-watches oth head 91.01,w/nw a s.watch fac'ty,w op-e	48	2 043	5 896	192 700
9102190000	Elec.ly wrist-watches othh91.0,whether/not w/astopwatch fact,w	29 884	711 198	269 945	2 960 887
9102210000	Oth wrist-watches oth h91.01, whether/nt with a s.watch fac'ty,w/	0	4 458	0	190 266
9102290000	Oth wrist-watches oth h91.01, whether/nt w/a s.watch fac'ty,w/n.	73 776	900 509	419 637	7 025 691

**I.3. IMPOR MENURUT KOMODITI / IMPORT BY HS COMMODITY**  
**\*\*\* DESEMBER/DESEMBER 2011 \*\*\***

H S	Uraian Komoditi Commodity Description	Berat Bersih / Net Weight (Kg)		Nilai / Value C.I.F (US\$)	
		Bulan ini Current Month	Kumulatif Cum.Jan. to date	Bulan ini Current Month	Kumulatif Cum.Jan. to date
9102911000	Stop-watches, electrically operated	4 439	39 474	37 060	1 093 315
9102919000	Other wrist-watches oth head 91.01,electrically operated	724	54 011	3 630	600 155
9102990000	Other wrist-watches oth head 91.02,electrically operated	63 350	790 594	113 840	1 638 762
9103100000	Clocks with watch movements, excludingclocks ofh91.04.,electric	0	1 902	0	5 548
9103900000	Clocks with watch movements, excludingclocks ofh91.04.,not elec'	3 815	19 244	15 877	181 641
9104001000	Instrument panel clocks & clocks of asimilar type, for vehicles	1 979	38 545	126 293	3 520 318
9104002000	Instrument panel clocks & clocks of asimilar type, for aircraft	2	39	20 897	54 795
9104003000	Instrument panel clocks & clocks of asimilar type, for vessels	388	945	580	2 876
9104009000	Instrument panel clocks & clocks of asimilar type, for spacecraft	0	215	0	1 804
9105110000	Alarm clocks, electrically operated	3 654	95 140	15 610	509 103
9105190000	Alarm clocks,not electrically operated	72 756	479 566	111 026	874 010
9105210000	Wall clocks, electrically operated	20 633	330 928	111 318	1 903 992
9105290000	Wall clocks, not electrically operated	15 410	141 272	66 736	478 142
9105910010	Marine and similar chronometers(oth. than clocks of heading 91.0	0	256	0	11 495
9105910020	Public clocks for building; clocks forcentralised electric clock syster	0	85	0	18 191
9105910090	Oth. Clocks, electrically operated	6 231	37 419	12 279	137 062
9105990010	Oth. marine and similar chronometers(oth. than clocks of heading	130	1 877	1 809	3 862
9105990020	Oth. public clocks for building; clockfor centralised electric clock sy	0	38	0	3 067
9105990090	Oth. Clocks, not electrically operated	280	32 167	2 005	130 414
9106100000	Time-registers; time-recorders	4 509	76 702	90 691	643 828
9106900000	Oth time record.&intervals of time appw/clock/watch move./with	24 220	358 209	258 341	4 248 096
9107000000	Time switches with clock/watchmovement/with synchronous mot	12 271	200 472	236 880	3 076 057
9108110000	Watch move., comp.&assem. with mech.display only, electrically c	0	220	0	8 964
9108190000	Other watch movements, complete &assembled, electrically oper	23	6 435	89	29 493
9108200000	Watch move., comp.&assem. with mech.-with automatic winding	0	3	0	571
9108900000	Other watch movements, complete &assembled, not electrically o	562	3 497	1 625	10 792
9109110000	Clock movements of alarm clocks,compl. and assembled, electricall	0	19 121	0	63 999
9109190000	Clock movements of oth clocks, compl.&assembled, electrically op	1 218	55 410	8 302	255 997
9109900000	Clock movements, complete andassembled, not electrically operat	4	20 043	130	67 942
9110110000	Complete movements, unassem./partlyassem.(movement sets) of	5 665	71 103	31 528	422 473
9110900000	Oth. compl/incomplete movements,unassem.or assembled (move	421	35 569	1 085	155 120
9111100000	Watch cases of precious metal/ofmetal clad with precious metal	11	11	231	231
9111200000	Watch cases of base metal, whetheror not gold/silver-plated	792	4 510	2 074	37 939
9111800000	Other watch cases	2 062	40 688	5 665	144 669
9111900000	Parts of watch cases	749	12 845	2 342	32 619
9112200000	Clock cases and cases of a similartype for other goods of this chapt	8 165	36 271	21 013	116 974
9112900000	Part of clock cases&cases of a similartype for other goods of this cl	36	1 111	465	17 924
9113100000	Watchstraps,watch band&watch braceletsof precious mtl/of mtl c	0	137	0	856
9113200000	Watchstraps,watch bands & bracelets,of base metal,wheth/not gol	0	4 808	0	56 935
9113900000	Other watchstraps, watch bands &watch bracelets	13 223	187 909	89 466	994 752
9114100000	Springs, including hair-springs ofclock/watch	17	1 120	1 270	6 521
9114200000	Jewels of clock/watch	0	183	0	7 045
9114300000	Dials of clock/watch	500	16 246	1 286	50 494
9114400000	Plates and bridges of clock/watch	0	876	0	1 852
9114900000	Other parts of clock/watch	16 291	282 146	148 168	1 047 055
9201100000	Upright pianos	21 029	399 037	48 700	740 067
9201200000	Grand pianos	2 179	51 149	25 435	488 543
9201900000	Oth pianos,including automatic pianos;harpsichords&oth keybrd s	66 724	868 372	108 356	4 263 059
9202100000	String musical instruments playedw/a bow	4 980	58 045	68 432	449 098
9202900000	Other string musical instrumentsplayed	13 939	177 410	117 922	2 047 277
9205100000	Brass-wind instruments	4 331	39 051	45 847	284 222
9205901000	Keyboard pipe organ; harmonium & similarkeyboard instrum with	2 124	142 109	2 981	340 423
9205909000	Oth. keyboard pipe organs, harmoniumswith free metal reeds	60 928	660 119	164 085	1 393 412
9206000000	Percussion musical instruments(forexp, drm,xylophones,cymbals,c	35 368	573 916	196 443	2 998 987
9207100000	Keyboard instruments, other thanaccordions	26 852	290 098	438 845	4 189 863
9207900000	Oth musical instruments,the sound isproduc/must be amplified,elk	20 031	231 433	233 106	1 613 882
9208100000	Musical boxes	2 681	78 197	41 190	597 532
9208901000	Decoy calls, call horns &other mouthblown sound signalling instrui	2 747	19 660	2 458	51 386
9208909000	Oth musical instruments not fallingwithin any oth heading of this c	459	25 956	1 409	135 014
9209300000	Musical instrument strings	9 132	173 138	111 181	2 582 033
9209911000	Strung backs, keyboards and metalframes for upright pianos	241 556	2 346 337	1 263 910	20 355 444
9209919000	Other parts and accessories for pianos	577 437	7 715 907	5 105 921	63 812 589
9209920000	Parts & accessories for the musicalinstruments of heading 92.02	93 708	1 403 631	1 489 246	20 111 939
9209940000	Parts & accessories for the musicalinstruments of heading 92.07	167 500	1 697 566	2 849 515	32 118 615
9209990000	Parts & accessories for other musicalinstruments	81 644	925 357	3 747 672	41 094 153
9301110000	Artillery weapons (for example, guns,howitzers & mortars), self-pr	0	266	0	2 982
9301190000	Artillery weapons(for ex.guns,howitzer& mortars), not self-propell	4	192 751	87	49 529 659
9301200000	Rocket launchers;flame-throwers;grenadelaunchers; torpedo tub&si	0	10 645	0	1 311 021
9301900000	Oth military weapons,o than revolvers,pistols & the arms of headi	757	20 536	521 262	11 821 256
9302000000	Revolvers and pistols, otherthan those of heading 93.03/93.04.	815	16 029	920 816	2 869 469
9303209000	Oth sporting/target-shooting shotguns,including combination shot	0	1 462	0	278 821

I.3. IMPOR MENURUT KOMODITI / IMPORT BY HS COMMODITY

\*\*\* DESEMBER/DESEMBER 2011 \*\*\*

HS	Uraian Komoditi Commodity Description	Berat Bersih / Net Weight (Kg)		Nilai / Value C.I.F (US\$)	
		Bulan ini Current Month	Kumulatif Cum.Jan. to date	Bulan ini Current Month	Kumulatif Cum.Jan. to date
9303309000	Oth sporting/target-shooting rifles	0	2 307	0	49 933
9303900000	Oth firearms&sim. device which operateby the firing of an explosiv	0	30 913	0	168 120
9304001000	Air guns, not exceeding 7 kg	47	123	2 385	6 229
9304009000	Oth arms (for example, spring, air/gasguns&pistols),excl.those of h	5	3 678	43	250 763
9305100000	Parts and accessories of revolvers/pistols	4	1 874	749	223 958
9305211000	Shotgun barrels of hunting shotguns,not exceed. 7 kg	0	11 095	0	76 036
9305219000	Shotgun barrels of other shotguns	0	1 368	0	363 231
9305291000	Other parts and accessories of huntingshotguns, not exceeding 7 k	0	1	0	175
9305299000	Other parts and accessories of othershotguns	0	2 262	0	344 127
9305910000	Parts and accessories of militaryweapons of heading 93.01	405	5 028	237 909	1 393 512
9305991000	Parts and accessories of goods ofsubheading 9304.00.90	0	55	0	7 613
9305999000	Parts and accessories of other arms	0	2 340	0	36 157
9306210000	Cartridges for shotgun and air gun	6 146	52 114	388 800	2 890 277
9306290000	Parts of cartridges, gun pellets	3 257	114 030	2 786 709	7 936 412
9306301000	Oth cartridges&parts thereof use forrevolvers & pistols of heading	1 121	1 980	9 190	17 096
9306302000	Cartridges for riveting/similar toolsor for captive-bolt humane kille	2	3 818	54	114 569
9306309000	Other cartridges and parts thereof usefor other arms	2 010	4 854	2 952 859	3 188 545
9306900000	Other cartridges, missiles and similarammunitions of war & parts ther	7 845	160 864	1 837 934	16 769 945
9307000000	Swords,cutlasses,bayonets,lances&similar arms&parts thereof &sc	0	66	0	8 065
9401100000	Seats of a kind used for aircraft,convertible into beds	640	26 657	24 152	172 549
9401200000	Seats of a kind used for motorvehicles, converti-ble into beds	88 196	1 113 126	561 262	6 935 900
9401300000	Swivel seats with variable heightadjustment	455 632	4 046 008	1 464 230	12 374 677
9401400000	Seats other than garden seats/camping	5 527	152 254	13 929	444 113
9401510010	Seats of rattan	397	8 135	717	23 346
9401510090	Other seats of rattan	2 890	8 079	2 501	19 695
9401590000	Other seats of bamboo/rattan	11 712	64 142	30 928	137 039
9401610000	Upholstered	406 465	4 435 844	1 386 702	14 799 395
9401690000	Other upsholstered	154 878	1 509 173	404 820	4 059 378
9401710000	Other seats, with metal frames,upholstered	637 060	6 218 778	1 765 543	19 119 255
9401790000	Other seats, with metal frames, notupholstered	593 081	6 972 080	1 399 951	15 316 064
9401801000	Baby walkers	17 486	200 780	52 856	547 240
9401809000	Other seats	341 435	2 911 656	689 456	7 015 488
9401901010	Parts of aircraft seats of plastics	994	17 492	22 560	148 363
9401901090	Oth parts of aircraft seats of plastics	6 918	104 556	16 809	217 920
9401902000	Parts of baby walkers	1 065	6 107	1 611	12 133
9401909100	Parts of seats of goods of subheading9401.20.00/9401.30.00	894 413	6 089 431	7 312 053	51 535 074
9401909910	Oth.of goods of subheading of plastic9401.20/9401.30	219 223	2 161 768	215 156	2 841 650
9401909990	Oth.of goods of subheading9401.20/9401.30	847 615	8 077 765	2 576 713	31 801 286
9402101000	Dentists' chairs	78 572	515 262	721 859	5 043 878
9402103000	Barbers' and hairdressers' chairs andparts	15 786	170 993	43 473	643 811
9402109000	Other dentists, hairdressers & barberschairs and part thereof	12 082	86 634	54 757	518 302
9402901000	Furntr.designed for medical,surgical/veterinary surg.purp.&parts t	115 813	448 242	1 653 971	6 048 485
9402909000	Oth. furntr.design for medical,surgical/veterinary surg.purp.&parts	113 228	853 612	1 654 167	11 572 065
9403100000	Mtl furniture of a kind used in office	438 417	3 275 075	804 924	7 086 804
9403200000	Other metal furniture	1 279 400	16 477 310	2 368 388	30 443 538
9403300000	Wooden furniture of a kind usedin offices	447 171	6 315 560	401 087	7 828 370
9403400000	Wooden furniture of a kind usedin the kitchen	223 681	2 007 420	309 685	2 964 297
9403500000	Wooden furniture of a kind usedin the bedroom	808 911	10 615 614	1 228 873	16 572 397
9403600000	Other wooden furniture	1 935 850	16 958 946	2 362 671	25 091 192
9403700000	Furniture of plastics	132 253	1 595 140	269 056	5 277 821
9403810010	Bedroom, dining room/living room sets ofrattan	0	4 797	0	6 259
9403810020	Bedroom, dining room/living room sets ofother materials	55 921	374 620	94 827	628 456
9403810030	Furnt. of plas. of kind used in parksgardens/vestibules	0	22 165	0	33 814
9403810040	Fume cupboards for use in medicallaboratories	0	3 474	0	70 744
9403810090	Other furniture of bamboo or rattan	28 000	131 355	93 620	270 141
9403890010	Bedroom, dining room/living roomsets of other materials	51 725	1 320 901	61 666	1 764 198
9403890020	Oth furniture of a kind used in parks,garden/vestibules	6 073	131 372	8 460	189 683
9403890030	Fume cupboards for use in medical lab.of cane,osier,bamboo/simi	4 115	12 385	26 148	61 981
9403890090	Other furniture	181 974	2 161 019	428 514	7 480 997
9403900000	Parts of other furniture	545 332	4 150 158	1 519 437	10 189 839
9404100000	Mattress supports	30 810	373 962	91 329	1 045 816
9404210000	Mattresses of cell. rubber/plastics,whether/not covered	108 414	619 338	361 567	1 934 263
9404291000	Mattress springs of other materials	57 859	561 363	236 638	2 368 662
9404292000	Mattress of hyperthermia/hyphothermiatype of other materials	0	49	0	709
9404299000	Other mattress of other materials	69 234	1 162 416	85 169	1 440 429
9404300000	Sleeping bags	2 152	40 386	7 619	240 577
9404901000	Quilts, bedspreads and mattressprotectors	70	160 769	214	493 693
9404909000	Other articles of bedding and similarfurnishing	52 897	580 105	354 404	3 356 796
9405102000	Surgical lamps of ceiling/walllighting fittings	191	4 605	6 502	240 539
9405103000	Spotlights of ceiling/wall lightingfittings	59 140	1 935 526	243 741	8 709 844
9405109000	Oth chandeliers&oth elec ceiling/walllight.fittng,exc.of apublic spa	368 916	3 280 264	2 108 800	18 887 892

**I.3. IMPOR MENURUT KOMODITI / IMPORT BY HS COMMODITY**  
**\*\*\* DESEMBER/DESEMBER 2011 \*\*\***

<b>HS</b>	<b>Uraian Komoditi</b> <i>Commodity Description</i>	<b>Berat Bersih / Net Weight (Kg)</b>		<b>Nilai / Value C.I.F (US\$)</b>	
		<b>Bulan ini</b> <i>Current Month</i>	<b>Kumulatif</b> <i>Cum.Jan. to date</i>	<b>Bulan ini</b> <i>Current Month</i>	<b>Kumulatif</b> <i>Cum.Jan. to date</i>
9405201000	Surgical lamps of electric table,desk,bedside/floor-standing lamps	9 604	26 707	559 052	1 426 253
9405209010	Elect. table of spotlights	22 728	292 865	53 285	921 489
9405209090	Oth. elect. table, desk	255 536	1 861 196	967 253	7 456 958
9405300000	Lighting sets of a kind used forchristmas trees	20 116	153 749	150 481	622 510
9405401000	Surgical lamps, incl. operat lights;pilot lamp assem for elec.-thermi	1 058	18 763	11 403	206 021
9405402000	Searchlights	8 826	43 357	14 337	202 657
9405404000	Oth. electr. lamps of spotlights	59 412	912 179	217 883	4 618 321
9405405000	Street lamps/lanterns	89 505	866 713	1 042 072	8 686 643
9405406000	Other exterior lighting, other thanstreet lamps/lanterns	31 459	285 133	226 286	2 242 847
9405407000	Non-flashing aerodrome beacons;lampsfor railwayloc.aircraft,ship	2 985	71 705	28 555	847 690
9405408000	Pilot lamp assemblies for electrodomestic appliances of heading 8!	1 185	16 237	3 333	83 874
9405409010	Fibreoptic operation headlights	1 081	7 826	25 781	162 765
9405409090	Oth electric lamps,including oth eleclamps&lighting fittings of woo	315 046	2 460 085	2 448 749	16 264 296
9405501100	Non elect. lamps&flighting fittings -of brass, for religius rites	0	2 529	0	9 521
9405501900	Oth. non elect. lamps&flighting fittings	127 826	751 070	147 871	998 227
9405504010	Hurricane lamps of base metal	0	6 786	0	13 257
9405504090	Other hurricane lamps	41 626	631 752	64 030	864 682
9405509011	Oil lamps of brass, used for relig.rites	0	1 237	0	9 095
9405509012	Oil lamps of other base metal,or of wood	2 072	10 896	2 630	50 738
9405509013	Oil lamps of plast, stone, ceramic,-glass	0	6 082	0	17 772
9405509019	Other oil lamp of plastic	247	1 539	754	2 480
9405509020	Miners lamps and quarrymens lamps	0	5 839	0	5 575
9405509090	Other miners lamps & quarrymenslamps	12 223	61 954	49 910	203 108
9405601000	Property protection warning signs,street name plates,road&traffic	5 030	92 226	43 983	1 261 939
9405609010	Property protection warning signs,of stone/ceramic	52	52	130	130
9405609090	Other property protection warningsigns	20 418	383 017	77 919	1 710 116
9405911000	Parts of glass for surgical lamps	0	144	0	448
9405912000	Parts of glass for spotlights	5 581	21 205	18 501	78 025
9405914000	Glass globes and chimneys for otherlamps	259	31 312	575	124 796
9405919000	Parts of glass of other lamps	13 890	247 679	75 018	778 290
9405921000	Parts of plastics for surgical lamps	0	162	0	665
9405922000	Parts of plastics for spotlights	300	1 568	842	6 295
9405929000	Parts of plastics for other lamps	284 714	3 206 062	584 942	8 324 080
9405991000	Lampshades of textile materials	176	43 793	12 240	128 174
9405999010	Frames for miners/quarrymenslamps	133	8 494	1 120	107 173
9405999090	Other, for the miners lamps, surgical	127 259	2 214 596	407 848	6 599 410
9406001000	Greenhouses fitted with mechanical/thermal equipment	41 283	616 141	89 456	1 028 155
9406009200	Other prefabricated buildings of wood	6 562	74 241	28 655	180 040
9406009400	Other prefabricated buildingsof iron/steel	654 961	10 832 088	2 593 669	25 368 842
9406009900	Other prefabricated buildings of othermaterials	898 154	11 316 774	2 227 732	28 461 052
9503001000	Tricycles, scooters, pedal cars andsimilar wheeled toys; dolls carria	396 644	3 201 509	1 129 490	8 713 051
9503002100	Dolls, whether/not dressed	54 498	672 720	227 397	3 135 958
9503002200	Garments and garments accessories;footwear and headgear	4 950	62 507	97 846	952 423
9503002900	Other garments and garm. accessories;footwear and headgear	8 219	265 726	59 451	3 728 149
9503003000	Electric trains, includ tracks, signalsand other accessories therefor	35 285	847 092	182 842	3 271 476
9503004100	Model aircraft assembly kits	2 152	23 440	21 433	268 156
9503004900	Other model aircraft assembly kits	102 445	1 826 856	801 545	13 252 079
9503005000	Other construction sets&constructionaltoys, of materials other tha	144	61 783	89	206 277
9503006000	Stuffed toys representing animals/non-human creatures, puzzles	24 214	242 714	211 781	1 869 047
9503007100	Toys of jigsaw/picture puzzles	8 626	153 659	16 817	511 308
9503007900	Other toys of jigsaw/picture puzzles	10 991	297 560	54 687	825 032
9503009100	Numerical, alphabetical/animalblock/cut-outs; word builder sets;	7 888	136 619	33 457	729 143
9503009200	Skipping ropes	359	5 425	946	31 647
9503009300	Marbles	533 776	6 191 675	132 861	1 533 322
9503009900	Other of goods of sub heading95.03.00.9	2 392 323	26 075 880	5 355 372	67 129 718
9504100000	Video games of a kind used with atelevision receiver	112 980	1 660 916	443 578	7 512 124
9504202000	Tables for billiards of all kinds	1 467	88 740	1 558	88 995
9504209000	Other articles and accessories forbilliards	7 095	119 396	5 777	198 686
9504300000	Oth games, operated by coins, banknotesbank cards, tokens/by ot	170 916	2 010 745	740 714	9 268 713
9504400000	Playing cards	315 778	3 103 562	172 959	2 614 090
9504901000	Bowling requisites of all kind	0	7 726	0	37 413
9504902000	Darts and parts and accesories of darts	39 565	107 301	27 740	125 458
9504903900	Other tables designed for use withcasino games	0	2 080	0	3 118
9504909100	Tables designed for games	0	18 049	0	41 310
9504909900	Other tables designed for games	32 955	361 240	103 508	1 428 993
9505100000	Articles for christmas festivities	110 669	800 561	181 899	3 140 959
9505900000	Festive,carnival/oth entern.articlesincl conjuring tricks & novelty j	125 075	714 199	326 981	2 430 806
9506110000	Skis of snow-skis	0	2 011	0	25 864
9506120000	Ski-fastenings (ski-bindings)	0	14	0	731
9506190000	Other snow-ski equipment	3 598	91 761	77 483	558 925
9506210000	Sailboards	286	7 773	451	98 686

**I.3. IMPOR MENURUT KOMODITI / IMPORT BY HS COMMODITY**  
**\*\*\* DESEMBER/DESEMBER 2011 \*\*\***

HS	Uraian Komoditi Commodity Description	Berat Bersih / Net Weight (Kg)		Nilai / Value C.I.F (US\$)	
		Bulan ini Current Month	Kumulatif Cum.Jan. to date	Bulan ini Current Month	Kumulatif Cum.Jan. to date
9506290000	Other water-skis, surf-boards,sailboards& oth water-sport equipm	13 025	147 374	66 019	613 657
9506310000	Clubs for golf, complete	5 840	38 301	16 762	144 295
9506320000	Balls for golf	3 561	47 610	11 802	139 729
9506390000	Other golf equipment	3 443	125 294	8 282	365 822
9506401000	Tables tennis	227 039	675 998	234 485	814 596
9506409000	Oth articles & equip for table-tennis	34 794	379 010	107 133	1 032 041
9506510000	Art. & equip. for lawn tennis racketswhether/not strung	10 812	76 122	143 039	2 094 727
9506590000	Oth. art.&equip. for lawn tennis rackets	82 210	920 217	259 452	2 509 322
9506610000	Lawn-tennis balls	17 197	67 304	34 519	186 161
9506620000	Inflatable balls	93 100	553 484	797 145	3 409 865
9506690000	Other balls, other than golf balls &table-tennis balls	17 916	177 245	39 755	569 866
9506700000	Ice skates and roller skates, incl.skating boots with skates attachec	33 516	451 746	116 211	2 184 532
9506910000	Artic.&equip. for general physicsexercise, gymnastics/athletics	700 663	7 328 066	2 313 317	27 442 814
9506992000	Bows and arrows for archery;crossbows	0	74	0	2 971
9506993000	Nets, cricket pads, shinguards andsimilar articles	13 488	127 255	112 240	665 865
9506995010	Shuttlecocks	8 528	68 804	64 203	343 831
9506995090	Other articles and equipment for sportbut badminton	26 811	436 274	237 416	1 344 668
9506999000	Oth articles&equipment for oth sports:swimming pools&padding	92 645	349 433	411 421	1 585 395
9507100000	Fishing rods	68 515	1 046 677	99 621	2 920 457
9507200000	Fish-hooks, whether/not snelled	52 718	594 921	156 842	1 594 335
9507300000	Fishing reels	25 955	725 437	57 935	2 058 013
9507900000	Other fishing rods, hooks,/reels	13 423	271 041	58 250	814 306
9508100000	Travelling circuses and travellingmenageries	6 000	8 708	12 412	41 457
9508900000	Roundabouts,swings,shooting galleries&oth fairgrnd amus.; trave.	242 655	2 323 506	787 778	13 340 867
9601100000	Worked ivory and articles of ivory	0	821	0	3 637
9601901000	Worked mother-of pearl/tortoise-shell & articles of the foregoing	229	3 835	104 544	311 071
9601909000	Other worked mother-of pearl/tortoise-shell & articles of the fore	0	863	0	205 013
9602001000	Gelatin capsules for pharmaceuticalproducts	0	61 064	0	1 505 067
9602002000	Cigar/cigarette cases, tobacco jars andhousehold ornamental artic	0	2 947	0	12 656
9602009000	Oth worked veget./minrl carving matrl&artic.ofthese matrls;ofwax,	362	129 960	2 287	368 842
9603101000	Brushes consisting of twigs/othersvegetable material bound togatl	92 632	1 279 487	175 887	2 444 218
9603102000	Brooms consisting of twigs/othersvegetable material bound togatl	95 811	960 834	109 350	1 355 894
9603210000	Tooth brushes, including dental-platebrushes	159 316	1 847 517	1 026 662	15 204 497
9603290000	Shaving brushes,hair brush,nail brush,eyelash o. toilet brush for us	30 981	348 102	95 296	1 455 434
9603300000	Artists' brushes, writing brush&similarbrushes for the applic.of cos	72 411	439 223	225 720	2 445 024
9603400000	Paint,d istemper, varnish/similarbrushes ; paint pads and rollers	597 625	5 135 343	792 866	7 805 310
9603500000	Other brushes constituting parts ofmachines, appliances/vehicles	36 401	687 336	220 482	3 236 319
9603901000	Prepared knots and tufts forbroom/brush making	2 853	76 227	41 774	230 917
9603902000	Hand-operated mechanical floorsweepers, not motorised	79 059	571 196	205 351	1 980 708
9603904000	Other brushes	199 850	2 101 285	343 305	3 620 540
9603909200	Parts for goods of subheading 9603.90.20	4 560	61 919	14 600	167 443
9603909900	Parts for goods of oth than subheading9603.90.10	163 747	2 396 863	485 356	6 950 893
9604001000	Hand sieves and hand riddles of metal	1 252	18 100	4 881	37 079
9604009000	Hand sieves and hand riddles of othermaterial	582	25 787	6 944	123 489
9605001000	Travel sets for personal toilet	4 802	31 304	14 452	399 443
9605009000	Travel sets for sewing/shoe/clothes cleaning	5 129	39 994	3 862	90 718
9606100000	Press-fasteners, snap-fasteners andpress-studs and parts therefor	29 165	526 819	450 538	9 364 057
9606210000	Buttons of plastics, not covered withtextile	193 950	2 234 916	2 427 714	34 512 406
9606220000	Buttons of base metal, not coveredwith textil	137 462	1 391 245	1 982 177	22 677 059
9606290000	Buttons of other material	111 367	1 189 253	1 162 514	11 745 667
9606300000	Button moulds&other parts of buttons;button blanks	10 221	135 679	120 053	1 910 381
9607110000	Slide fasteners fitted with chainscoops of base metal	110 437	1 624 704	1 730 626	23 124 963
9607190000	Other slide fasteners	235 548	3 750 091	2 618 438	48 848 059
9607200000	Parts of slide fasteners	420 867	4 897 365	2 331 575	25 394 598
9608101000	Ball point pens of plastics	109 464	867 551	241 785	2 298 761
9608109000	Oth. ball point pens of plastics	116 354	1 512 841	272 732	5 063 414
9608200000	Felt tipped & other porous-tipped pens& markers	46 934	683 271	134 027	2 314 863
9608310000	Indian ink drawing pens	5	5 653	126	37 216
9608391000	Fountain pens	72 805	689 747	127 273	1 162 824
9608399000	Oth. indian ink drawing pens	11 831	358 729	15 128	904 607
9608400000	Propelling/sliding pencils	12 494	267 961	39 629	1 058 327
9608500000	Sets of articles from two/more of theforegoing subheadings	29 289	634 893	88 964	2 138 166
9608601000	Refills for ball point pens of plasticscomprising the ball point&ink r	548	40 834	12 358	242 453
9608609000	Oth. refills for ball point pens of plstcomprising the ball point&ink r	6 286	177 427	7 997	2 250 752
9608911000	Pen nibs and nib points of goldor gold plated	0	16	0	11 005
9608919000	Pen nibs and nib points of othermaterial	12 303	143 424	298 589	4 732 600
9608991000	Duplicating stylos	1 284	60 623	3 278	85 097
9608999000	Penholders,pencil-holders&similarholder parts of the foregoing ari	92 188	880 123	813 291	10 233 433
9609101000	Black pencils	41 837	1 751 932	47 838	4 862 964
9609109000	Crayons & other pencils with leadsencased in a rigid sheath	108 123	1 672 052	298 058	3 144 875
9609200000	Pencil leads, black/colored	167 787	1 370 305	484 956	7 335 125

**I.3. IMPOR MENURUT KOMODITI / IMPORT BY HS COMMODITY  
\*\*\* DESEMBER/DESEMBER 2011 \*\*\***

H S	Uraian Komoditi Commodity Description	Berat Bersih / Net Weight (Kg)		Nilai / Value C.I.F (US\$)	
		Bulan ini Current Month	Kumulatif Cum.Jan. to date	Bulan ini Current Month	Kumulatif Cum.Jan. to date
9609901000	Slate pencils for school slates	0	47 333	0	133 731
9609903000	Pencils & crayons other than those of subheading 9609.10.00	15 540	163 019	42 253	316 364
9609909000	Pastels, drawing charcoals, tailors' chinks	82 816	1 209 148	188 997	2 880 651
9610001000	School slates	59 288	407 443	104 972	697 854
9610009000	Oth slates&boards,with writing/drawingsurf'es,whethr/not framed	17 261	173 558	38 619	697 303
9611000000	Date, seal/numbering stamps &the like hands operate	42 084	474 569	251 122	3 191 653
9612101000	Ribbons of textile fabric	31 990	201 061	238 666	1 821 273
9612109000	Ribbons of other materials	115 692	1 197 813	1 056 909	13 815 049
9612200000	Ink-pads	8 594	35 491	9 913	141 015
9613101000	Pocket lighters, gas fuelled,non-refillable of plastics	520 344	3 951 150	806 989	9 977 248
9613109000	Oth. pocket lighters, gas fuelled,non-refillable	0	383 490	0	379 801
9613201000	Pocket lighters, gas fuelled,refillable of plastics	16 000	215 309	31 350	236 820
9613209000	Oth. pocket lighters, gas fuelled,refillable	0	162 724	0	472 949
9613801000	Piezo-elect lighters for stoves&ranges	334	217 698	996	565 781
9613803000	Cigarette lighters/table lighters, oththan of plastics	0	13 187	0	6 345
9613809000	Other lighters	2 821	103 914	61 700	1 772 472
9613901000	Parts of refilled cartridge/other receptacles	5 115	100 477	114 612	546 531
9613909000	Other parts of lightersother than flints and wicks	29 201	641 794	366 150	6 367 177
9614001000	Roughly shaped blocks of wood/root forthe manufacture of pipes	0	15	0	546
9614009000	Oth smoking pipes, cigar.cigaetterholders and parts thereof	13 735	29 131	27 263	279 286
9615111000	Hair slides and the like of hard rubbers/plastics	905 049	6 350 292	2 165 882	14 561 893
9615119000	Combs of hard rubbers/plastics	168 607	2 035 484	416 258	4 980 556
9615191000	Hair slides and the like of materialother than hard rubbers/plastics	19 128	291 193	68 000	992 763
9615199000	Combs of material other than hardrubbers/plastics	88 389	1 216 986	231 137	2 937 279
9615901100	Decorative hair pins of aluminium	0	918	0	8 464
9615901200	Decorative hair pins of iron/steel	5 075	22 089	34 390	134 931
9615901900	Oth. decorative hair pins	5 782	197 139	15 570	532 390
9615902000	Parts of decorative hair pins	0	9 084	0	17 889
9615909100	Parts decorative hair pins of aluminium	24 332	166 723	133 963	685 549
9615909200	Parts decorative hair pins of iron/steel	0	17 407	0	8 510
9615909900	Oth. parts of decorative hair pins	5 263	37 150	11 850	224 428
9616101000	Sprays of scent and similar toilet sprays	74 558	1 150 168	722 027	8 873 681
9616102000	Mounts and heads of the sprays	102 032	1 388 183	429 207	6 609 006
9616200000	Powder-puffs&pads for the applicationof cosmetics/toilet prepara	20 457	228 813	290 870	3 603 599
9617001000	Vacuum flasks and other vacuumvessels	185 905	1 774 295	511 506	4 418 675
9617002000	Parts of vacuum flasks & oth vacuumvessels other than glass inner	25	911	370	10 237
9618000000	Tailor' dummies & oth lay figs;auto-&oth displ.used for shop wind	22 752	289 345	126 183	2 372 200
9701100000	Paintings, drawings and pastels	25 384	184 119	146 905	1 102 579
9701901000	Colleges & similar decorative plaquesof cut flower bud,foli/oth par	20	4 378	101	13 168
9701909000	Colleges & similar decorative plaquesother than of natural cork	6 586	51 792	82 652	679 042
9702000000	Original engravings, prints andlithographs	902	72 340	1 413	132 865
9703000000	Original sculptures and statuary, inany material	144 085	1 082 823	45 974	579 903
9704009000	Postal stationary other than postageor revenue stamps	34	303	655	1 368
9705000090	Collection and collectors pieces ofoth than zoologic/archaeologic in	2	2	128	128
9706000000	Antiques of an age exceeding onehundred years	0	80 074	0	199 214
9801101000	Sedan of head 8703 with cylinder cap <1500 cc, incompletely knoc	129 439	762 375	996 759	3 510 658
9801102000	Oth vhcl of head 8703 with (4x2) systemincompletely knocked dov	1 310 528	24 613 105	14 940 250	290 910 606
9801201000	Vhcls of head 8704 with gross weight<=5 ton, incompletely knocke	296 863	4 579 618	3 702 818	65 491 977
9801202000	Vhcls of head 8704 with 5 ton < grossweight <= 24 ton, incmpltly k	10 018 979	63 367 130	130 106 284	779 100 878
9801203000	Vhcls of head 8704 with gross weight>24 ton,incmpltly knocked dc	4 711 621	36 622 555	61 069 715	466 636 170
9801301000	Vhcls of head 8702 with gross weight<=5 ton, incompletely knocke	0	125 082	0	324 780
9801302000	Vhcls of head 8702 with 5 tons < grosweight <= 24 ton, incmpltly k	396 067	5 359 555	4 548 576	57 618 146
9801303000	Vhcls of head 8702 with gross weight> 24 tons, incompletely knockl	0	613 144	0	2 866 699
9802100000	Rotary internal/spark-ignition combustcomprsn-ignition pist engin	465 097	4 646 298	4 155 129	61 134 750
9802200000	Gear boxes, of incomplete knocked downvehicles	73 648	1 503 539	1 055 190	27 342 624
9802300000	Drive-axles, of incomplete knocked downvehicles	472 280	7 259 138	2 301 766	41 709 922

**TOTAL IMPORT**

**11 376 313 248 128 221 634 466 16 475 570 731 177 435 555 736**

**I.4. IMPOR MENURUT NEGARA ASAL / IMPORT BY COUNTRY OF ORIGIN**  
**\*\*\* DESEMBER/DECEMBER 2011 \*\*\***

Country Code	Negara Asal Country of origin	Berat bersih / Net weight (Kg)		Nilai / Value C.I.F (U S \$)	
		Bulan ini Current month	Kumulatif Cum. Jan. to date	Bulan ini Current month	Kumulatif Cum. Jan. to date
111	JP	381 423 300	4 121 116 114	1 863 940 567	19 436 612 243
112	HK	26 057 424	244 074 415	210 251 555	2 465 243 340
113	KP	2 105 099	23 030 609	3 203 384	31 877 106
114	KR	1 022 112 755	9 074 189 076	1 334 300 508	12 999 749 865
115	TW	168 598 298	2 160 267 360	413 746 385	4 259 542 512
116	CN	1 096 363 400	12 147 409 070	2 316 184 674	26 212 187 363
117	MN	0	24 362 657	0	2 184 947
118	MO	257 663	705 940	2 559 056	6 016 568
120	PG	22 260 292	58 794 923	69 263 619	137 608 259
121	TH	610 549 988	7 260 259 709	824 858 381	10 405 115 164
122	SG	1 556 770 778	19 218 124 245	2 108 114 728	25 964 668 322
123	PH	19 064 746	319 312 241	74 213 548	852 362 178
124	MY	897 024 065	9 817 203 576	965 750 738	10 404 867 001
125	MM	3 612 651	117 288 605	2 925 881	71 279 341
126	KH	324 437	1 935 849	1 212 678	7 956 100
127	BN	83 830 502	1 236 993 183	66 222 837	1 018 391 338
128	LA	881	513 240	74 637	1 291 779
129	NP	0	1 946	0	52 361
130	BT	0	8 808	0	36 127
131	VN	285 642 883	2 991 121 385	240 626 078	2 382 947 619
132	MV	0	319	0	3 354
133	IN	395 008 472	4 901 871 252	325 937 790	4 322 003 244
134	PK	17 064 202	217 070 692	16 627 557	206 214 044
135	BD	1 342 721	33 084 881	2 371 909	39 464 216
136	LK	20 201 339	212 517 421	11 873 429	120 861 377
137	AF	0	123	0	7 073
138	ID	10 778 079	86 479 397	15 606 727	191 305 870
141	IQ	0	1 164 071	0	641 901
142	IR	85 228 360	1 290 777 514	68 150 777	1 071 615 397
143	SA	521 558 619	6 155 740 673	486 830 382	5 426 593 258
144	IL	49 084	1 041 690	1 446 112	11 010 738
145	KW	176 091 192	1 526 977 248	150 662 966	1 407 885 812
146	JO	33 517 686	872 038 768	15 850 509	256 361 313
148	LB	79 976	8 664 046	201 513	5 821 741
149	PN	0	123	0	5 506
151	YE	384 810	4 423 028	77 924	3 934 651
152	OM	47 563 135	300 102 884	64 034 213	464 400 099
153	SY	15 367	880 448	24 239	5 599 612
154	TR	179 686 820	874 696 591	143 326 765	554 975 362
155	AE	60 312 842	842 753 355	63 999 295	797 316 256
156	QA	7 542 231	619 442 637	13 197 976	609 382 640
157	BH	1 508 542	133 314 260	3 573 502	96 830 057
158	CY	4 005 329	20 781 950	1 334 660	10 512 657
159	OD	0	95	0	1 169
211	EG	13 378 304	1 243 583 076	3 740 769	191 027 256
213	MA	10 660 307	102 806 880	13 393 345	76 901 911
214	TN	78 452	8 254 160	449 729	14 357 248
215	DZ	192 220	390 516 852	55 266	329 475 388
216	SD	1 276 760	103 511 708	493 670	66 921 220
219	NA	999 190	15 706 208	472 853	7 680 066
220	EH	0	2 400	0	7 536
221	ET	611 609	7 348 037	511 951	8 360 367
222	TZ	707 823	13 292 129	2 148 098	91 916 280
223	MG	287 847	17 344 113	4 051 231	278 143 105
224	SO	0	85 885	0	536 054
225	KE	386 483	34 964 989	810 570	20 622 173
226	RE	1 098 160	9 129 981	243 219	2 429 807
227	MZ	1 705 503	34 467 663	1 180 546	27 205 920
228	BW	5	93	89	1 561
229	GQ	0	55	0	791
230	TG	5 062 310	44 052 869	1 851 805	29 774 493
231	GH	1 728 290	22 372 962	1 569 109	25 996 153
232	LR	17 176 507	41 427 295	11 420 062	21 155 919
233	GN	2 217 417	13 605 278	1 150 517	5 923 735
234	AO	125 604 575	141 620 495	110 948 207	119 745 682
235	CG	504 274	5 552 048	349 299	3 838 669
236	CM	365 512	5 975 013	622 136	14 528 613
237	NG	252 951 380	1 862 697 748	229 076 641	1 626 871 320
238	SL	1 601 182	17 939 617	622 646	7 621 772
239	GA	503 840	8 349 152	231 810	3 742 664
240	CI	1 430 897	26 318 347	3 253 480	61 089 829
241	SN	2 484 400	38 484 577	1 065 956	18 903 860
242	MR	0	2 374 734	0	1 111 698
243	ML	202 797	15 559 995	487 813	58 393 327
244	BJ	1 585 500	42 809 549	642 541	60 856 023
245	BF	749 718	17 423 886	2 505 643	57 811 322

**I.4. IMPOR MENURUT NEGARA ASAL / IMPORT BY COUNTRY OF ORIGIN**  
**\*\*\* DESEMBER/DECEMBER 2011 \*\*\***

Country Code	Negara Asal Country of origin	Berat bersih / Net weight (Kg)		Nilai / Value C.I.F (U S \$)		
		Bulan ini	Kumulatif	Bulan ini	Kumulatif	
		Current month	Cum. Jan. to date	Current month	Cum. Jan. to date	
246	GW	Guinea Bissau	0	213 000	0	98 833
247	GM	Gambia	865 810	11 676 495	324 103	5 110 205
248	VI	U.s. Virgin Islands	64 281	399 326	537 929	2 395 032
249	SC	Seychelles	36 561	90 115	160 517	396 074
251	UG	Uganda	0	4 245 599	0	17 451 000
252	CF	Central African Republic	149 578	3 717 146	428 252	10 302 745
253	NE	Niger	177 532	222 648	378 550	607 602
254	TD	Chad	0	877 295	0	3 229 580
255	DJ	Djibouti	216 210	1 596 824	127 193	994 215
256	SH	Saint Helena	148	7 813	2 024	1 095 873
257	ST	Sao Tome And Principe	0	4	0	63
260	SZ	Swaziland	108 681	522 538	750 781	3 860 052
261	ZA	South Africa	53 377 584	721 077 515	47 401 222	705 776 574
262	ZW	Zimbabwe	858 194	5 769 097	2 147 355	20 283 588
263	ZM	Zambia	0	593 922	0	1 690 239
264	MW	Malawi	987 874	2 652 896	2 409 058	6 516 721
265	KM	Comoros	91 343	101 208	1 525 429	1 690 224
266	BI	Burundi	0	1	0	6
267	MU	Mauritius	968 905	11 893 132	482 560	7 250 607
268	RW	Rwanda	0	697	0	8 484
298	VG	Virgin Islands (british)	44 937	2 300 284	204 195	8 164 179
299	OF	Other Africa	0	24	0	385
311	AU	Australia	553 408 123	8 156 260 665	434 109 550	5 177 069 009
312	NZ	New Zealand	42 165 544	537 593 174	57 648 681	729 228 492
318	FM	Micronesia, Federated States Of	313	2 836	1 044	8 726
319	GU	Guam	1 203	1 523	21 551	23 035
320	PW	Palau	0	31 600	0	47 400
321	NR	Nauru	0	95	0	754
322	NC	New Caledonia	0	132 114	0	283 334
324	MP	Northern Mariana Islands	0	84	0	62 778
325	VC	Saint Vincent And The Grenadines	1 083 000	1 227 423	316 575	780 901
328	IO	British Indian Ocean Territory	9 268	13 311	19 997	109 136
331	AS	American Samoa	255 033	6 501 185	191 972	7 667 566
332	CK	Cook Islands	0	86 005	0	1 130 228
333	FJ	Fiji	18 711	1 962 102	44 905	1 499 223
334	KI	Kiribati	0	4	0	41
335	MH	Marshall Islands	0	11 634 370	0	8 301 030
336	WS	Samoa	33 953	34 189	253 174	258 211
337	SB	Solomon Islands	330 000	13 861 594	829 515	10 656 379
340	CX	Christmas Islands	16	35 004 043	1 435	5 110 076
342	CC	Cocos (keeling) Islands	0	1 024	0	9 382
343	TK	Tokelau	16 800	28 327	67 200	223 322
391	TL	East Timor	30 258	856 041	7 164	1 424 914
411	US	United States	594 936 358	6 465 512 345	1 166 147 890	10 813 206 299
412	CA	Canada	268 780 836	3 138 219 929	236 902 491	2 015 826 462
421	MX	Mexico	3 795 286	97 675 514	38 435 005	412 670 146
422	GT	Guatemala	92	51 100 333	10 572	41 129 481
423	HN	Honduras	511 299	2 271 176	269 971	1 226 144
424	NI	Nicaragua	492	25 534	3 908	103 727
425	PA	Panama	5 719 808	95 179 218	3 340 200	75 544 298
426	CU	Cuba	159	434 191	113 676	1 689 439
427	CB	Curacao	0	5	0	26
428	SR	Suriname	430 700	7 170 337	158 671	3 215 064
431	CL	Chile	6 885 803	775 119 669	13 205 478	372 261 526
432	VE	Venezuela	522	168 850	31 215	862 663
433	AR	Argentina	268 694 247	3 527 568 403	120 120 299	1 585 965 703
434	BR	Brazil	259 507 735	2 768 383 245	217 049 474	1 898 064 770
435	CO	Colombia	3 680 037	28 877 964	2 021 306	31 955 817
436	BO	Bolivia	0	231 254	0	311 141
437	UY	Uruguay	374 835	25 076 641	301 501	17 122 625
438	PY	Paraguay	315 058	55 120 074	711 940	28 607 511
441	EC	Ecuador	260 825	1 560 217	620 134	6 478 790
442	PE	Peru	3 124 120	79 396 822	4 374 488	51 388 623
443	GY	Guyana	0	304 478	0	300 961
444	TT	Trinidad And Tobago	852 945	68 629 923	371 685	33 600 996
445	BS	Bahamas	231 074	1 699 097	115 538	810 214
446	JM	Jamaica	19 010	2 318 782	50 227	1 463 167
447	PR	Puerto Rico	245 066	21 757 855	1 415 788	18 442 091
448	BZ	Belize	2 605 489	2 733 476	3 528 100	3 958 452
449	DO	Dominican Republic	1 039 730	20 532 158	395 054	9 298 911
450	SV	El Salvador	430	4 035 146	4 737	1 750 264
451	CR	Costa Rica	237 650	2 649 358	1 054 269	9 421 731
452	HT	Haiti	3 373 928	17 524 745	1 578 327	7 801 429
453	BB	Barbados	204 030	2 159 420	96 686	988 362
454	AG	Antigua And Barbuda	4 901 001	11 479 110	4 750 063	14 605 510
455	AI	Anguilla	0	41 486	0	72 744

I.4. IMPOR MENURUT NEGARA ASAL / IMPORT BY COUNTRY OF ORIGIN  
 \*\*\* DESEMBER/DECEMBER 2011 \*\*\*

Country Code	Negara Asal Country of origin	Berat bersih / Net weight (Kg)		Nilai / Value C.I.F ( U S \$ )	
		Bulan ini	Kumulatif	Bulan ini	Kumulatif
		Current month	Cum. Jan. to date	Current month	Cum. Jan. to date
457	BM Bermuda	2 892 001	8 212 001	2 250 001	4 150 001
458	CV Cape Verde	22 248	699 153	19 005	279 455
459	KY Cayman Islands	3 007	7 952	128 583	143 257
460	DM Dominica	1 055 880	1 230 952	507 760	610 982
461	FK Falkland Islands (malvinas)	0	3	0	1 820
462	GF French Guiana	0	26 098	0	23 616
463	PF French Polynesia	0	53 966	0	29 826
464	GL Greenland	0	252 287	0	1 211 018
465	GD Grenada	87 744	87 873	43 981	47 611
466	MQ Martinique	0	229 670	0	59 714
467	AN Netherlands Antilles	7 593	1 032 214	9 704	5 312 309
468	NF Norfolk Islands	13 200	134 836	85 494	777 069
469	LC Saint Lucia	0	1	0	107
470	SM San Marino	0	408	0	10 198
472	GP Guadeloupe	0	3	0	597
473	KN Saint Kitts And Nevis	0	1	0	1
511	GB United Kingdom	41 221 251	766 486 527	98 378 519	1 173 933 806
512	NL Netherlands	25 589 268	317 391 429	92 259 321	808 498 473
513	FR France	43 276 283	409 257 162	274 506 512	2 004 633 370
514	DE Germany, Fed. Rep. Of	67 029 422	790 056 793	284 915 634	3 393 814 360
515	AT Austria	19 384 640	71 009 062	47 891 151	396 406 829
516	BE Belgium	37 818 690	336 734 031	51 534 885	593 637 272
517	CH Switzerland	4 765 531	61 039 576	61 817 201	623 961 092
518	LU Luxembourg	419 825	5 014 091	352 690	7 886 828
519	GI Gibraltar	0	2	0	17
520	MC Monaco	568	11 702	11 976	301 713
521	DK Denmark	1 205 837	28 626 085	12 517 233	176 244 130
522	NO Norway	20 547 964	196 151 919	25 773 827	241 971 065
523	SE Sweden	21 384 026	187 578 358	96 955 725	886 184 637
524	FI Finland	5 045 975	69 365 457	44 238 983	500 096 435
525	IE Ireland	3 450 048	43 031 192	7 048 222	107 875 169
526	IT Italy	59 657 776	414 244 299	133 923 229	1 222 843 935
527	ES Spain	7 435 660	110 812 553	34 176 991	379 558 352
528	PT Portugal	715 039	26 107 959	1 657 209	53 143 631
529	IS Iceland	59 011	730 120	194 272	3 120 219
530	MS Montserrat	0	534	0	54 199
531	GR Greece	8 173 232	87 085 043	11 805 456	67 650 682
533	AD Andorra	30 005 600	30 091 640	12 752 380	13 276 748
534	LI Liechtenstein	857	9 870	26 560	100 074
540	CD Democratic Republic Of The Congo	0	1 315 169	0	3 077 009
542	HU Hungary	780 358	3 529 356	37 468 024	341 172 147
543	PL Poland	5 153 982	44 182 173	8 837 619	100 843 948
544	RO Romania	1 148 575	41 462 331	3 634 702	39 030 055
545	BG Bulgaria	9 374 139	95 653 473	3 466 393	35 057 806
547	YU Yugoslavia	0	214	0	2 152
548	AL Albania	56	273 829	3 383	597 809
549	AM Armenia	0	2 452	0	57 065
550	AZ Azerbaijan	133 211 877	2 053 664 623	111 693 255	1 760 787 875
551	BY Belarus	59 499 313	324 704 188	32 316 478	159 642 485
552	KZ Kazakhstan	574 480	18 977 238	1 156 036	24 984 962
553	KG Kyrgyzstan	17	523 229	2 347	1 435 782
554	MD Moldova, Republic Of	359	20 907	13 687	205 166
555	TJ Tajikistan	0	994 224	0	2 045 177
556	TM Turkmenistan	96	153 459	3 442	481 369
557	UA Ukraine	98 310 614	982 119 193	59 094 532	701 622 954
558	UZ Uzbekistan	55	825 835	509	2 187 436
559	LT Lithuania	27 308 213	56 150 119	10 828 775	26 770 971
560	LV Latvia	25 339	42 575 442	26 962	22 865 814
561	EE Estonia	497 025	2 987 475	216 010	2 772 204
562	GE Georgia	3 576	919 433	20 820	3 553 842
563	HR Croatia	113 441	1 833 812	298 482	4 752 850
564	BA Bosnia And Herzegovina	42	55 554	2 474	155 749
565	MT Malta	75	23 539 416	3 343	16 400 544
566	SK Slovakia	109 795	1 634 481	690 603	11 556 174
567	SI Slovenia	124 092	4 393 134	898 616	25 972 459
568	CZ Czech Republic	1 422 455	22 205 200	15 852 656	94 300 985
569	GS South Georgia And The South Sa	12	10 151	459	100 913
570	MK Rep. Of Macedonia	83	5 390	5 789	190 703
571	FO Faeroe Islands	0	5	0	5
572	RU Russia Federation	367 847 079	2 517 682 259	249 675 607	1 680 866 838
573	RS Serbia	22 269	177 609	80 100	7 562 645
574	ME Montenegro	0	17	0	1 279
<b>TOTAL IMPORT</b>		<b>11 376 313 248</b>	<b>128 221 634 466</b>	<b>16 475 570 731</b>	<b>177 435 555 736</b>

**I.5. IMPOR MENURUT PROPINSI DAN PELABUHAN BONGKAR**  
**IMPORT BY PROVINCE AND PORT OF IMPORTATION**  
**\*\*\* DESEMBER/DECEMBER 2011 \*\*\***

Kode	Pelabuhan Bongkar Port of Importation	Berat bersih / Net weight (Kg)		Nilai / Value C.I.F (U S \$)	
		Bulan ini Current month	Kumulatif Cum. Jan. to date	Bulan ini Current month	Kumulatif Cum. Jan. to date
<b>ACEH</b>		<b>11 782 890</b>	<b>197 666 000</b>	<b>63 079 131</b>	<b>114 166 061</b>
104	IDLAW Lhok Seumawe	0	98 418 203	0	27 711 102
106	IDLAS Langsa, Sumatra	0	139 501	0	115 036
108	IDMEQ Meulaboh	11 782 890	12 782 658	63 079 131	63 778 967
117	IDKRU Krueng R. Malahayati	0	30 527 485	0	16 671 963
118	IDKLS Kuala Langsa	0	3 238 153	0	3 914 911
119	IDLHK Lhok Nga	0	52 560 000	0	1 974 082
<b>SUMATERA UTARA</b>		<b>638 248 655</b>	<b>6 717 987 657</b>	<b>472 012 649</b>	<b>4 953 461 841</b>
141	IDPSU Pangkalan Susu	0	911 190	0	19 946 845
143	IDTPR Tanjung Pura	0	40 800	0	59 976
144	IDBLW Belawan	589 660 439	6 084 589 099	448 313 831	4 606 471 490
145	IDTJB Tanjung Balai Asahan	5 406 303	52 166 167	2 701 401	33 721 750
159	IDS LG Sibolga	0	483 519	0	7 561 847
165	IDPTE Pulau Tello	0	1 554	0	2 774
166	IDMES Medan / Polonia (u)	37 753	1 361 997	1 252 797	29 879 088
169	IDKPN Kotapinang, Baru	0	118 650	0	1 337 866
170	IDKTJ Kuala Tanjung	43 144 160	578 314 681	19 744 620	254 480 205
<b>SUMATERA BARAT</b>		<b>131 767 521</b>	<b>1 300 782 052</b>	<b>114 406 756</b>	<b>1 076 738 138</b>
191	IDTBY Padang/tl.bayur	131 767 018	1 300 779 272	114 152 423	1 075 140 641
192	IDPDG Padang / Tabing (u)	503	2 780	254 333	1 597 497
<b>RIAU</b>		<b>238 506 650</b>	<b>3 308 099 001</b>	<b>149 555 281</b>	<b>2 039 386 619</b>
225	IDDUM Dumai	154 979 411	2 144 676 146	88 498 591	1 175 177 629
226	IDTMD Tanjung Medang	0	2 000 000	0	18 738
228	IDBLS Bengkalis	1 098 561	5 691 899	568 397	2 756 771
230	IDSPA Selat Panjang	18 593	209 564	10 583	148 814
231	IDSSI Siak Sri Indrapura	401 796	1 254 603	265 851	875 080
233	IDPEK Pekanbaru (rumbai)	2 404 868	24 883 725	6 136 595	79 994 822
235	IDSUQ Sungai Guntung	99 258	40 852 739	328 466	33 370 967
242	IDTEM Tembilahan	491 665	16 598 931	770 324	14 318 888
261	IDPKU Simpang Tiga (u)	2 076	16 492	12 002	13 026 903
273	IDPAK Pekan Baru	5 448 569	89 237 785	6 015 058	51 719 941
277	IDBUN Buatan	34 427 328	412 481 464	20 990 794	262 649 553
278	IDP WG Perawang, Sumatra	39 134 525	570 195 653	25 958 620	405 328 513
<b>JAMBI</b>		<b>17 596 215</b>	<b>178 690 417</b>	<b>17 216 795</b>	<b>179 304 232</b>
291	IDKTK Kuala Tungkal	10 744 533	103 112 771	3 480 436	80 512 025
292	IDMSA Muara Sabak	2 849 095	55 388 539	5 247 050	63 043 175
293	IDDJM Jambi	4 002 587	20 189 107	8 489 309	35 749 032
<b>SUMATERA SELATAN</b>		<b>87 165 086</b>	<b>601 451 787</b>	<b>60 972 028</b>	<b>553 906 614</b>
326	IDPLA Palembang - Plaju	0	1 593 662	0	1 137 565
332	IDSUN Sungsang	0	65	0	2 322
334	IDPLM Sm.badaruddin (u)	3 874	18 213	218 866	527 698
340	IDMRI Musi River/boom Baru	87 161 212	599 839 847	60 753 162	552 239 029
<b>BENGKULU</b>		<b>998 435</b>	<b>21 597 662</b>	<b>655 222</b>	<b>33 206 492</b>
361	IDBKU Bengkulu	998 435	21 596 911	655 222	32 638 152
366	IDPBA Pulau Baai	0	751	0	568 340
<b>LAMPUNG</b>		<b>342 077 168</b>	<b>3 556 621 547</b>	<b>281 568 994</b>	<b>2 907 118 101</b>
364	IDKTA Kota Agung	190 075 043	1 469 325 912	138 895 453	1 247 767 353
395	IDPJG Panjang	152 002 125	2 087 295 616	142 673 541	1 659 348 898
397	IDTKG Branti (u)	0	19	0	1 850
<b>BANGKA BELITUNG</b>		<b>5 828 260</b>	<b>60 908 536</b>	<b>32 826 151</b>	<b>91 603 301</b>
321	IDMUO Muntok	577 000	7 737 000	3 242 060	15 207 991
323	IDPGX Pangkal Balam	4 099 260	42 258 718	6 895 272	39 620 088
327	IDTOL Toboali	188 000	188 000	17 100 000	17 100 000
328	IDTPD Tanjung Pandan	964 000	7 984 986	5 588 819	15 401 772
335	IDPGK Pangkal Pinang (u)	0	3 372	0	172 471
339	IDBLJ Belinju	0	2 736 460	0	4 100 979
<b>KEPULAUAN RIAU</b>		<b>476 905 487</b>	<b>5 046 354 163</b>	<b>1 002 210 435</b>	<b>11 055 205 409</b>
248	IDTBK Tg Balai Karimun	11 519 891	62 311 433	20 156 888	158 762 416
249	IDPSS Pulau Sambu	16 266 553	616 267 590	10 884 020	513 801 853
250	IDTAN Tanjung Uban	127 384 313	878 022 162	130 727 727	1 214 586 131
251	IDTPN Tanjung Pinang	27 529 372	35 611 168	29 979 988	42 633 012
252	IDTER Terempa	0	2 099 490	0	14 842 841
253	IDPEU Penuba	25 000	225 650	4 500	41 750
254	IDTBT Tanjung Batu, Riau	1 199 320	4 164 115	3 212 329	21 969 698
257	IDBPD Belakang Padang	0	261 488	0	4 274 319
258	IDBTU Batu Ampar	166 104 436	1 859 408 493	443 328 283	4 964 560 439

I.5. IMPOR MENURUT PROPINSI DAN PELABUHAN BONGKAR  
IMPORT BY PROVINCE AND PORT OF IMPORTATION  
\*\*\* DESEMBER/DECEMBER 2011 \*\*\*

Kode	Pelabuhan Bongkar Port of Importation	Berat bersih / Net weight (Kg)		Nilai / Value C.I.F (U S \$)	
		Bulan ini Current month	Kumulatif Cum. Jan. to date	Bulan ini Current month	Kumulatif Cum. Jan. to date
260	IDDAS Singkep - Dabo	251 745	1 143 131	189 848	1 194 888
262	IDTNJ Kijang (u)	1 027	31 283	3 169	265 691
265	IDSKP Sekupang	36 790 293	394 705 384	251 068 058	2 948 875 438
267	IDKAB Kabil/panau	89 730 677	1 190 886 156	72 853 112	647 260 549
269	IDUNA Udang Natuna	0	22 253	0	9 717
271	IDBTH Hang Nadim (u)	102 860	1 194 367	39 802 513	522 126 667
<b>DKI JAKARTA</b>		<b>2 951 778 582</b>	<b>33 988 856 709</b>	<b>8 165 880 119</b>	<b>88 692 738 683</b>
431	IDTPP Tanjung Priok	2 926 262 034	33 608 734 097	7 040 406 309	77 260 815 540
432	IDKLB Kalibaru	12 940 300	258 251 361	4 233 308	184 052 696
433	IDJKT Jakarta / Pasar Ikan	1 624 151	6 455 390	5 052 498	18 815 867
434	IDCGK Sukarno Hatta (u)	10 837 075	114 564 647	1 093 741 196	11 047 937 901
436	IDHLP Hlm. Perdana Kusuma	115 022	851 214	22 446 808	181 116 679
<b>JAWA BARAT</b>		<b>445 239 245</b>	<b>3 790 625 191</b>	<b>429 879 643</b>	<b>3 462 980 737</b>
463	IDCBN Cirebon/pengung	4 864 933	135 994 924	9 460 598	45 328 051
466	IDBDO Husein Sastranegara	57 704	407 494	895 155	5 998 307
467	IDBLG Balongan	440 316 608	3 654 162 529	419 523 890	3 411 475 653
468	IDBND Bandung(ptt/gd Bage)	0	60 241	0	178 665
470	IDCRB Cirebon (ptt)	0	3	0	61
<b>JAWA TENGAH</b>		<b>962 083 419</b>	<b>13 272 370 830</b>	<b>973 550 107</b>	<b>13 027 058 250</b>
494	IDTES Tanjung Emas	262 350 401	3 622 367 739	365 021 502	4 904 793 083
495	IDCXP Cilacap	695 937 909	9 606 963 522	603 020 509	8 093 249 619
496	IDSRG Achmad Yani (u)	6 499	108 990	78 091	1 605 939
497	IDSMR Semarang (ptt)	3 784 067	42 888 718	1 645 610	21 200 313
498	IDSOC Jebres/adi Sumarmo	4 543	41 861	3 784 395	6 209 296
<b>D I YOGYAKARTA</b>		<b>2 571</b>	<b>22 138</b>	<b>130 095</b>	<b>1 262 284</b>
531	IDJOG Adi Sucipto (u)	2 571	21 915	130 095	1 262 201
532	IDJOK Yogyakarta (ptt)	0	223	0	83
<b>JAWA TIMUR</b>		<b>1 966 162 345</b>	<b>26 865 069 272</b>	<b>1 818 955 192</b>	<b>23 003 767 092</b>
561	IDTUB Tuban	136 491 767	5 037 838 186	135 032 077	4 573 526 639
562	IDGRE Gresik	195 672 418	2 973 582 783	170 821 074	1 339 940 012
563	IDTPE Tanjung Perak	1 516 234 335	17 799 331 202	1 388 883 899	15 721 726 665
564	IDPAZ Pasuruan	0	180 835 670	0	166 318 677
566	IDPRN Panarukan	0	258 027 446	0	241 206 770
567	IDBJU Banyuwangi	115 920 912	488 531 142	71 954 456	431 098 268
573	IDPAC Pacitan	0	162 479	0	231 444
575	IDSAM Sampang	77 301	596 917	233 935	8 347 286
576	IDKLG Kalianget	169 152	90 729 252	7 657 400	18 052 050
582	IDSPK Sepekan	0	1 911 432	0	15 831 371
587	IDSUB Surabaya /juanda (u)	965 783	8 253 905	41 972 162	471 683 445
588	IDSUR Surabaya (ptt)	630 677	4 268 737	2 400 189	14 196 437
591	IDMAD Madiun / Iswahyudi	0	121	0	316 528
594	IDSUP Sumenep, Madura	0	21 000 000	0	1 291 500
<b>BANTEN</b>		<b>1 366 791 258</b>	<b>14 948 628 873</b>	<b>1 028 574 017</b>	<b>10 535 836 581</b>
461	IDMRK Merak	759 416 912	7 278 835 611	699 481 963	6 904 507 263
471	IDTLN Tanjung Leneng	6 476 818	41 773 988	12 109 682	81 521 117
473	IDCGD Cigading	600 897 528	7 628 019 274	316 982 372	3 549 808 201
<b>B A L I</b>		<b>15 322 990</b>	<b>869 184 239</b>	<b>26 271 637</b>	<b>1 048 866 557</b>
613	IDBOA Banoa/loloan	14 928 078	854 194 884	16 706 218	911 802 988
617	IDSNR Sanur	0	479	0	38 114
618	IDCBW Celukan Bawang	0	10 680 346	0	14 479 703
620	IDDPS Ngurah Rai (u)	394 912	4 308 530	9 565 419	122 545 752
<b>NUSA TENGGARA BARAT</b>		<b>12 784 032</b>	<b>115 264 956</b>	<b>41 195 991</b>	<b>356 415 129</b>
655	IDBMU Bima	6 115 102	71 020 691	26 732 407	306 806 654
660	IDLEM Lembar	5 160 375	33 433 820	13 591 444	45 039 764
661	IDAMI Mataram / Selaparang	67	753	234	14 319
663	IDBDS Badas Sumbawa	1 508 488	10 809 692	871 906	4 554 392
<b>NUSA TENGGARA TIMUR</b>		<b>26 500</b>	<b>26 683 123</b>	<b>5 859</b>	<b>14 072 322</b>
681	IDKOE Kupang / El-tari (u)	0	974	0	251 250
683	IDMOF Maumere	0	2 399 762	0	1 705 742
685	IDWGP Waingapu	0	23 900 000	0	12 035 150
686	IDATA Atapupu	26 500	382 387	5 859	80 180
<b>KALIMATAN BARAT</b>		<b>27 530 596</b>	<b>263 402 871</b>	<b>31 657 555</b>	<b>298 713 918</b>
714	IDPON Pontianak	22 443 269	180 572 993	24 517 782	207 553 598
715	IDKTG Ketapang K. Barat	786 107	1 753 044	2 576 208	4 853 960
721	IDKDW Kendawangan	2 456 097	60 943 523	2 622 606	66 620 951

**I.5. IMPOR MENURUT PROPINSI DAN PELABUHAN BONGKAR**  
**IMPORT BY PROVINCE AND PORT OF IMPORTATION**  
**\*\*\* DESEMBER/DECEMBER 2011 \*\*\***

Kode	Pelabuhan Bongkar Port of Importation	Berat bersih / <i>Net weight (Kg)</i>		Nilai / <i>Value C.I.F ( U S \$ )</i>	
		Bulan ini <i>Current month</i>	Kumulatif <i>Cum. Jan. to date</i>	Bulan ini <i>Current month</i>	Kumulatif <i>Cum. Jan. to date</i>
722	IDPNK Supadio (u)		5 982	0	695 156
723	IDTKA Telok Air	1 834 812	17 226 999	1 936 000	16 648 345
724	IDSTT Sintete	10 311	746 156	4 959	1 282 944
726	IDENT Entikong	0	2 154 174	0	1 058 964
<b>KALIMANTAN TENGAH</b>		<b>25 873 240</b>	<b>55 764 485</b>	<b>17 425 311</b>	<b>88 789 814</b>
743	IDPKN Pangkalan Bun	12 634	2 322 675	46 055	6 579 202
744	IDKUM Kumai	357 256	5 509 500	1 407 367	17 152 054
746	IDSMD Sampit	24 620 050	45 989 962	13 138 976	57 830 089
750	IDPPS Pulang Pisau	883 300	1 766 768	2 832 913	5 668 231
751	IDTSB Teluk Sebangau	0	175 580	0	1 560 238
<b>KALIMANTAN SELATAN</b>		<b>414 699 248</b>	<b>3 018 756 525</b>	<b>439 110 770</b>	<b>3 332 154 236</b>
771	IDBAN Banjarmasin	68 574 073	343 242 851	94 563 128	735 041 144
773	IDKTB Kotabaru	346 044 238	2 673 773 567	344 312 601	2 593 688 118
775	IDBLC Batu Licin	0	1 505 200	0	2 327 217
779	IDASA Asam Asam	80 937	234 907	235 041	1 097 757
<b>KALIMANTAN TIMUR</b>		<b>940 561 586</b>	<b>7 071 163 575</b>	<b>903 748 302</b>	<b>7 216 737 393</b>
803	IDBPP Balikpapan	743 871 063	5 714 534 589	718 497 402	5 572 562 190
805	IDSRD Samarinda	71 948 192	423 835 976	47 765 109	513 100 199
806	IDTRD Tanjung Redep	0	28 700 000	0	21 054 507
807	IDTJS Tanjung Selor	0	23 240 000	0	136 507
808	IDLIN Lingkas Tarakan	0	138 482 295	0	68 381 073
809	IDNNX Nunukan	27 100 000	165 429 624	174 334	2 621 443
812	IDBYQ Bunyu	0	83 789 280	0	413 907
813	IDTSG Tanjung Sangata	97 282 780	476 408 420	114 372 777	742 554 507
814	IDBPN Sepinggang (u)	359 551	4 228 578	22 938 680	257 911 035
815	IDTRK Tarakan (u)	0	18	0	2 130
817	IDBTG Bontang	0	12 514 795	0	37 999 895
<b>SULAWESI UTARA</b>		<b>32 941 282</b>	<b>136 827 722</b>	<b>28 009 639</b>	<b>144 384 144</b>
835	IDBIT Bitung	32 941 282	136 826 771	28 009 639	144 372 023
843	IDMDC Sam Ratulangi (u)	0	951	0	12 121
<b>SULAWESI TENGAH</b>		<b>0</b>	<b>23 666 816</b>	<b>0</b>	<b>13 148 219</b>
867	IDPSJ Posso	0	1 003 627	0	1 257 009
877	IDPAT Pantoloan	0	22 663 189	0	11 891 210
<b>SULAWESI SELATAN</b>		<b>123 984 236</b>	<b>1 761 135 365</b>	<b>91 055 515</b>	<b>1 398 895 572</b>
892	IDPAP Pare-pare	6 280 166	40 184 987	4 751 524	32 042 031
893	IDUJU Ujungpandang	94 590 633	1 328 427 436	65 096 580	1 072 073 379
897	IDMLI Malili, Sulawesi	23 112 837	380 396 603	21 201 818	292 424 758
898	IDBKI Biring Kassi	0	12 000 000	0	636 000
904	IDUPG Hasanuddin (u)	600	1 264	5 593	92 002
907	IDSQR Soroako	0	125 075	0	1 627 402
<b>SULAWESI TENGGARA</b>		<b>30 409 428</b>	<b>200 353 012</b>	<b>31 809 067</b>	<b>204 163 233</b>
921	IDBUW Bau-bau	28 218 295	186 129 651	30 408 934	182 112 048
922	IDKDR Kendari	2 191 133	14 223 361	1 400 133	22 051 185
<b>GORONTALO</b>		<b>2 000 000</b>	<b>26 954 315</b>	<b>1 278 000</b>	<b>29 896 432</b>
841	IDGOR Gorontalo	2 000 000	26 954 315	1 278 000	29 896 432
<b>MALUKU</b>		<b>27 361 557</b>	<b>347 979 531</b>	<b>26 970 158</b>	<b>362 328 128</b>
946	IDAMB Ambon	27 356 857	333 594 555	26 951 941	340 881 335
949	IDLUV Tual	4 700	14 384 976	18 217	21 446 793
<b>MALUKU UTARA</b>		<b>3 395 033</b>	<b>29 491 006</b>	<b>2 225 000</b>	<b>45 979 847</b>
942	IDTTE Ternate	3 395 033	24 063 241	2 225 000	40 300 910
943	IDLAB Labuha Maluku	0	57 294	0	51 337
962	IDOBI Obi Island	0	5 370 471	0	5 627 600
<b>PAPUA BARAT</b>		<b>4 211 886</b>	<b>24 157 057</b>	<b>4 353 396</b>	<b>40 325 979</b>
971	IDSOR Sorong	4 211 886	24 153 206	4 353 396	40 297 165
976	IDFKQ Fak-fak	0	3 851	0	28 814
<b>PAPUA</b>		<b>72 277 847</b>	<b>395 118 033</b>	<b>218 981 916</b>	<b>1 112 944 378</b>
974	IDJYP Jayapura	0	6 310	0	3 723 532
979	IDMKQ Merauke	0	102 062	0	56 134
980	IDTIM Amamapare	72 277 847	379 414 069	218 981 916	1 099 219 460
983	IDDJJ Jayapura / Sentani	0	15 595 592	0	9 945 252
<b>TOTAL IMPORT</b>		<b>11 376 313 248</b>	<b>128 221 634 466</b>	<b>16 475 570 731</b>	<b>177 435 555 736</b>

**I.6 IMPOR KOMODITI MENURUT NEGARA ASAL / IMPORT BY COUNTRY OF ORIGIN  
DAN LIMA GOLONGAN BARANG (SITC) UTAMA / AND FIVE MAJOR SITC COMMODITY GROUP  
\*\* DESEMBER / DECEMBER 2011 \*\***

Negara Asal/SITC/Uraian Golongan Barang Country of Origin/SITC/group Description	Berat Bersih / Net Weight (Kg)		Nilai CIF / CIF Value (US\$)	
	Bulan ini Current month	Kumulatif Cum. Jan to date	Bulan ini Current month	Kumulatif Cum. Jan to date
<b>JAPAN</b>				
782 Motor Vehicle For The Transportation Of Goods	19 836 482	180 996 472	225 091 922	2 074 596 938
723 Civil Engineering And Contractor Plants And Equipments/parts	19 496 845	183 494 929	134 800 599	1 304 059 164
673 Flat Rolled Products, Not Clad	86 606 718	990 793 409	85 474 889	968 482 400
713 Internal Combustion Piston Engines And Parts	6 650 932	58 742 815	104 034 010	927 961 480
784 Parts And Accessories Of The Motor Vehicles	6 254 463	66 983 515	79 927 655	917 061 972
LAINNYA	242 577 860	2 640 104 974	1 234 611 492	13 244 450 289
<b>SUB TOTAL</b>	<b>381 423 300</b>	<b>4 121 116 114</b>	<b>1 863 940 567</b>	<b>19 436 612 243</b>
<b>HONG KONG</b>				
764 Telecommunication Equipments And Parts	899 306	13 522 432	30 899 700	662 114 544
652 Cotton Fabrics, Woven	2 383 236	20 019 954	25 021 536	230 788 165
655 Knitted Or Crocheted Fabrics	2 977 761	23 468 107	26 687 363	227 052 873
776 Thermionic, Cold Cathode, And Photo Cathode Valves/tubes	86 264	2 873 062	10 284 927	139 797 989
772 Electrical Apparatus For Making And Breaking Electrical Circuits	371 549	3 232 713	8 330 997	116 443 777
LAINNYA	19 339 308	180 958 147	109 027 032	1 089 045 992
<b>SUB TOTAL</b>	<b>26 057 424</b>	<b>244 074 415</b>	<b>210 251 555</b>	<b>2 465 243 340</b>
<b>KOREA, DEM. PEOPLE'S REP.</b>				
511 Hydrocarbon And Their Halogenated, Nitrated Derivatives	0	13 877 164	0	18 489 533
335 Residual Petroleum Products, And Related Materials	2 001 334	5 002 027	2 471 647	6 302 572
334 Petroleum Products, Refined	0	2 001 984	0	2 572 466
512 Alcohols,phenols,phenol-alcohols And Their Halogenated	0	1 000 490	0	1 780 872
572 Polimers Of Styrene In Primary Forms	0	363 000	0	677 630
LAINNYA	103 765	785 944	731 737	2 054 033
<b>SUB TOTAL</b>	<b>2 105 099</b>	<b>23 030 609</b>	<b>3 203 384</b>	<b>31 877 106</b>
<b>KOREA, REPUBLIC OF</b>				
334 Petroleum Products, Refined	551 584 371	5 604 474 533	515 460 735	5 272 314 043
673 Flat Rolled Products, Not Clad	74 549 642	824 366 894	55 868 074	630 475 277
655 Knitted Or Crocheted Fabrics	4 032 966	46 549 565	39 425 713	464 672 753
232 Synthetic Rubber Latex, Synthetic/reclaimed Rubber	10 881 047	112 612 304	37 544 596	403 328 834
764 Telecommunication Equipments And Parts	533 134	7 683 302	21 027 343	365 065 919
LAINNYA	380 531 595	2 478 502 478	664 974 047	5 863 893 039
<b>SUB TOTAL</b>	<b>1 022 112 755</b>	<b>9 074 189 076</b>	<b>1 334 300 508</b>	<b>12 999 749 865</b>
<b>TAIWAN</b>				
334 Petroleum Products, Refined	31 501 771	394 704 485	32 710 384	403 752 492
673 Flat Rolled Products, Not Clad	35 142 553	320 590 163	28 947 958	266 239 205
764 Telecommunication Equipments And Parts	795 535	4 990 970	53 468 801	197 153 190
655 Knitted Or Crocheted Fabrics	1 252 761	19 574 255	13 960 088	190 729 768
653 Fabrics, Woven, Of Man-made Fibres	1 244 829	16 295 243	15 367 602	184 177 247
LAINNYA	98 660 849	1 404 112 244	269 291 552	3 017 490 610
<b>SUB TOTAL</b>	<b>168 598 298</b>	<b>2 160 267 360</b>	<b>413 746 385</b>	<b>4 259 542 512</b>
<b>CHINA</b>				
764 Telecommunication Equipments And Parts	8 417 051	90 534 394	258 667 384	2 999 482 440
752 Automatic Data Processing Machines And Their Units	2 176 416	29 051 123	127 152 554	1 535 153 628
334 Petroleum Products, Refined	175 922	701 846 313	292 014	715 896 910
778 Electrical Machinery And Apparatus	10 249 587	108 603 354	63 892 510	640 777 676
652 Cotton Fabrics, Woven	3 657 767	57 776 383	37 620 634	625 219 786
LAINNYA	1 071 686 657	11 159 597 503	1 828 559 578	19 695 656 923
<b>SUB TOTAL</b>	<b>1 096 363 400</b>	<b>12 147 409 070</b>	<b>2 316 184 674</b>	<b>26 212 187 363</b>
<b>MONGOLIA</b>				
793 Ships, Boats, And Floating Structures	0	24 258 000	0	2 100 000
278 Other Crude Minerals	0	100 000	0	38 500
724 Textile/leather Machinery And Parts	0	4 577	0	35 263
728 Other Machines And Equipment Specialized For Particular Industry	0	49	0	4 823
776 Thermionic, Cold Cathode, And Photo Cathode Valves/tubes	0	3	0	2 751
LAINNYA	0	28	0	3 610
<b>SUB TOTAL</b>	<b>0</b>	<b>24 362 657</b>	<b>0</b>	<b>2 184 947</b>
<b>MACAU</b>				
851 Footwears	104 518	168 040	947 140	1 548 432
651 Textile Yarns	856	99 153	8 153	824 367
741 Heating And Cooling Equipments And Parts	0	140 684	0	731 988
655 Knitted Or Crocheted Fabrics	26 436	68 017	255 470	601 902
611 Leathers	11 078	19 946	225 924	414 867
LAINNYA	114 775	210 100	1 122 369	1 895 012
<b>SUB TOTAL</b>	<b>257 663</b>	<b>705 940</b>	<b>2 559 056</b>	<b>6 016 568</b>

**I.6 IMPOR KOMODITI MENURUT NEGARA ASAL / IMPORT BY COUNTRY OF ORIGIN  
 DAN LIMA GOLONGAN BARANG (SITC) UTAMA / AND FIVE MAJOR SITC COMMODITY GROUP  
 \*\* DESEMBER / DECEMBER 2011 \*\***

Negara Asal/SITC/Uraian Golongan Barang <i>Country of Origin/SITC/group Description</i>	Berat Bersih / <i>Net Weight (Kg)</i>		Nilai CIF / <i>CIF Value (US\$)</i>	
	Bulan ini <i>Current month</i>	Kumulatif <i>Cum. Jan to date</i>	Bulan ini <i>Current month</i>	Kumulatif <i>Cum. Jan to date</i>
<b>PAPUA NEW GUINEA</b>				
283 Copper Ores And Concentrates	21 600 000	32 900 000	67 706 728	103 042 567
072 Cocoa	165 000	3 279 979	503 040	10 719 266
282 Waste And Scrap Metal Of Iron/steel	164 860	19 513 964	93 970	8 169 446
793 Ships, Boats, And Floating Structures	0	132 000	0	5 778 750
292 Crude Vegetable Materials	47 440	680 613	718 697	3 879 212
LAINNYA	282 992	2 288 367	241 184	6 019 018
SUB TOTAL	22 260 292	58 794 923	69 263 619	137 608 259
<b>THAILAND</b>				
781 Passengger Motor Cars	3 231 053	87 785 813	39 569 084	993 358 311
061 Sugar, Molasses, And Honey	82 188 100	1 165 876 577	53 808 520	822 273 760
784 Parts And Accessories Of The Motor Vehicles	6 092 733	92 672 548	54 518 062	788 260 371
042 Rice	90 271 400	938 695 680	57 158 060	533 001 871
723 Civil Engineering And Contractor Plants And Equipments/parts	11 937 301	105 388 650	56 858 534	483 128 385
LAINNYA	416 829 401	4 869 840 441	562 946 121	6 785 092 466
SUB TOTAL	610 549 988	7 260 259 709	824 858 381	10 405 115 164
<b>SINGAPORE</b>				
334 Petroleum Products, Refined	1 091 909 582	15 087 889 771	1 070 814 569	15 201 470 390
772 Electrical Apparatus For Making And Breaking Electrical Circuits	1 185 791	15 590 102	56 811 373	783 766 334
793 Ships, Boats, And Floating Structures	32 393 144	284 760 357	61 043 354	709 445 530
511 Hydrocarbon And Their Halogenated, Nitrated Derivatives	46 716 642	450 005 184	59 012 785	608 356 022
776 Thermionic, Cold Cathode, And Photo Cathode Valves/tubes	706 007	6 104 851	63 700 883	577 865 174
LAINNYA	383 859 612	3 373 773 980	796 731 764	8 083 764 872
SUB TOTAL	1 556 770 778	19 218 124 245	2 108 114 728	25 964 668 322
<b>PHILIPPINES</b>				
776 Thermionic, Cold Cathode, And Photo Cathode Valves/tubes	15 764	269 208	4 957 207	76 157 508
764 Telecommunication Equipments And Parts	15 853	185 038	5 338 139	73 644 459
748 Transmission Shafts And Cranks	326 035	3 545 868	5 499 680	52 750 113
282 Waste And Scrap Metal Of Iron/steel	7 819 335	126 148 474	3 008 787	45 668 891
593 Explosive And Pyrotechnic Products	157 774	5 190 249	4 164 460	40 053 411
LAINNYA	10 729 985	183 973 404	51 245 275	564 087 796
SUB TOTAL	19 064 746	319 312 241	74 213 548	852 362 178
<b>MALAYSIA</b>				
334 Petroleum Products, Refined	353 786 854	3 452 891 452	325 526 117	3 211 174 926
333 Petroleum Oil, Crude	127 898 792	1 598 051 510	104 355 680	1 361 727 862
575 Other Plastics In Primary Forms	12 107 400	138 711 510	18 873 446	232 757 820
511 Hydrocarbon And Their Halogenated, Nitrated Derivatives	30 902 547	173 019 165	36 647 584	215 844 843
752 Automatic Data Processing Machines And Their Units	460 608	6 438 738	21 023 351	196 451 475
LAINNYA	371 867 864	4 448 091 201	459 324 560	5 186 910 075
SUB TOTAL	897 024 065	9 817 203 576	965 750 738	10 404 867 001
<b>MYANMAR</b>				
054 Vegetables, Fresh, Chilled, Frozen Or Simply Preserved	816 002	45 525 564	690 957	44 185 401
044 Maize, Unmilled	0	63 785 126	0	20 348 260
592 Starches, Inulin, And Wheat Glutenal Buminoidal Substances; Glues	2 500 000	3 227 693	1 037 500	1 323 166
121 Tobacco, Unmanufactured And Refused	285 405	285 405	1 098 807	1 098 807
792 Aircraft And Associated Equipments And Parts	0	25 573	0	1 000 000
LAINNYA	11 244	4 439 244	98 617	3 323 707
SUB TOTAL	3 612 651	117 288 605	2 925 881	71 279 341
<b>CAMBODIA</b>				
121 Tobacco, Unmanufactured And Refused	299 668	1 529 144	854 905	3 357 685
845 Articles Of Apparel	4 164	31 084	158 065	1 216 873
851 Footwears	371	30 414	12 308	704 227
893 Article Of Plastics	12 872	123 107	53 432	529 859
231 Natural Rubber Latex;natural Rubber And Similar Natural Gums	0	118 080	0	492 394
LAINNYA	7 362	104 020	133 968	1 655 062
SUB TOTAL	324 437	1 935 849	1 212 678	7 956 100
<b>BRUNEI DARUSSALAM</b>				
333 Petroleum Oil, Crude	80 305 000	1 207 888 980	64 610 214	1 004 933 578
512 Alcohols,phenols,phenol-alcohols And Their Halogenated	1 900 000	16 486 210	774 345	6 436 648
282 Waste And Scrap Metal Of Iron/steel	1 384 910	11 427 984	598 510	5 128 039
691 Structures And Parts Of Iron/steel Or Aluminium	0	48 797	0	824 142
723 Civil Engineering And Contractor Plants And Equipments/parts	0	11 016	0	190 017
LAINNYA	240 592	1 130 196	239 768	878 914
SUB TOTAL	83 830 502	1 236 993 183	66 222 837	1 018 391 338

**I.6 IMPOR KOMODITI MENURUT NEGARA ASAL / IMPORT BY COUNTRY OF ORIGIN  
DAN LIMA GOLONGAN BARANG (SITC) UTAMA / AND FIVE MAJOR SITC COMMODITY GROUP  
\*\* DESEMBER / DECEMBER 2011 \*\***

Negara Asal/SITC/Uraian Golongan Barang <i>Country of Origin/SITC/group Description</i>	Berat Bersih / <i>Net Weight (Kg)</i>		Nilai CIF / <i>CIF Value (US\$)</i>	
	Bulan ini <i>Current month</i>	Kumulatif <i>Cum. Jan to date</i>	Bulan ini <i>Current month</i>	Kumulatif <i>Cum. Jan to date</i>
<b>LAO PEOPLE'S DEM. REP.</b>				
071 Coffee And Coffee Substitutes	0	460 800	0	839 040
893 Article Of Plastics	0	33 540	0	121 195
655 Knitted Or Crocheted Fabrics	0	9 195	0	112 441
845 Articles Of Apparel	425	1 490	36 375	90 334
653 Fabrics, Woven, Of Man-made Fibres	0	3 591	0	53 503
LAINNYA	456	4 624	38 262	75 266
SUB TOTAL	881	513 240	74 637	1 291 779
<b>NEPAL</b>				
659 Floor Coverings	0	267	0	35 185
642 Paper And Paperboard Cut To Size/shape And Article Of Papers	0	796	0	11 243
898 Musical Instrument And Parts/accessories	0	525	0	2 701
845 Articles Of Apparel	0	8	0	1 141
896 Works Of Art, Collectors Pieces And Antiques	0	265	0	509
LAINNYA	0	85	0	1 582
SUB TOTAL	0	1 946	0	52 361
<b>BHUTAN</b>				
782 Motor Vehicle For The Transportation Of Goods	0	8 780	0	35 127
759 Parts And Accessories For Machine Of Heading 751 Or 752	0	6	0	800
845 Articles Of Apparel	0	22	0	200
LAINNYA	0	0	0	0
SUB TOTAL	0	8 808	0	36 127
<b>VIET NAM</b>				
042 Rice	191 026 239	1 778 480 572	110 922 999	946 490 106
764 Telecommunication Equipments And Parts	129 993	1 411 014	20 891 437	204 243 973
674 Flat Rolled Products, Clad Or Plated	11 106 578	121 032 346	11 296 995	128 641 022
673 Flat Rolled Products, Not Clad	13 971 051	83 082 985	11 823 075	66 603 333
333 Petroleum Oil, Crude	0	64 103 170	0	57 825 767
LAINNYA	69 409 022	943 011 298	85 691 572	979 143 418
SUB TOTAL	285 642 883	2 991 121 385	240 626 078	2 382 947 619
<b>MALDIVES</b>				
893 Article Of Plastics	0	308	0	2 653
122 Tobacco, Manufactured	0	10	0	450
764 Telecommunication Equipments And Parts	0	1	0	251
LAINNYA	0	0	0	0
SUB TOTAL	0	319	0	3 354
<b>INDIA</b>				
511 Hydrocarbon And Their Halogenated, Nitrated Derivatives	22 267 912	325 252 432	30 526 198	517 433 602
044 Maize, Unmilled	119 277 372	1 240 261 540	34 153 433	381 408 658
334 Petroleum Products, Refined	1 726 102	323 344 432	2 875 880	338 561 618
782 Motor Vehicle For The Transportation Of Goods	2 411 498	26 482 574	25 759 554	299 054 996
764 Telecommunication Equipments And Parts	116 490	1 737 075	21 693 258	266 104 961
LAINNYA	249 209 098	2 984 793 199	210 929 467	2 519 439 409
SUB TOTAL	395 008 472	4 901 871 252	325 937 790	4 322 003 244
<b>PAKISTAN</b>				
263 Cotton	3 051 440	15 402 522	5 273 182	41 736 904
044 Maize, Unmilled	466 320	92 284 414	136 165	28 093 143
652 Cotton Fabrics, Woven	189 923	2 294 791	1 621 831	19 915 937
288 Non-ferrous Base Metal Waste And Scraps	174 681	1 781 394	1 200 406	14 837 342
334 Petroleum Products, Refined	59	13 567 119	995	14 500 790
LAINNYA	13 181 779	91 740 452	8 394 978	87 129 928
SUB TOTAL	17 064 202	217 070 692	16 627 557	206 214 044
<b>BANGLADESH</b>				
658 Made-up Articles, Wholly/chiefly Of Textile Materials	465 965	6 946 123	522 282	7 706 225
651 Textile Yarns	422 420	5 175 813	493 635	6 816 824
673 Flat Rolled Products, Not Clad	0	7 309 985	0	6 426 648
054 Vegetables, Fresh, Chilled, Frozen Or Simply Preserved	52 000	8 893 635	10 974	3 403 827
845 Articles Of Apparel	11 667	72 498	335 328	3 050 189
LAINNYA	390 669	4 686 827	1 009 690	12 060 503
SUB TOTAL	1 342 721	33 084 881	2 371 909	39 464 216

**I.6 IMPOR KOMODITI MENURUT NEGARA ASAL / IMPORT BY COUNTRY OF ORIGIN  
DAN LIMA GOLONGAN BARANG (SITC) UTAMA / AND FIVE MAJOR SITC COMMODITY GROUP  
\*\* DESEMBER / DECEMBER 2011 \*\***

Negara Asal/SITC/Uraian Golongan Barang Country of Origin/SITC/group Description	Berat Bersih / Net Weight (Kg)		Nilai CIF / CIF Value (US\$)	
	Bulan ini Current month	Kumulatif Cum. Jan to date	Bulan ini Current month	Kumulatif Cum. Jan to date
<b>SRI LANKA</b>				
046 Meal And Flour Of Wheat And Flour Of Meslin	19 845 000	207 789 520	10 281 928	105 719 519
845 Articles Of Apparel	2 915	34 609	127 750	1 648 133
625 Rubber Tyre,tyre Cases,tyre Treads,inner Tubes, And Tyre Flaps	69 178	458 173	192 074	1 433 351
074 Tea And Mate	18 960	143 490	103 671	1 097 836
844 Women's Coats/jackets, Knitted	1 210	21 907	50 700	1 028 055
LAINNYA	264 076	4 069 722	1 117 306	9 934 483
<b>SUB TOTAL</b>	<b>20 201 339</b>	<b>212 517 421</b>	<b>11 873 429</b>	<b>120 861 377</b>
<b>AFGHANISTAN</b>				
699 Manufactures Of Base Metals	0	5	0	3 894
269 Old Clothing And Other Old Textile Articles; Rags	0	90	0	1 705
893 Article Of Plastics	0	17	0	1 222
764 Telecommunication Equipments And Parts	0	7	0	229
759 Parts And Accessories For Machine Of Heading 751 Or 752	0	1	0	21
LAINNYA	0	3	0	2
<b>SUB TOTAL</b>	<b>0</b>	<b>123</b>	<b>0</b>	<b>7 073</b>
<b>INDONESIA</b>				
793 Ships, Boats, And Floating Structures	6 132 000	37 583 825	894 144	30 561 793
772 Electrical Apparatus For Making And Breaking Electrical Circuits	106 928	551 716	1 875 224	23 441 140
851 Footwears	105 881	1 457 040	1 159 351	15 458 139
673 Flat Rolled Products, Not Clad	2 708 752	16 296 675	2 267 649	14 706 829
778 Electrical Machinery And Apparatus	2 144	819 481	67 127	7 925 952
LAINNYA	1 722 374	29 770 660	9 343 232	99 212 017
<b>SUB TOTAL</b>	<b>10 778 079</b>	<b>86 479 397</b>	<b>15 606 727</b>	<b>191 305 870</b>
<b>IRAQ</b>				
057 Fruit And Nut; Fresh Or Dried	0	1 164 068	0	641 803
759 Parts And Accessories For Machine Of Heading 751 Or 752	0	1	0	42
776 Thermionic, Cold Cathode, And Photo Cathode Valves/tubes	0	1	0	35
874 Measuring, Checking, Analysing, And Controlling Instrument And Appar	0	1	0	21
LAINNYA	0	0	0	0
<b>SUB TOTAL</b>	<b>0</b>	<b>1 164 071</b>	<b>0</b>	<b>641 901</b>
<b>IRAN (ISLAMIC REPUBLIC OF)</b>				
342 Liquefied Propane And Butane	46 251 485	843 365 344	36 902 053	736 281 225
334 Petroleum Products, Refined	0	107 302 761	0	130 306 021
511 Hydrocarbon And Their Halogenated, Nitrated Derivatives	18 289 997	67 884 417	18 822 915	75 412 326
562 Fertilizers, Manufactured	15 914 402	84 069 604	9 933 400	50 650 459
522 Inorganic Chemical Elements, Oxides And Halogen Salts	0	38 802 006	0	21 913 232
LAINNYA	4 772 476	149 353 382	2 492 409	57 052 134
<b>SUB TOTAL</b>	<b>85 228 360</b>	<b>1 290 777 514</b>	<b>68 150 777</b>	<b>1 071 615 397</b>
<b>SAUDI ARABIA</b>				
333 Petroleum Oil, Crude	243 802 020	4 812 836 105	220 806 234	3 963 859 520
334 Petroleum Products, Refined	107 236 179	409 275 201	102 146 179	394 675 514
511 Hydrocarbon And Their Halogenated, Nitrated Derivatives	57 461 426	317 410 512	64 545 098	390 030 470
512 Alcohols,phenols,phenol-alcohols And Their Halogenated	7 503 198	184 056 150	7 861 576	212 445 484
575 Other Plastics In Primary Forms	6 553 176	88 815 521	9 208 365	133 153 922
LAINNYA	99 002 620	343 347 184	82 262 930	332 428 348
<b>SUB TOTAL</b>	<b>521 558 619</b>	<b>6 155 740 673</b>	<b>486 830 382</b>	<b>5 426 593 258</b>
<b>ISRAEL</b>				
726 Printing/book Binding Machinery And Parts	7 942	64 055	399 574	2 834 734
751 Office Machines	0	13 729	0	1 132 096
533 Pigments, Paints, Varnishes, And Related Materials	0	38 618	0	882 818
764 Telecommunication Equipments And Parts	481	4 411	41 290	867 614
515 Organo-inorganic And Heterocyclic Compounds	26	3 523	14 098	786 469
LAINNYA	40 635	917 354	991 150	4 507 007
<b>SUB TOTAL</b>	<b>49 084</b>	<b>1 041 690</b>	<b>1 446 112</b>	<b>11 010 738</b>
<b>KUWAIT</b>				
334 Petroleum Products, Refined	90 679 622	1 238 842 593	92 189 621	1 131 343 967
511 Hydrocarbon And Their Halogenated, Nitrated Derivatives	0	68 386 062	0	109 157 359
512 Alcohols,phenols,phenol-alcohols And Their Halogenated	5 053 520	35 504 864	6 870 545	46 141 637
342 Liquefied Propane And Butane	43 883 000	43 883 000	35 627 538	35 627 538
571 Polymers Of Ethylene In Primary Forms	2 875 500	29 926 825	3 158 262	35 310 999
LAINNYA	33 599 550	110 433 904	12 817 000	50 304 312
<b>SUB TOTAL</b>	<b>176 091 192</b>	<b>1 526 977 248</b>	<b>150 662 966</b>	<b>1 407 885 812</b>

**I.6 IMPOR KOMODITI MENURUT NEGARA ASAL / IMPORT BY COUNTRY OF ORIGIN  
DAN LIMA GOLONGAN BARANG (SITC) UTAMA / AND FIVE MAJOR SITC COMMODITY GROUP**  
**\*\* DESEMBER / DECEMBER 2011 \*\***

Negara Asal/SITC/Uraian Golongan Barang Country of Origin/SITC/group Description	Berat Bersih / Net Weight (Kg)		Nilai CIF / CIF Value (US\$)	
	Bulan ini Current month	Kumulatif Cum. Jan to date	Bulan ini Current month	Kumulatif Cum. Jan to date
<b>JORDAN</b>				
562 Fertilizers, Manufactured	33 239 120	197 374 855	15 725 246	89 081 254
272 Fertilizers, Crude	0	541 784 000	0	82 671 302
522 Inorganic Chemical Elements, Oxides And Halogen Salts	21 000	128 247 869	20 160	78 342 831
685 Lead	0	1 455 005	0	3 268 247
288 Non-ferrous Base Metal Waste And Scraps	0	127 790	0	1 094 147
LAINNYA	257 566	3 049 249	105 103	1 903 532
<b>SUB TOTAL</b>	<b>33 517 686</b>	<b>872 038 768</b>	<b>15 850 509</b>	<b>256 361 313</b>
<b>LEBANON</b>				
282 Waste And Scrap Metal Of Iron/steel	0	8 062 825	0	3 781 835
892 Printed Matter	28 356	378 874	35 418	757 561
288 Non-ferrous Base Metal Waste And Scraps	0	62 410	0	519 961
121 Tobacco, Unmanufactured And Refused	50 500	127 565	152 705	402 550
652 Cotton Fabrics, Woven	0	21 661	0	270 044
LAINNYA	1 120	10 711	13 390	89 790
<b>SUB TOTAL</b>	<b>79 976</b>	<b>8 664 046</b>	<b>201 513</b>	<b>5 821 741</b>
<b>PALESTINA</b>				
874 Measuring, Checking, Analysing, And Controlling Instrument And Appar	0	32	0	1 864
747 Taps, Cocks, And Valves For Pipes	0	30	0	1 751
772 Electrical Apparatus For Making And Breaking Electrical Circuits	0	19	0	1 134
845 Articles Of Apparel	0	40	0	697
655 Knitted Or Crocheted Fabrics	0	1	0	56
LAINNYA	0	1	0	4
<b>SUB TOTAL</b>	<b>0</b>	<b>123</b>	<b>0</b>	<b>5 506</b>
<b>YEMEN</b>				
034 Fish, Fresh, Chilled Or Frozen	0	2 793 054	0	1 922 935
288 Non-ferrous Base Metal Waste And Scraps	0	71 340	0	630 370
211 Hides And Skins, Raw	0	43 060	0	452 900
611 Leathers	0	48 150	0	377 243
251 Pulp And Waste Paper	384 810	1 347 944	77 924	335 465
LAINNYA	0	119 480	0	215 738
<b>SUB TOTAL</b>	<b>384 810</b>	<b>4 423 028</b>	<b>77 924</b>	<b>3 934 651</b>
<b>OMAN</b>				
684 Alumunium	8 941 247	76 488 967	19 500 531	189 577 891
511 Hydrocarbon And Their Halogenated, Nitrated Derivatives	12 566 665	114 082 138	17 085 891	171 367 921
334 Petroleum Products, Refined	23 980 211	83 007 044	26 460 000	86 958 560
512 Alcohols, phenols, phenol-alcohols And Their Halogenated	1 575 000	19 148 841	659 925	7 671 484
575 Other Plastics In Primary Forms	148 500	3 703 500	222 750	6 062 400
LAINNYA	351 512	3 672 394	105 116	2 761 843
<b>SUB TOTAL</b>	<b>47 563 135</b>	<b>300 102 884</b>	<b>64 034 213</b>	<b>464 400 099</b>
<b>SYRIA ARAB REPUBLIC</b>				
611 Leathers	0	732 863	0	5 184 763
211 Hides And Skins, Raw	0	19 260	0	153 125
892 Printed Matter	15 000	107 071	20 208	148 396
575 Other Plastics In Primary Forms	0	7 440	0	42 288
583 Monofilament And Rod Of Plastics	0	5 400	0	28 221
LAINNYA	367	8 414	4 031	42 819
<b>SUB TOTAL</b>	<b>15 367</b>	<b>880 448</b>	<b>24 239</b>	<b>5 599 612</b>
<b>TURKEY</b>				
333 Petroleum Oil, Crude	133 399 640	266 961 367	115 565 982	207 316 373
046 Meal And Flour Of Wheat And Flour Of Meslin	32 730 000	390 521 544	11 280 107	141 164 719
121 Tobacco, Unmanufactured And Refused	346 116	7 863 066	2 197 107	43 556 481
523 Metallcalsalts And Peroxysalts	1 075 064	27 660 958	700 414	17 389 145
251 Pulp And Waste Paper	1 224 584	50 294 483	306 146	12 728 533
LAINNYA	10 911 416	131 395 173	13 277 009	132 820 111
<b>SUB TOTAL</b>	<b>179 686 820</b>	<b>874 696 591</b>	<b>143 326 765</b>	<b>554 975 362</b>
<b>UNITED ARAB EMIRATES</b>				
342 Liquefied Propane And Butane	0	342 945 942	0	298 377 776
334 Petroleum Products, Refined	30 334 514	181 459 450	29 510 464	178 565 927
511 Hydrocarbon And Their Halogenated, Nitrated Derivatives	16 545 607	79 708 889	17 801 943	98 339 371
684 Alumunium	1 732 729	24 054 005	3 662 318	61 376 855
282 Waste And Scrap Metal Of Iron/steel	2 509 175	74 032 884	1 131 970	33 418 132
LAINNYA	9 190 817	140 552 185	11 892 600	127 238 195
<b>SUB TOTAL</b>	<b>60 312 842</b>	<b>842 753 355</b>	<b>63 999 295</b>	<b>797 316 256</b>

**I.6 IMPOR KOMODITI MENURUT NEGARA ASAL / IMPORT BY COUNTRY OF ORIGIN  
DAN LIMA GOLONGAN BARANG (SITC) UTAMA / AND FIVE MAJOR SITC COMMODITY GROUP  
\*\* DESEMBER / DECEMBER 2011 \*\***

Negara Asal/SITC/Uraian Golongan Barang <i>Country of Origin/SITC/group Description</i>	Berat Bersih / <i>Net Weight (Kg)</i>		Nilai CIF / <i>CIF Value (US\$)</i>	
	Bulan ini <i>Current month</i>	Kumulatif <i>Cum. Jan to date</i>	Bulan ini <i>Current month</i>	Kumulatif <i>Cum. Jan to date</i>
<b>QATAR</b>				
342 Liquefied Propane And Butane	0	250 145 226	0	212 549 223
334 Petroleum Products, Refined	175	143 842 749	840	136 432 179
511 Hydrocarbon And Their Halogenated, Nitrated Derivatives	0	107 375 342	0	131 830 572
598 Miscellaneous Chemical Products	5 849 830	26 067 708	10 693 690	48 451 810
684 Alumunium	426 261	13 861 404	1 041 970	37 609 601
LAINNYA	1 265 965	78 150 208	1 461 476	42 509 255
<b>SUB TOTAL</b>	<b>7 542 231</b>	<b>619 442 637</b>	<b>13 197 976</b>	<b>609 382 640</b>
<b>BAHRAIN</b>				
684 Alumunium	1 199 758	14 249 610	2 836 434	36 960 699
334 Petroleum Products, Refined	0	30 680 020	0	33 407 474
281 Iron Ore And Concentrates	0	63 174 791	0	14 458 028
282 Waste And Scrap Metal Of Iron/steel	0	22 660 138	0	9 811 392
288 Non-ferrous Base Metal Waste And Scraps	0	75 670	0	655 667
LAINNYA	308 784	2 474 031	737 068	1 536 797
<b>SUB TOTAL</b>	<b>1 508 542</b>	<b>133 314 260</b>	<b>3 573 502</b>	<b>96 830 057</b>
<b>CYPRUS</b>				
793 Ships, Boats, And Floating Structures	3 992 000	14 018 198	1 180 321	7 659 549
251 Pulp And Waste Paper	0	4 379 430	0	1 055 968
282 Waste And Scrap Metal Of Iron/steel	0	1 579 170	0	572 808
287 Ores And Concentrates Of Basemetals	0	504 000	0	407 328
745 Other Non-electical Machinery, Tools, And Mechanical Apparatus	6 409	99 394	105 326	355 461
LAINNYA	6 920	201 758	49 013	461 543
<b>SUB TOTAL</b>	<b>4 005 329</b>	<b>20 781 950</b>	<b>1 334 660</b>	<b>10 512 657</b>
<b>OTHER WEST ASIA</b>				
843 Men's Coats/jackets, Knitted	0	95	0	1 169
LAINNYA	0	0	0	0
<b>SUB TOTAL</b>	<b>0</b>	<b>95</b>	<b>0</b>	<b>1 169</b>
<b>EGYPT</b>				
562 Fertilizers, Manufactured	8 950 180	809 465 810	1 389 242	81 074 667
272 Fertilizers, Crude	0	355 009 000	0	46 262 551
714 Engines And Motors, Non-electric And Parts	0	9 809	0	14 934 760
057 Fruit And Nut; Fresh Or Dried	377 321	11 584 171	290 261	10 089 051
061 Sugar, Molasses, And Honey	3 470 000	51 470 267	627 030	9 840 352
LAINNYA	580 803	16 044 019	1 434 236	28 825 875
<b>SUB TOTAL</b>	<b>13 378 304</b>	<b>1 243 583 076</b>	<b>3 740 769</b>	<b>191 027 256</b>
<b>MOROCCO</b>				
522 Inorganic Chemical Elements, Oxides And Halogen Salts	10 264 210	98 933 428	12 111 768	63 078 419
842 Women's Coats/jacket, Not Knitted	11 583	90 005	840 768	6 702 459
841 Men's Coats/jackets, Not Knitted	2 445	23 401	154 708	1 606 826
845 Articles Of Apparel	1 644	20 986	112 867	1 443 206
562 Fertilizers, Manufactured	0	1 999 500	0	1 309 682
LAINNYA	380 425	1 739 560	173 234	2 761 319
<b>SUB TOTAL</b>	<b>10 660 307</b>	<b>102 806 880</b>	<b>13 393 345</b>	<b>76 901 911</b>
<b>TUNISIA</b>				
057 Fruit And Nut; Fresh Or Dried	0	2 028 907	0	6 153 565
251 Pulp And Waste Paper	67 200	1 821 069	125 303	2 334 178
523 Metallicsalts And Peroxysalts	0	3 630 000	0	2 192 062
772 Electrical Apparatus For Making And Breaking Electrical Circuits	9 447	391 759	201 740	1 932 143
773 Equipment For Distributing Electricity	291	2 552	14 809	243 995
LAINNYA	1 514	379 873	107 877	1 501 305
<b>SUB TOTAL</b>	<b>78 452</b>	<b>8 254 160</b>	<b>449 729</b>	<b>14 357 248</b>
<b>ALGERIA</b>				
333 Petroleum Oil, Crude	0	385 931 629	0	328 071 940
251 Pulp And Waste Paper	192 220	4 496 748	55 266	1 283 173
057 Fruit And Nut; Fresh Or Dried	0	83 800	0	115 660
699 Manufactures Of Base Metals	0	1 396	0	3 245
666 Pottery	0	3 277	0	1 368
LAINNYA	0	2	0	2
<b>SUB TOTAL</b>	<b>192 220</b>	<b>390 516 852</b>	<b>55 266</b>	<b>329 475 388</b>

**I.6 IMPOR KOMODITI MENURUT NEGARA ASAL / IMPORT BY COUNTRY OF ORIGIN  
DAN LIMA GOLONGAN BARANG (SITC) UTAMA / AND FIVE MAJOR SITC COMMODITY GROUP  
\*\* DESEMBER / DECEMBER 2011 \*\***

Negara Asal/SITC/Uraian Golongan Barang <i>Country of Origin/SITC/group Description</i>	Berat Bersih / <i>Net Weight (Kg)</i>		Nilai CIF / <i>CIF Value (US\$)</i>	
	Bulan ini <i>Current month</i>	Kumulatif <i>Cum. Jan to date</i>	Bulan ini <i>Current month</i>	Kumulatif <i>Cum. Jan to date</i>
<b>SUDAN</b>				
333 Petroleum Oil, Crude	0	78 181 900	0	56 907 035
282 Waste And Scrap Metal Of Iron/steel	1 244 380	25 145 405	472 866	9 818 067
263 Cotton	0	22 225	0	72 698
288 Non-ferrous Base Metal Waste And Scraps	0	23 300	0	44 037
251 Pulp And Waste Paper	0	100 980	0	28 981
LAINNYA	32 380	37 898	20 804	50 402
<b>SUB TOTAL</b>	<b>1 276 760</b>	<b>103 511 708</b>	<b>493 670</b>	<b>66 921 220</b>
<b>NAMIBIA</b>				
282 Waste And Scrap Metal Of Iron/steel	976 850	14 677 921	437 779	6 257 115
686 Zinc	0	558 094	0	1 355 932
411 Animal Oils And Fats	22 340	22 340	35 074	35 074
273 Stone, Sand And Gravel	0	447 105	0	26 754
641 Papers And Paperboards	0	694	0	4 344
LAINNYA	0	54	0	847
<b>SUB TOTAL</b>	<b>999 190</b>	<b>15 706 208</b>	<b>472 853</b>	<b>7 680 066</b>
<b>WESTERN SAHARA</b>				
699 Manufactures Of Base Metals	0	2 400	0	7 536
LAINNYA	0	0	0	0
<b>SUB TOTAL</b>	<b>0</b>	<b>2 400</b>	<b>0</b>	<b>7 536</b>
<b>ETHIOPIA</b>				
054 Vegetables, Fresh, Chilled, Frozen Or Simply Preserved	608 000	6 225 856	317 870	4 331 663
611 Leathers	3 609	67 524	194 081	2 837 073
075 Spices	0	435 000	0	666 941
222 Oil Seeds Use For Extraction Ofsoft Fixed Vegetable Oils	0	583 560	0	292 100
071 Coffee And Coffee Substitutes	0	36 000	0	232 200
LAINNYA	0	97	0	390
<b>SUB TOTAL</b>	<b>611 609</b>	<b>7 348 037</b>	<b>511 951</b>	<b>8 360 367</b>
<b>TANZANIA, UNITED REP. OF</b>				
075 Spices	0	2 392 643	0	65 427 558
263 Cotton	589 023	6 239 592	1 418 224	16 394 331
121 Tobacco, Unmanufactured And Refused	118 800	1 292 634	729 874	7 566 401
222 Oil Seeds Use For Extraction Ofsoft Fixed Vegetable Oils	0	1 861 124	0	1 173 495
054 Vegetables, Fresh, Chilled, Frozen Or Simply Preserved	0	1 308 202	0	917 101
LAINNYA	0	197 934	0	437 394
<b>SUB TOTAL</b>	<b>707 823</b>	<b>13 292 129</b>	<b>2 148 098</b>	<b>91 916 280</b>
<b>MADAGASCAR</b>				
075 Spices	266 506	11 841 331	3 995 685	267 230 369
551 Essential Oils, Perfumes, And Flavour Materials	0	410 861	0	8 426 573
282 Waste And Scrap Metal Of Iron/steel	0	4 829 161	0	2 117 433
841 Men's Coats/jackets, Not Knitted	231	3 241	11 541	179 682
054 Vegetables, Fresh, Chilled, Frozen Or Simply Preserved	0	230 000	0	115 576
LAINNYA	21 110	29 519	44 005	73 472
<b>SUB TOTAL</b>	<b>287 847</b>	<b>17 344 113</b>	<b>4 051 231</b>	<b>278 143 105</b>
<b>SOMALIA</b>				
611 Leathers	0	85 885	0	536 054
LAINNYA	0	0	0	0
<b>SUB TOTAL</b>	<b>0</b>	<b>85 885</b>	<b>0</b>	<b>536 054</b>
<b>KENYA</b>				
523 Metallicsalts And Peroxysalts	0	29 367 786	0	7 217 038
074 Tea And Mate	35 619	1 854 412	99 108	5 862 760
611 Leathers	16 113	312 365	179 204	2 637 642
263 Cotton	0	362 135	0	1 507 882
292 Crude Vegetable Materials	200 216	787 286	320 346	1 327 215
LAINNYA	134 535	2 281 005	211 912	2 069 636
<b>SUB TOTAL</b>	<b>386 483</b>	<b>34 964 989</b>	<b>810 570</b>	<b>20 622 173</b>
<b>REUNION</b>				
251 Pulp And Waste Paper	1 098 160	8 433 295	243 219	2 085 481
282 Waste And Scrap Metal Of Iron/steel	0	596 165	0	274 119

**I.6 IMPOR KOMODITI MENURUT NEGARA ASAL / IMPORT BY COUNTRY OF ORIGIN  
DAN LIMA GOLONGAN BARANG (SITC) UTAMA / AND FIVE MAJOR SITC COMMODITY GROUP  
\*\* DESEMBER / DECEMBER 2011 \*\***

Negara Asal/SITC/Uraian Golongan Barang <i>Country of Origin/SITC/group Description</i>	Berat Bersih / <i>Net Weight (Kg)</i>		Nilai CIF / <i>CIF Value (US\$)</i>	
	Bulan ini <i>Current month</i>	Kumulatif <i>Cum. Jan to date</i>	Bulan ini <i>Current month</i>	Kumulatif <i>Cum. Jan to date</i>
598 Miscellaneous Chemical Products	0	9 282	0	20 054
579 Waste And Scrap Of Plastics	0	85 680	0	15 851
532 Dyeing/tanning Extracts And Synthetic Tanning Materials	0	5 017	0	10 841
LAINNYA	0	542	0	23 461
<b>SUB TOTAL</b>	<b>1 098 160</b>	<b>9 129 981</b>	<b>243 219</b>	<b>2 429 807</b>
<b>MOZAMBIQUE</b>				
263 Cotton	100 936	3 179 533	349 363	9 229 346
222 Oil Seeds Use For Extraction Ofsoft Fixed Vegetable Oils	52 050	8 086 952	62 460	7 053 630
057 Fruit And Nut; Fresh Or Dried	0	2 470 215	0	3 761 214
793 Ships, Boats, And Floating Structures	0	13 475 000	0	2 800 000
282 Waste And Scrap Metal Of Iron/steel	1 552 517	5 525 372	768 723	2 636 809
LAINNYA	0	1 730 591	0	1 724 921
<b>SUB TOTAL</b>	<b>1 705 503</b>	<b>34 467 663</b>	<b>1 180 546</b>	<b>27 205 920</b>
<b>BOTSWANA</b>				
658 Made-up Articles, Wholly/chiefly Of Textile Materials	5	80	89	1 308
845 Articles Of Apparel	0	11	0	232
776 Thermionic, Cold Cathode, And Photo Cathode Valves/tubes	0	1	0	19
656 Tulle,lace,embroidery,ribbons,trimmings And Other Small Wares	0	1	0	2
LAINNYA	0	0	0	0
<b>SUB TOTAL</b>	<b>5</b>	<b>93</b>	<b>89</b>	<b>1 561</b>
<b>EQUATORIAL GUINEA</b>				
629 Articles Of Rubbers	0	55	0	791
LAINNYA	0	0	0	0
<b>SUB TOTAL</b>	<b>0</b>	<b>55</b>	<b>0</b>	<b>791</b>
<b>TOGO</b>				
282 Waste And Scrap Metal Of Iron/steel	5 062 310	40 218 650	1 851 805	16 007 409
263 Cotton	0	3 714 362	0	13 489 359
222 Oil Seeds Use For Extraction Ofsoft Fixed Vegetable Oils	0	95 040	0	85 964
845 Articles Of Apparel	0	1 724	0	65 161
843 Men's Coats/jackets, Knitted	0	1 020	0	41 925
LAINNYA	0	22 073	0	84 675
<b>SUB TOTAL</b>	<b>5 062 310</b>	<b>44 052 869</b>	<b>1 851 805</b>	<b>29 774 493</b>
<b>GHANA</b>				
072 Cocoa	200 000	4 436 283	660 572	14 888 012
282 Waste And Scrap Metal Of Iron/steel	1 422 300	16 561 702	610 961	6 904 155
263 Cotton	0	643 340	0	2 080 878
288 Non-ferrous Base Metal Waste And Scraps	55 090	308 755	194 758	1 412 977
685 Lead	50 900	248 240	102 818	582 913
LAINNYA	0	174 642	0	127 218
<b>SUB TOTAL</b>	<b>1 728 290</b>	<b>22 372 962</b>	<b>1 569 109</b>	<b>25 996 153</b>
<b>LIBERIA</b>				
282 Waste And Scrap Metal Of Iron/steel	2 698 507	26 161 778	1 120 062	10 604 443
793 Ships, Boats, And Floating Structures	14 478 000	15 256 000	10 300 000	10 515 000
892 Printed Matter	0	8 599	0	28 910
652 Cotton Fabrics, Woven	0	769	0	5 784
893 Article Of Plastics	0	24	0	1 340
LAINNYA	0	125	0	442
<b>SUB TOTAL</b>	<b>17 176 507</b>	<b>41 427 295</b>	<b>11 420 062</b>	<b>21 155 919</b>
<b>GUINEA</b>				
282 Waste And Scrap Metal Of Iron/steel	2 191 160	13 539 856	891 237	5 609 400
728 Other Machines And Equipment Specialized For Particular Industry	26 257	26 257	259 280	259 280
248 Wood, simply Worked And Railway Sleeper Of Wood	0	38 432	0	39 160
723 Civil Engineering And Contractor Plants And Equipments/parts	0	122	0	9 542
553 Perfumery, Cosmetics, And Toilet Preparations	0	350	0	5 356
LAINNYA	0	261	0	997
<b>SUB TOTAL</b>	<b>2 217 417</b>	<b>13 605 278</b>	<b>1 150 517</b>	<b>5 923 735</b>
<b>ANGOLA</b>				
333 Petroleum Oil, Crude	124 822 000	124 822 000	110 611 234	110 611 234
282 Waste And Scrap Metal Of Iron/steel	782 575	12 917 894	336 973	5 186 121

**I.6 IMPOR KOMODITI MENURUT NEGARA ASAL / IMPORT BY COUNTRY OF ORIGIN  
DAN LIMA GOLONGAN BARANG (SITC) UTAMA / AND FIVE MAJOR SITC COMMODITY GROUP  
\*\* DESEMBER / DECEMBER 2011 \*\***

Negara Asal/SITC/Uraian Golongan Barang <i>Country of Origin/SITC/group Description</i>	Berat Bersih / <i>Net Weight (Kg)</i>		Nilai CIF / <i>CIF Value (US\$)</i>	
	Bulan ini <i>Current month</i>	Kumulatif <i>Cum. Jan to date</i>	Bulan ini <i>Current month</i>	Kumulatif <i>Cum. Jan to date</i>
793 Ships, Boats, And Floating Structures	0	2 586 660	0	1 937 711
723 Civil Engineering And Contractor Plants And Equipments/parts	0	247 916	0	543 435
744 Mechanical Handling Equipments And Parts	0	184 295	0	423 016
LAINNYA	0	861 730	0	1 044 165
<b>SUB TOTAL</b>	<b>125 604 575</b>	<b>141 620 495</b>	<b>110 948 207</b>	<b>119 745 682</b>
<b>CONGO</b>				
282 Waste And Scrap Metal Of Iron/steel	404 200	4 488 703	177 848	2 008 854
292 Crude Vegetable Materials	100 000	740 391	160 000	1 184 625
231 Natural Rubber Latex;natural Rubber And Similar Natural Gums	0	90 000	0	387 000
247 Wood In The Rough Or Roughly Squared	0	130 702	0	128 693
248 Wood,simply Worked And Railway Sleeper Of Wood	0	102 121	0	104 006
LAINNYA	74	131	11 451	25 491
<b>SUB TOTAL</b>	<b>504 274</b>	<b>5 552 048</b>	<b>349 299</b>	<b>3 838 669</b>
<b>CAMEROON</b>				
072 Cocoa	0	3 065 581	0	10 097 298
263 Cotton	186 379	1 068 256	432 313	2 623 494
248 Wood,simply Worked And Railway Sleeper Of Wood	115 868	980 637	117 792	968 247
247 Wood In The Rough Or Roughly Squared	63 236	542 626	43 980	405 459
523 Metallicsalts And Peroxysalts	0	253 400	0	241 102
LAINNYA	29	64 513	28 051	193 013
<b>SUB TOTAL</b>	<b>365 512</b>	<b>5 975 013</b>	<b>622 136</b>	<b>14 528 613</b>
<b>NIGERIA</b>				
333 Petroleum Oil, Crude	252 534 000	1 855 806 040	228 269 355	1 606 085 058
263 Cotton	233 177	3 418 122	419 790	11 250 133
685 Lead	110 640	1 583 246	210 216	3 435 735
792 Aircraft And Associated Equipments And Parts	0	214 000	0	2 000 000
072 Cocoa	0	692 467	0	1 960 956
LAINNYA	73 563	983 873	177 280	2 139 438
<b>SUB TOTAL</b>	<b>252 951 380</b>	<b>1 862 697 748</b>	<b>229 076 641</b>	<b>1 626 871 320</b>
<b>SIERRA LEONE</b>				
282 Waste And Scrap Metal Of Iron/steel	1 601 060	17 932 751	621 406	7 374 475
772 Electrical Apparatus For Making And Breaking Electrical Circuits	101	2 074	463	135 802
776 Thermionic, Cold Cathode, And Photo Cathode Valves/tubes	0	336	0	48 859
778 Electrical Machinery And Apparatus	20	1 764	766	20 513
759 Parts And Accessories For Machine Of Heading 751 Or 752	0	182	0	14 774
LAINNYA	1	2 510	11	27 349
<b>SUB TOTAL</b>	<b>1 601 182</b>	<b>17 939 617</b>	<b>622 646</b>	<b>7 621 772</b>
<b>GABON</b>				
282 Waste And Scrap Metal Of Iron/steel	503 840	8 224 800	231 810	3 434 250
635 Wood Manufactures	0	57 924	0	155 709
634 Veneers,plywood,improved/reconstituted Wood Worked	0	16 551	0	36 356
874 Measuring, Checking, Analysing, And Controlling Instrument And Appar	0	185	0	29 796
641 Papers And Paperboards	0	19 642	0	26 517
LAINNYA	0	30 050	0	60 036
<b>SUB TOTAL</b>	<b>503 840</b>	<b>8 349 152</b>	<b>231 810</b>	<b>3 742 664</b>
<b>COTE D'IVOIRE</b>				
263 Cotton	175 352	11 749 709	396 744	41 546 122
072 Cocoa	800 800	4 214 150	2 607 789	14 051 993
282 Waste And Scrap Metal Of Iron/steel	412 505	9 819 268	195 940	4 031 045
288 Non-ferrous Base Metal Waste And Scraps	0	100 620	0	858 019
248 Wood,simply Worked And Railway Sleeper Of Wood	42 239	429 674	52 879	562 639
LAINNYA	1	4 926	128	40 011
<b>SUB TOTAL</b>	<b>1 430 897</b>	<b>26 318 347</b>	<b>3 253 480</b>	<b>61 089 829</b>
<b>SENEGAL</b>				
282 Waste And Scrap Metal Of Iron/steel	2 465 060	37 490 854	1 031 144	15 405 132
263 Cotton	0	721 855	0	2 906 850
288 Non-ferrous Base Metal Waste And Scraps	19 340	171 370	34 812	439 474
737 Metalworking Machinery And Parts	0	14 261	0	38 237
334 Petroleum Products, Refined	0	20 030	0	30 245
LAINNYA	0	66 207	0	83 922
<b>SUB TOTAL</b>	<b>2 484 400</b>	<b>38 484 577</b>	<b>1 065 956</b>	<b>18 903 860</b>

**I.6 IMPOR KOMODITI MENURUT NEGARA ASAL / IMPORT BY COUNTRY OF ORIGIN  
DAN LIMA GOLONGAN BARANG (SITC) UTAMA / AND FIVE MAJOR SITC COMMODITY GROUP  
\*\* DESEMBER / DECEMBER 2011 \*\***

Negara Asal/SITC/Uraian Golongan Barang <i>Country of Origin/SITC/group Description</i>	Berat Bersih / <i>Net Weight (Kg)</i>		Nilai CIF / <i>CIF Value (US\$)</i>	
	Bulan ini <i>Current month</i>	Kumulatif <i>Cum. Jan to date</i>	Bulan ini <i>Current month</i>	Kumulatif <i>Cum. Jan to date</i>
<b>MAURITANIA</b>				
282 Waste And Scrap Metal Of Iron/steel	0	2 312 760	0	945 723
411 Animal Oils And Fats	0	60 000	0	93 968
776 Thermionic, Cold Cathode, And Photo Cathode Valves/tubes	0	629	0	51 147
735 Parts Of Machine Tools	0	1 253	0	14 344
759 Parts And Accessories For Machine Of Heading 751 Or 752	0	92	0	6 516
LAINNYA	0	0	0	0
SUB TOTAL	0	2 374 734	0	1 111 698
<b>MALI</b>				
263 Cotton	202 441	15 557 256	462 049	58 086 716
764 Telecommunication Equipments And Parts	356	2 562	25 764	286 597
776 Thermionic, Cold Cathode, And Photo Cathode Valves/tubes	0	30	0	8 814
896 Works Of Art, Collectors Pieces And Antiques	0	14	0	5 150
893 Article Of Plastics	0	45	0	1 921
LAINNYA	0	88	0	4 129
SUB TOTAL	202 797	15 559 995	487 813	58 393 327
<b>BENIN</b>				
263 Cotton	0	13 198 206	0	42 274 471
282 Waste And Scrap Metal Of Iron/steel	1 585 500	27 330 695	642 541	11 422 574
288 Non-ferrous Base Metal Waste And Scraps	0	936 710	0	5 433 471
057 Fruit And Nut; Fresh Or Dried	0	1 327 890	0	1 715 140
075 Spices	0	16 048	0	10 367
LAINNYA	0	0	0	0
SUB TOTAL	1 585 500	42 809 549	642 541	60 856 023
<b>BURKINA FASO</b>				
263 Cotton	749 718	17 423 886	2 505 643	57 811 322
LAINNYA	0	0	0	0
SUB TOTAL	749 718	17 423 886	2 505 643	57 811 322
<b>GUINEA BISSAU</b>				
282 Waste And Scrap Metal Of Iron/steel	0	213 000	0	98 833
LAINNYA	0	0	0	0
SUB TOTAL	0	213 000	0	98 833
<b>GAMBIA</b>				
282 Waste And Scrap Metal Of Iron/steel	865 810	11 233 470	324 103	4 445 761
222 Oil Seeds Use For Extraction Ofsoft Fixed Vegetable Oils	0	436 020	0	442 684
772 Electrical Apparatus For Making And Breaking Electrical Circuits	0	814	0	111 832
759 Parts And Accessories For Machine Of Heading 751 Or 752	0	239	0	70 173
554 Soap,cleansing And Polishing Preparations	0	5 539	0	36 000
LAINNYA	0	413	0	3 755
SUB TOTAL	865 810	11 676 495	324 103	5 110 205
<b>U.S. VIRGIN ISLANDS</b>				
682 Copper	0	330 263	0	1 727 427
582 Plates, Sheets, And Film Of Plastics	17 319	17 319	138 523	138 523
851 Footwears	9 382	9 382	136 688	136 688
771 Electric Power Machinery And Parts	0	760	0	91 473
611 Leathers	3 085	3 085	80 844	80 844
LAINNYA	34 495	38 517	181 874	220 077
SUB TOTAL	64 281	399 326	537 929	2 395 032
<b>SEYCHELLES</b>				
232 Synthetic Rubber Latex, Synthetic/reclaimed Rubber	0	43 200	0	170 640
733 Machine Tool For Working Metals	36 560	36 560	160 500	160 500
112 Alcoholic Beverages	0	2 791	0	29 005
872 Medical Instruments And Appliances	0	193	0	25 968
851 Footwears	0	7 306	0	6 359
LAINNYA	1	65	17	3 602
SUB TOTAL	36 561	90 115	160 517	396 074
<b>UGANDA</b>				
263 Cotton	0	4 117 055	0	15 543 730
611 Leathers	0	108 434	0	1 120 124

**I.6 IMPOR KOMODITI MENURUT NEGARA ASAL / IMPORT BY COUNTRY OF ORIGIN  
DAN LIMA GOLONGAN BARANG (SITC) UTAMA / AND FIVE MAJOR SITC COMMODITY GROUP  
\*\* DESEMBER / DECEMBER 2011 \*\***

Negara Asal/SITC/Uraian Golongan Barang <i>Country of Origin/SITC/group Description</i>	Berat Bersih / <i>Net Weight (Kg)</i>		Nilai CIF / <i>CIF Value (US\$)</i>	
	Bulan ini <i>Current month</i>	Kumulatif <i>Cum. Jan to date</i>	Bulan ini <i>Current month</i>	Kumulatif <i>Cum. Jan to date</i>
689 Miscellaneous Non-ferrous Basemetals Employed In Metallurgy	0	20 000	0	757 844
728 Other Machines And Equipment Specialized For Particular Industry	0	110	0	29 302
LAINNYA	0	0	0	0
SUB TOTAL	0	4 245 599	0	17 451 000
<b>CENTRAL AFRICAN REPUBLIC</b>				
263 Cotton	149 578	3 285 863	428 252	9 465 167
523 Metallicsalts And Peroxysalts	0	180 000	0	430 560
292 Crude Vegetable Materials	0	14	0	269 509
278 Other Crude Minerals	0	250 000	0	51 750
874 Measuring, Checking, Analysing, And Controlling Instrument And Appar	0	365	0	42 793
LAINNYA	0	904	0	42 966
SUB TOTAL	149 578	3 717 146	428 252	10 302 745
<b>NIGER</b>				
673 Flat Rolled Products, Not Clad	66 853	66 853	142 513	142 513
676 Iron/steel Bars, Rods, Angels, Shaped And Sections	59 644	59 644	127 165	127 165
691 Structures And Parts Of Iron/steel Or Aluminium	46 220	46 220	98 580	98 580
793 Ships, Boats, And Floating Structures	0	2 391	0	69 345
713 Internal Combustion Piston Engines And Parts	0	1 116	0	32 361
LAINNYA	4 815	46 424	10 292	137 638
SUB TOTAL	177 532	222 648	378 550	607 602
<b>CHAD</b>				
263 Cotton	0	877 295	0	3 229 580
LAINNYA	0	0	0	0
SUB TOTAL	0	877 295	0	3 229 580
<b>DJIBOUTI</b>				
054 Vegetables, Fresh, Chilled, Frozen Or Simply Preserved	69 000	649 540	63 451	596 569
282 Waste And Scrap Metal Of Iron/steel	147 210	947 284	63 742	397 646
LAINNYA	0	0	0	0
SUB TOTAL	216 210	1 596 824	127 193	994 215
<b>SAINT HELENA</b>				
764 Telecommunication Equipments And Parts	0	1 211	0	1 056 764
513 Carboxylic Acids, and Their Anhydrides, halides, peroxides	0	3 820	0	14 866
682 Copper	0	651	0	8 460
431 Animal And Vegetable Oil; Fat Processed And Their Wax	0	750	0	2 920
874 Measuring, Checking, Analysing, And Controlling Instrument And Appar	147	187	2 017	2 591
LAINNYA	1	1 194	7	10 272
SUB TOTAL	148	7 813	2 024	1 095 873
<b>SAO TOME AND PRINCIPE</b>				
821 Furnitures And Parts	0	2	0	59
892 Printed Matter	0	1	0	3
899 Other Miscellaneous Manufactured Articles	0	1	0	1
LAINNYA	0	0	0	0
SUB TOTAL	0	4	0	63
<b>SWAZILAND</b>				
516 Other Organic Chemicals	54 480	254 240	292 739	1 337 335
731 Machine Tools By Removing Metal	0	14 705	0	590 413
724 Textile/leather Machinery And Parts	0	26 814	0	294 623
745 Other Non-electical Machinery, Tools, And Mechanical Apparatus	33 666	178 114	40 280	280 318
771 Electric Power Machinery And Parts	11 701	11 701	229 041	229 041
LAINNYA	8 834	36 964	188 721	1 128 322
SUB TOTAL	108 681	522 538	750 781	3 860 052
<b>SOUTH AFRICA</b>				
251 Pulp And Waste Paper	16 340 259	292 071 780	15 074 644	326 511 767
282 Waste And Scrap Metal Of Iron/steel	30 863 226	285 677 351	14 358 890	130 526 384
684 Aluminium	1 300 945	11 444 859	2 863 503	29 114 583
061 Sugar, Molasses, And Honey	0	31 480 500	0	22 262 979
263 Cotton	969 183	6 138 666	2 393 507	20 460 647
LAINNYA	3 903 971	94 264 359	12 710 678	176 900 214
SUB TOTAL	53 377 584	721 077 515	47 401 222	705 776 574

**I.6 IMPOR KOMODITI MENURUT NEGARA ASAL / IMPORT BY COUNTRY OF ORIGIN  
DAN LIMA GOLONGAN BARANG (SITC) UTAMA / AND FIVE MAJOR SITC COMMODITY GROUP  
\*\* DESEMBER / DECEMBER 2011 \*\***

Negara Asal/SITC/Uraian Golongan Barang <i>Country of Origin/SITC/group Description</i>	Berat Bersih / <i>Net Weight (Kg)</i>		Nilai CIF / <i>CIF Value (US\$)</i>	
	Bulan ini <i>Current month</i>	Kumulatif <i>Cum. Jan to date</i>	Bulan ini <i>Current month</i>	Kumulatif <i>Cum. Jan to date</i>
<b>ZIMBABWE</b>				
121 Tobacco, Unmanufactured And Refused	248 520	1 787 040	948 552	10 747 602
263 Cotton	440 894	3 645 027	1 107 662	9 350 461
074 Tea And Mate	168 780	336 880	91 141	181 915
821 Furnitures And Parts	0	145	0	3 605
575 Other Plastics In Primary Forms	0	5	0	5
LAINNYA	0	0	0	0
SUB TOTAL	858 194	5 769 097	2 147 355	20 283 588
<b>ZAMBIA</b>				
263 Cotton	0	488 488	0	1 179 229
121 Tobacco, Unmanufactured And Refused	0	40 773	0	362 273
685 Lead	0	64 660	0	148 718
694 Nails, Screws, Nuts, Bolts, Rivets Of Iron/steel Or Copper	0	1	0	19
LAINNYA	0	0	0	0
SUB TOTAL	0	593 922	0	1 690 239
<b>MALAWI</b>				
263 Cotton	987 869	2 378 311	2 408 912	6 094 848
074 Tea And Mate	0	101 283	0	212 511
121 Tobacco, Unmanufactured And Refused	0	94 297	0	153 916
075 Spices	0	79 000	0	55 300
773 Equipment For Distributing Electricity	5	5	146	146
LAINNYA	0	0	0	0
SUB TOTAL	987 874	2 652 896	2 409 058	6 516 721
<b>COMOROS</b>				
075 Spices	91 343	101 206	1 525 429	1 690 141
232 Synthetic Rubber Latex, Synthetic/reclaimed Rubber	0	2	0	83
LAINNYA	0	0	0	0
SUB TOTAL	91 343	101 208	1 525 429	1 690 224
<b>BURUNDI</b>				
776 Thermionic, Cold Cathode, And Photo Cathode Valves/tubes	0	1	0	6
LAINNYA	0	0	0	0
SUB TOTAL	0	1	0	6
<b>MAURITIUS</b>				
282 Waste And Scrap Metal Of Iron/steel	966 250	9 654 650	394 474	3 923 779
081 Feeding Stuff For Animals	0	1 980 845	0	2 133 817
845 Articles Of Apparel	1 945	18 510	64 971	653 250
278 Other Crude Minerals	0	52 500	0	231 525
844 Women's Coats/jackets, Knitted	260	3 095	8 085	123 940
LAINNYA	450	183 532	15 030	184 296
SUB TOTAL	968 905	11 893 132	482 560	7 250 607
<b>RWANDA</b>				
653 Fabrics, Woven, Of Man-made Fibres	0	563	0	6 205
764 Telecommunication Equipments And Parts	0	108	0	2 060
696 Cutlery	0	20	0	158
655 Knitted Or Crocheted Fabrics	0	5	0	53
657 Special Yarns, textile Fabrics	0	1	0	8
LAINNYA	0	0	0	0
SUB TOTAL	0	697	0	8 484
<b>VIRGIN ISLANDS (BRITISH)</b>				
657 Special Yarns, textile Fabrics	3 783	291 252	43 302	2 968 225
231 Natural Rubber Latex; natural Rubber And Similar Natural Gums	40 320	236 000	136 685	1 066 552
793 Ships, Boats, And Floating Structures	0	1 104 470	0	842 080
232 Synthetic Rubber Latex, Synthetic/reclaimed Rubber	0	135 360	0	697 229
821 Furnitures And Parts	0	76 100	0	682 890
LAINNYA	834	457 102	24 208	1 907 203
SUB TOTAL	44 937	2 300 284	204 195	8 164 179
<b>OTHER AFRICA</b>				
656 Tulle, lace, embroidery, ribbons, trimmings And Other Small Wares	0	24	0	385
LAINNYA	0	0	0	0
SUB TOTAL	0	24	0	385

**I.6 IMPOR KOMODITI MENURUT NEGARA ASAL / IMPORT BY COUNTRY OF ORIGIN  
DAN LIMA GOLONGAN BARANG (SITC) UTAMA / AND FIVE MAJOR SITC COMMODITY GROUP  
\*\* DESEMBER / DECEMBER 2011 \*\***

Negara Asal/SITC/Uraian Golongan Barang <i>Country of Origin/SITC/group Description</i>	Berat Bersih / <i>Net Weight (Kg)</i>		Nilai CIF / <i>CIF Value (US\$)</i>	
	Bulan ini <i>Current month</i>	Kumulatif <i>Cum. Jan to date</i>	Bulan ini <i>Current month</i>	Kumulatif <i>Cum. Jan to date</i>
<b>AUSTRALIA</b>				
041 Wheat And Meslin, Unmilled	179 802 375	3 737 762 215	62 138 582	1 389 444 338
684 Alumunium	9 070 586	123 393 154	24 544 896	329 895 791
001 Live Animals Other Than Fish	10 586 700	122 459 575	29 890 495	328 303 198
263 Cotton	6 006 272	81 674 271	17 373 625	302 215 698
682 Copper	1 477 920	24 860 621	11 211 945	228 863 018
LAINNYA	346 464 270	4 066 110 829	288 950 007	2 598 346 966
SUB TOTAL	553 408 123	8 156 260 665	434 109 550	5 177 069 009
<b>NEW ZEALAND</b>				
022 Milk,cream, And Milk Products Other Than Butter Or Cheese	4 446 965	59 011 837	19 885 631	261 205 043
251 Pulp And Waste Paper	17 316 620	189 576 754	6 671 026	89 801 976
011 Meat Of Bovine Animals Fresh, Chilled Or Frozen	2 364 936	21 116 583	8 239 068	76 528 324
023 Butter And Other Fats From Milk	393 220	8 235 375	2 146 295	46 128 722
024 Cheese And Curds	881 762	8 930 323	4 145 252	41 086 905
LAINNYA	16 762 041	250 722 302	16 561 409	214 477 522
SUB TOTAL	42 165 544	537 593 174	57 648 681	729 228 492
<b>MICRONESIA, FED. STATES OF</b>				
292 Crude Vegetable Materials	312	2 829	1 042	8 712
057 Fruit And Nut; Fresh Or Dried	1	5	2	10
661 Lime,cement And Fabricated Construction Materials	0	2	0	4
LAINNYA	0	0	0	0
SUB TOTAL	313	2 836	1 044	8 726
<b>GUAM</b>				
692 Metal Containers For Storage And Transportations	574	574	10 306	10 306
666 Pottery	438	438	7 844	7 844
665 Glassware	66	66	1 185	1 185
899 Other Miscellaneous Manufactured Articles	0	292	0	1 115
893 Article Of Plastics	63	63	1 106	1 106
LAINNYA	62	90	1 110	1 479
SUB TOTAL	1 203	1 523	21 551	23 035
<b>PALAU</b>				
291 Crude Animal Materials	0	31 600	0	47 400
LAINNYA	0	0	0	0
SUB TOTAL	0	31 600	0	47 400
<b>NAURU</b>				
582 Plates, Sheets, And Film Of Plastics	0	52	0	356
641 Papers And Paperboards	0	27	0	329
772 Electrical Apparatus For Making And Breaking Electrical Circuits	0	16	0	69
LAINNYA	0	0	0	0
SUB TOTAL	0	95	0	754
<b>NEW CALEDONIA</b>				
684 Alumunium	0	57 400	0	146 979
282 Waste And Scrap Metal Of Iron/steel	0	69 120	0	33 178
728 Other Machines And Equipment Specialized For Particular Industry	0	1 629	0	30 295
778 Electrical Machinery And Apparatus	0	660	0	22 344
874 Measuring, Checking, Analysing, And Controlling Instrument And Appar	0	1 062	0	13 666
LAINNYA	0	2 243	0	36 872
SUB TOTAL	0	132 114	0	283 334
<b>NORTHERN MARIANA ISLANDS</b>				
695 Tools For Used In The Hand Or In Machines	0	17	0	61 632
656 Tulle,lace,embroidery,ribbons,trimmings And Other Small Wares	0	67	0	1 146
LAINNYA	0	0	0	0
SUB TOTAL	0	84	0	62 778
<b>SAINT VINCENT AND THE GRENADINES</b>				
793 Ships, Boats, And Floating Structures	1 083 000	1 083 000	316 575	316 575
752 Automatic Data Processing Machines And Their Units	0	8 000	0	171 194
679 Tubes, Pipes, Hollow Profile, Pipe Fitting Of Iron/steel	0	7 676	0	55 671
772 Electrical Apparatus For Making And Breaking Electrical Circuits	0	14 496	0	30 923
716 Rotating Electric Plants And Parts	0	5 754	0	23 496
LAINNYA	0	108 497	0	183 042
SUB TOTAL	1 083 000	1 227 423	316 575	780 901

**I.6 IMPOR KOMODITI MENURUT NEGARA ASAL / IMPORT BY COUNTRY OF ORIGIN  
DAN LIMA GOLONGAN BARANG (SITC) UTAMA / AND FIVE MAJOR SITC COMMODITY GROUP  
\*\* DESEMBER / DECEMBER 2011 \*\***

Negara Asal/SITC/Uraian Golongan Barang <i>Country of Origin/SITC/group Description</i>	Berat Bersih / <i>Net Weight (Kg)</i>		Nilai CIF / <i>CIF Value (US\$)</i>	
	Bulan ini <i>Current month</i>	Kumulatif <i>Cum. Jan to date</i>	Bulan ini <i>Current month</i>	Kumulatif <i>Cum. Jan to date</i>
<b>BRITISH INDIAN OCEAN TERRITORY</b>				
652 Cotton Fabrics, Woven	0	1 145	0	33 344
653 Fabrics, Woven, Of Man-made Fibres	0	894	0	22 898
533 Pigments, Paints, Varnishes, And Related Materials	0	657	0	16 306
728 Other Machines And Equipment Specialized For Particular Industry	0	1 250	0	12 297
694 Nails, Screws, Nuts, Bolts, Rivets Of Iron/steel Or Copper	8 450	8 450	11 055	11 055
LAINNYA	818	915	8 942	13 236
<b>SUB TOTAL</b>	<b>9 268</b>	<b>13 311</b>	<b>19 997</b>	<b>109 136</b>
<b>AMERICAN SAMOA</b>				
743 Pumps, Compressors, Fans, Blowers, Centrifuges, And Parts	241 538	4 979 510	146 906	3 176 551
592 Starches, Inulin, And Wheat Glutenal Buminoidal Substances; Glues	0	129 824	0	1 175 983
744 Mechanical Handling Equipments And Parts	0	112 081	0	1 136 205
653 Fabrics, Woven, Of Man-made Fibres	0	1 451	0	845 423
748 Transmission Shafts And Cranks	6 490	564 535	3 744	333 714
LAINNYA	7 005	713 784	41 322	999 690
<b>SUB TOTAL</b>	<b>255 033</b>	<b>6 501 185</b>	<b>191 972</b>	<b>7 667 566</b>
<b>COOK ISLANDS</b>				
793 Ships, Boats, And Floating Structures	0	86 000	0	1 130 000
747 Taps, Cocks, And Valves For Pipes	0	5	0	228
LAINNYA	0	0	0	0
<b>SUB TOTAL</b>	<b>0</b>	<b>86 005</b>	<b>0</b>	<b>1 130 228</b>
<b>FIJI</b>				
081 Feeding Stuff For Animals	0	576 140	0	515 700
282 Waste And Scrap Metal Of Iron/steel	0	1 134 230	0	407 720
685 Lead	18 711	60 711	44 905	156 202
292 Crude Vegetable Materials	0	600	0	151 140
111 Non-alcoholic Beverages, Nes	0	115 317	0	115 545
LAINNYA	0	75 104	0	152 916
<b>SUB TOTAL</b>	<b>18 711</b>	<b>1 962 102</b>	<b>44 905</b>	<b>1 499 223</b>
<b>KIRIBATI</b>				
581 Tubes, Pipes, And Hoses Of Plastics	0	3	0	34
845 Articles Of Apparel	0	1	0	7
LAINNYA	0	0	0	0
<b>SUB TOTAL</b>	<b>0</b>	<b>4</b>	<b>0</b>	<b>41</b>
<b>MARSHALL ISLANDS</b>				
793 Ships, Boats, And Floating Structures	0	11 634 000	0	8 300 000
273 Stone, Sand And Gravel	0	365	0	777
881 Photographic Apparatus And Equipments	0	4	0	228
845 Articles Of Apparel	0	1	0	25
LAINNYA	0	0	0	0
<b>SUB TOTAL</b>	<b>0</b>	<b>11 634 370</b>	<b>0</b>	<b>8 301 030</b>
<b>SAMOA</b>				
724 Textile/leather Machinery And Parts	32 217	32 217	235 766	235 766
851 Footwears	826	826	10 745	10 745
629 Articles Of Rubbers	910	910	6 663	6 663
655 Knitted Or Crocheted Fabrics	0	177	0	3 412
772 Electrical Apparatus For Making And Breaking Electrical Circuits	0	31	0	1 043
LAINNYA	0	28	0	582
<b>SUB TOTAL</b>	<b>33 953</b>	<b>34 189</b>	<b>253 174</b>	<b>258 211</b>
<b>SOLOMON ISLANDS</b>				
072 Cocoa	330 000	3 132 500	829 515	9 449 792
246 Wood In Chips Or Particles And Waste	0	10 729 000	0	1 205 218
749 Non-electric Parts And Accessories Of Machineries	0	94	0	1 369
LAINNYA	0	0	0	0
<b>SUB TOTAL</b>	<b>330 000</b>	<b>13 861 594</b>	<b>829 515</b>	<b>10 656 379</b>
<b>CHRISTMAS ISLANDS</b>				
562 Fertilizers, Manufactured	0	35 000 000	0	5 050 000
772 Electrical Apparatus For Making And Breaking Electrical Circuits	0	1 548	0	55 327
747 Taps, Cocks, And Valves For Pipes	0	225	0	2 966

**I.6 IMPOR KOMODITI MENURUT NEGARA ASAL / IMPORT BY COUNTRY OF ORIGIN  
DAN LIMA GOLONGAN BARANG (SITC) UTAMA / AND FIVE MAJOR SITC COMMODITY GROUP  
\*\* DESEMBER / DECEMBER 2011 \*\***

Negara Asal/SITC/Uraian Golongan Barang <i>Country of Origin/SITC/group Description</i>	Berat Bersih / <i>Net Weight (Kg)</i>		Nilai CIF / <i>CIF Value (US\$)</i>	
	Bulan ini <i>Current month</i>	Kumulatif <i>Cum. Jan to date</i>	Bulan ini <i>Current month</i>	Kumulatif <i>Cum. Jan to date</i>
656 Tulle,lace,enbroidery,ribbons,trimmings And Other Small Wares	15	15	1 431	1 431
895 Office And Stationery Supplies	0	2 254	0	348
LAINNYA	1	1	4	4
<b>SUB TOTAL</b>	<b>16</b>	<b>35 004 043</b>	<b>1 435</b>	<b>5 110 076</b>
<b>COCOS (KEELING) ISLANDS</b>				
898 Musical Instrument And Parts/accessories	0	149	0	3 121
893 Article Of Plastics	0	702	0	3 116
699 Manufactures Of Base Metals	0	145	0	793
629 Articles Of Rubbers	0	9	0	770
771 Electric Power Machinery And Parts	0	3	0	409
LAINNYA	0	16	0	1 173
<b>SUB TOTAL</b>	<b>0</b>	<b>1 024</b>	<b>0</b>	<b>9 382</b>
<b>TOKELAU</b>				
728 Other Machines And Equipment Specialized For Particular Industry	0	11 088	0	150 706
232 Synthetic Rubber Latex, Synthetic/reclaimed Rubber	16 800	16 800	67 200	67 200
629 Articles Of Rubbers	0	26	0	1 594
746 Ball Or Roller Bearings	0	136	0	1 090
653 Fabrics, Woven, Of Man-made Fibres	0	86	0	1 030
LAINNYA	0	191	0	1 702
<b>SUB TOTAL</b>	<b>16 800</b>	<b>28 327</b>	<b>67 200</b>	<b>223 322</b>
<b>EAST TIMOR</b>				
071 Coffee And Coffee Substitutes	26 500	732 201	5 859	1 373 837
247 Wood In The Rough Or Roughly Squared	0	42 300	0	29 900
282 Waste And Scrap Metal Of Iron/steel	0	40 400	0	11 180
223 Oil Seeds Use For Extraction Of Other Fixed Vegetable Oils	0	31 633	0	4 039
713 Internal Combustion Piston Engines And Parts	0	25	0	2 087
LAINNYA	3 758	9 482	1 305	3 871
<b>SUB TOTAL</b>	<b>30 258</b>	<b>856 041</b>	<b>7 164</b>	<b>1 424 914</b>
<b>UNITED STATES</b>				
792 Aircraft And Associated Equipments And Parts	464 231	2 791 186	389 861 826	2 146 238 756
222 Oil Seeds Use For Extraction Ofsoft Fixed Vegetable Oils	271 302 489	1 848 202 979	147 535 138	1 059 033 118
263 Cotton	1 837 462	177 400 377	6 532 684	616 708 794
081 Feeding Stuff For Animals	66 220 147	834 695 132	40 360 600	459 694 614
723 Civil Engineering And Contractor Plants And Equipments/parts	3 178 441	27 755 779	50 202 410	412 781 986
LAINNYA	251 933 588	3 574 666 892	531 655 232	6 118 749 031
<b>SUB TOTAL</b>	<b>594 936 358</b>	<b>6 465 512 345</b>	<b>1 166 147 890</b>	<b>10 813 206 299</b>
<b>CANADA</b>				
562 Fertilizers, Manufactured	98 637 001	1 538 698 358	49 198 550	703 097 577
041 Wheat And Meslin, Unmilled	128 337 140	982 156 117	58 654 236	447 677 511
251 Pulp And Waste Paper	24 326 578	415 070 388	18 409 544	321 737 517
792 Aircraft And Associated Equipments And Parts	21 079	197 806	35 918 725	105 838 947
723 Civil Engineering And Contractor Plants And Equipments/parts	2 220 552	5 594 868	43 121 285	103 532 807
LAINNYA	15 238 486	196 502 392	31 600 151	333 942 103
<b>SUB TOTAL</b>	<b>268 780 836</b>	<b>3 138 219 929</b>	<b>236 902 491</b>	<b>2 015 826 462</b>
<b>MEXICO</b>				
764 Telecommunication Equipments And Parts	46 114	474 200	24 921 242	184 862 261
579 Waste And Scrap Of Plastics	2 092 475	30 288 870	2 554 699	28 266 841
263 Cotton	17 839	7 201 894	74 723	26 446 202
672 Ingots And Other Iron/steel In Primary Forms	0	30 925 847	0	20 552 700
752 Automatic Data Processing Machines And Their Units	7 295	185 478	1 740 797	19 718 552
LAINNYA	1 631 563	28 599 225	9 143 544	132 823 590
<b>SUB TOTAL</b>	<b>3 795 286</b>	<b>97 675 514</b>	<b>38 435 005</b>	<b>412 670 146</b>
<b>GUATEMALA</b>				
061 Sugar, Molasses, And Honey	0	50 350 000	0	35 308 890
724 Textile/leather Machinery And Parts	0	667 736	0	5 492 267
598 Miscellaneous Chemical Products	0	22 470	0	100 001
651 Textile Yarns	0	18 300	0	60 038
551 Essential Oils, Perfumes, And Flavour Materials	20	199	8 259	46 952
LAINNYA	72	41 628	2 313	121 333
<b>SUB TOTAL</b>	<b>92</b>	<b>51 100 333</b>	<b>10 572</b>	<b>41 129 481</b>

**I.6 IMPOR KOMODITI MENURUT NEGARA ASAL / IMPORT BY COUNTRY OF ORIGIN  
DAN LIMA GOLONGAN BARANG (SITC) UTAMA / AND FIVE MAJOR SITC COMMODITY GROUP  
\*\* DESEMBER / DECEMBER 2011 \*\***

Negara Asal/SITC/Uraian Golongan Barang <i>Country of Origin/SITC/group Description</i>	Berat Bersih / <i>Net Weight (Kg)</i>		Nilai CIF / <i>CIF Value (US\$)</i>	
	Bulan ini <i>Current month</i>	Kumulatif <i>Cum. Jan to date</i>	Bulan ini <i>Current month</i>	Kumulatif <i>Cum. Jan to date</i>
<b>HONDURAS</b>				
282 Waste And Scrap Metal Of Iron/steel	511 104	1 531 850	247 885	663 984
579 Waste And Scrap Of Plastics	0	601 245	0	174 984
653 Fabrics, Woven, Of Man-made Fibres	0	11 489	0	112 438
845 Articles Of Apparel	190	1 723	21 667	111 517
269 Old Clothing And Other Old Textile Articles; Rags	0	120 897	0	106 271
LAINNYA	5	3 972	419	56 950
<b>SUB TOTAL</b>	<b>511 299</b>	<b>2 271 176</b>	<b>269 971</b>	<b>1 226 144</b>
<b>NICARAGUA</b>				
845 Articles Of Apparel	3	749	100	44 227
655 Knitted Or Crocheted Fabrics	0	3 170	0	41 114
211 Hides And Skins, Raw	0	19 800	0	6 930
621 Materials Of Rubber	59	188	1 458	4 409
724 Textile/leather Machinery And Parts	0	433	0	2 420
LAINNYA	430	1 194	2 350	4 627
<b>SUB TOTAL</b>	<b>492</b>	<b>25 534</b>	<b>3 908</b>	<b>103 727</b>
<b>PANAMA</b>				
793 Ships, Boats, And Floating Structures	4 469 000	78 200 000	2 757 016	66 197 016
282 Waste And Scrap Metal Of Iron/steel	1 238 278	16 548 388	560 652	7 611 277
598 Miscellaneous Chemical Products	0	45 436	0	376 353
574 Poliacetals And Polycarbons In Primary Forms	0	144 000	0	331 200
575 Other Plastics In Primary Forms	0	37 612	0	290 967
LAINNYA	12 530	203 782	22 532	737 485
<b>SUB TOTAL</b>	<b>5 719 808</b>	<b>95 179 218</b>	<b>3 340 200</b>	<b>75 544 298</b>
<b>CUBA</b>				
542 Medicaments, Including Veterinary Medicaments	47	800	111 494	1 347 700
282 Waste And Scrap Metal Of Iron/steel	0	398 260	0	179 394
121 Tobacco, Unmanufactured And Refused	0	32 773	0	137 007
771 Electric Power Machinery And Parts	0	1 829	0	21 025
591 Disinfectants, Insecticides, And Fungicides Put In Forms	112	112	2 182	2 182
LAINNYA	0	417	0	2 131
<b>SUB TOTAL</b>	<b>159</b>	<b>434 191</b>	<b>113 676</b>	<b>1 689 439</b>
<b>CURACAO</b>				
746 Ball Or Roller Bearings	0	5	0	26
LAINNYA	0	0	0	0
<b>SUB TOTAL</b>	<b>0</b>	<b>5</b>	<b>0</b>	<b>26</b>
<b>SURINAME</b>				
282 Waste And Scrap Metal Of Iron/steel	430 700	7 108 203	158 671	3 058 650
792 Aircraft And Associated Equipments And Parts	0	99	0	87 207
248 Wood, simply Worked And Railway Sleeper Of Wood	0	58 200	0	44 977
575 Other Plastics In Primary Forms	0	3 750	0	22 125
746 Ball Or Roller Bearings	0	74	0	1 542
LAINNYA	0	11	0	563
<b>SUB TOTAL</b>	<b>430 700</b>	<b>7 170 337</b>	<b>158 671</b>	<b>3 215 064</b>
<b>CHILE</b>				
281 Iron Ore And Concentrates	0	625 255 000	0	151 783 067
682 Copper	1 099 054	10 388 984	8 548 403	94 489 980
251 Pulp And Waste Paper	1 285 052	54 933 371	853 072	44 287 893
057 Fruit And Nut; Fresh Or Dried	20 000	10 396 755	34 600	23 145 847
562 Fertilizers, Manufactured	1 040 000	30 175 000	660 400	19 212 910
LAINNYA	3 441 697	43 970 559	3 109 003	39 341 829
<b>SUB TOTAL</b>	<b>6 885 803</b>	<b>775 119 669</b>	<b>13 205 478</b>	<b>372 261 526</b>
<b>VENEZUELA</b>				
541 Medicinal And Pharmaceutical Products	234	5 175	10 271	295 114
514 Nitrogen-function Compounds	0	63 550	0	289 355
685 Lead	0	94 971	0	202 278
749 Non-electric Parts And Accessories Of Machineries	0	1 813	0	19 396
728 Other Machines And Equipment Specialized For Particular Industry	200	2 250	5 506	18 766
LAINNYA	88	1 091	15 438	37 754
<b>SUB TOTAL</b>	<b>522</b>	<b>168 850</b>	<b>31 215</b>	<b>862 663</b>

**I.6 IMPOR KOMODITI MENURUT NEGARA ASAL / IMPORT BY COUNTRY OF ORIGIN  
DAN LIMA GOLONGAN BARANG (SITC) UTAMA / AND FIVE MAJOR SITC COMMODITY GROUP  
\*\* DESEMBER / DECEMBER 2011 \*\***

Negara Asal/SITC/Uraian Golongan Barang <i>Country of Origin/SITC/group Description</i>	Berat Bersih / <i>Net Weight (Kg)</i>		Nilai CIF / <i>CIF Value (US\$)</i>	
	Bulan ini <i>Current month</i>	Kumulatif <i>Cum. Jan to date</i>	Bulan ini <i>Current month</i>	Kumulatif <i>Cum. Jan to date</i>
<b>ARGENTINA</b>				
081 Feeding Stuff For Animals	251 922 210	2 282 290 691	104 689 636	1 031 840 039
044 Maize, Unmilled	11 796 400	1 074 479 719	3 996 628	357 203 984
679 Tubes, Pipes, Hollow Profile, Pipe Fitting Of Iron/steel	67 310	31 862 599	107 750	46 791 749
222 Oil Seeds Use For Extraction Ofsoft Fixed Vegetable Oils	0	73 101 037	0	42 462 699
263 Cotton	3 882 248	13 937 354	8 119 329	39 903 517
LAINNYA	1 026 079	51 897 003	3 206 956	67 763 715
<b>SUB TOTAL</b>	<b>268 694 247</b>	<b>3 527 568 403</b>	<b>120 120 299</b>	<b>1 585 965 703</b>
<b>BRAZIL</b>				
061 Sugar, Molasses, And Honey	87 015 613	757 219 266	60 097 941	506 692 432
263 Cotton	14 070 746	79 698 973	43 602 797	238 681 465
281 Iron Ore And Concentrates	0	910 913 125	0	215 612 497
672 Ingots And Other Iron/steel In Primary Forms	61 230 232	277 890 892	41 880 528	197 576 745
081 Feeding Stuff For Animals	21 926 180	293 466 244	9 550 698	133 628 049
LAINNYA	75 264 964	449 194 745	61 917 510	605 873 582
<b>SUB TOTAL</b>	<b>259 507 735</b>	<b>2 768 383 245</b>	<b>217 049 474</b>	<b>1 898 064 770</b>
<b>COLOMBIA</b>				
542 Medicaments, Including Veterinary Medicaments	0	17 836	0	11 225 255
282 Waste And Scrap Metal Of Iron/steel	2 495 809	16 879 665	1 125 383	7 414 076
591 Disinfectants, Insecticides, And Fungicides Put In Forms	36 000	837 340	127 080	3 495 249
325 Coke And Semi Coke Of Coal/lignite/peat	972 972	7 210 245	410 403	3 066 776
522 Inorganic Chemical Elements, Oxides And Halogen Salts	0	1 992 000	0	2 194 790
LAINNYA	175 256	1 940 878	358 440	4 559 671
<b>SUB TOTAL</b>	<b>3 680 037</b>	<b>28 877 964</b>	<b>2 021 306</b>	<b>31 955 817</b>
<b>BOLIVIA</b>				
522 Inorganic Chemical Elements, Oxides And Halogen Salts	0	216 000	0	157 200
611 Leathers	0	14 505	0	123 625
759 Parts And Accessories For Machine Of Heading 751 Or 752	0	16	0	17 970
634 Veneers,plywood,improved/reconstituted Wood Worked	0	249	0	4 391
772 Electrical Apparatus For Making And Breaking Electrical Circuits	0	50	0	3 567
LAINNYA	0	434	0	4 388
<b>SUB TOTAL</b>	<b>0</b>	<b>231 254</b>	<b>0</b>	<b>311 141</b>
<b>URUGUAY</b>				
222 Oil Seeds Use For Extraction Ofsoft Fixed Vegetable Oils	0	16 825 281	0	9 576 190
248 Wood, simply Worked And Railway Sleeper Of Wood	120 231	5 744 864	70 673	4 236 714
057 Fruit And Nut; Fresh Or Dried	24 000	1 260 758	18 016	1 146 453
679 Tubes, Pipes, Hollow Profile, Pipe Fitting Of Iron/steel	0	281 398	0	650 042
629 Articles Of Rubbers	0	27 480	0	377 025
LAINNYA	230 604	936 860	212 812	1 136 201
<b>SUB TOTAL</b>	<b>374 835</b>	<b>25 076 641</b>	<b>301 501</b>	<b>17 122 625</b>
<b>PARAGUAY</b>				
081 Feeding Stuff For Animals	0	50 989 445	0	24 006 294
263 Cotton	315 058	935 243	711 940	2 671 545
222 Oil Seeds Use For Extraction Ofsoft Fixed Vegetable Oils	0	2 148 880	0	1 213 649
282 Waste And Scrap Metal Of Iron/steel	0	985 260	0	448 867
551 Essential Oils, Perfumes, And Flavour Materials	0	4 234	0	92 749
LAINNYA	0	57 012	0	174 407
<b>SUB TOTAL</b>	<b>315 058</b>	<b>55 120 074</b>	<b>711 940</b>	<b>28 607 511</b>
<b>ECUADOR</b>				
071 Coffee And Coffee Substitutes	31 000	248 150	266 600	1 960 175
121 Tobacco, Unmanufactured And Refused	224	79 513	1 862	1 695 026
411 Animal Oils And Fats	217 180	626 378	310 518	833 958
081 Feeding Stuff For Animals	0	502 220	0	553 949
771 Electric Power Machinery And Parts	75	16 081	3 276	508 023
LAINNYA	12 346	87 875	37 878	927 659
<b>SUB TOTAL</b>	<b>260 825</b>	<b>1 560 217</b>	<b>620 134</b>	<b>6 478 790</b>
<b>PERU</b>				
081 Feeding Stuff For Animals	1 591 730	19 091 633	2 168 333	27 470 343
057 Fruit And Nut; Fresh Or Dried	130 872	4 820 020	277 266	9 802 577
562 Fertilizers, Manufactured	0	49 402 200	0	6 175 276
411 Animal Oils And Fats	838 590	2 292 418	1 320 718	3 336 689
523 Metallicsalts And Peroxysalts	220 000	1 730 200	176 080	1 691 012
LAINNYA	342 928	2 060 351	432 091	2 912 726
<b>SUB TOTAL</b>	<b>3 124 120</b>	<b>79 396 822</b>	<b>4 374 488</b>	<b>51 388 623</b>

**I.6 IMPOR KOMODITI MENURUT NEGARA ASAL / IMPORT BY COUNTRY OF ORIGIN  
DAN LIMA GOLONGAN BARANG (SITC) UTAMA / AND FIVE MAJOR SITC COMMODITY GROUP  
\*\* DESEMBER / DECEMBER 2011 \*\***

Negara Asal/SITC/Uraian Golongan Barang <i>Country of Origin/SITC/group Description</i>	Berat Bersih / <i>Net Weight (Kg)</i>		Nilai CIF / <i>CIF Value (US\$)</i>	
	Bulan ini <i>Current month</i>	Kumulatif <i>Cum. Jan to date</i>	Bulan ini <i>Current month</i>	Kumulatif <i>Cum. Jan to date</i>
<b>GUYANA</b>				
278 Other Crude Minerals	0	279 545	0	164 215
036 Crustaceans, Molluscs, And Aquatic Invertebrates	0	24 914	0	122 745
792 Aircraft And Associated Equipments And Parts	0	18	0	13 979
652 Cotton Fabrics, Woven	0	1	0	22
LAINNYA	0	0	0	0
<b>SUB TOTAL</b>	<b>0</b>	<b>304 478</b>	<b>0</b>	<b>300 961</b>
<b>TRINIDAD AND TOBAGO</b>				
671 Pig Iron,spiegeleisen,sponge Iron, And Ferro-alloys	0	60 437 200	0	29 917 610
282 Waste And Scrap Metal Of Iron/steel	723 235	7 504 325	332 772	3 463 595
251 Pulp And Waste Paper	129 710	687 615	38 913	191 401
899 Other Miscellaneous Manufactured Articles	0	780	0	26 532
747 Taps, Cocks, And Valves For Pipes	0	3	0	1 858
LAINNYA	0	0	0	0
<b>SUB TOTAL</b>	<b>852 945</b>	<b>68 629 923</b>	<b>371 685</b>	<b>33 600 996</b>
<b>BAHAMAS</b>				
282 Waste And Scrap Metal Of Iron/steel	231 074	1 694 750	115 538	732 375
778 Electrical Machinery And Apparatus	0	183	0	26 364
112 Alcoholic Beverages	0	3 964	0	22 995
728 Other Machines And Equipment Specialized For Particular Industry	0	126	0	18 205
735 Parts Of Machine Tools	0	71	0	10 178
LAINNYA	0	3	0	97
<b>SUB TOTAL</b>	<b>231 074</b>	<b>1 699 097</b>	<b>115 538</b>	<b>810 214</b>
<b>JAMAICA</b>				
282 Waste And Scrap Metal Of Iron/steel	0	2 011 866	0	920 644
288 Non-ferrous Base Metal Waste And Scraps	18 700	250 204	31 416	449 920
251 Pulp And Waste Paper	0	55 400	0	24 930
071 Coffee And Coffee Substitutes	0	350	0	20 825
657 Special Yarns,textile Fabrics	300	300	17 181	17 181
LAINNYA	10	662	1 630	29 667
<b>SUB TOTAL</b>	<b>19 010</b>	<b>2 318 782</b>	<b>50 227</b>	<b>1 463 167</b>
<b>PUERTO RICO</b>				
282 Waste And Scrap Metal Of Iron/steel	242 655	21 651 602	115 261	8 970 240
515 Organo-inorganic And Heterocyclic Compounds	42	2 528	780 000	2 554 637
542 Medicaments, Including Veterinary Medicaments	634	5 419	300 371	2 308 337
776 Thermionic, Cold Cathode, And Photo Cathode Valves/tubes	0	7 498	0	1 566 406
759 Parts And Accessories For Machine Of Heading 751 Or 752	27	6 237	4 981	1 230 259
LAINNYA	1 708	84 571	215 175	1 812 212
<b>SUB TOTAL</b>	<b>245 066</b>	<b>21 757 855</b>	<b>1 415 788</b>	<b>18 442 091</b>
<b>BELIZE</b>				
793 Ships, Boats, And Floating Structures	2 592 000	2 592 000	3 400 710	3 400 710
652 Cotton Fabrics, Woven	4 390	9 210	99 505	212 949
231 Natural Rubber Latex;natural Rubber And Similar Natural Gums	0	40 320	0	159 264
741 Heating And Cooling Equipments And Parts	0	57 233	0	112 281
653 Fabrics, Woven, Of Man-made Fibres	0	1 185	0	27 989
LAINNYA	9 099	33 528	27 885	45 259
<b>SUB TOTAL</b>	<b>2 605 489</b>	<b>2 733 476</b>	<b>3 528 100</b>	<b>3 958 452</b>
<b>DOMINICAN REPUBLIC</b>				
282 Waste And Scrap Metal Of Iron/steel	1 039 685	19 969 668	385 936	8 566 213
121 Tobacco, Unmanufactured And Refused	0	41 936	0	251 911
579 Waste And Scrap Of Plastics	0	205 977	0	131 551
122 Tobacco, Manufactured	0	36 563	0	79 004
288 Non-ferrous Base Metal Waste And Scraps	0	38 060	0	71 442
LAINNYA	45	239 954	9 118	198 790
<b>SUB TOTAL</b>	<b>1 039 730</b>	<b>20 532 158</b>	<b>395 054</b>	<b>9 298 911</b>
<b>EL SALVADOR</b>				
282 Waste And Scrap Metal Of Iron/steel	0	3 864 033	0	1 530 258
081 Feeding Stuff For Animals	0	167 900	0	176 295
542 Medicaments, Including Veterinary Medicaments	0	1 000	0	23 000
845 Articles Of Apparel	338	2 018	759	14 254
001 Live Animals Other Than Fish	84	84	3 572	3 572
LAINNYA	8	111	406	2 885
<b>SUB TOTAL</b>	<b>430</b>	<b>4 035 146</b>	<b>4 737</b>	<b>1 750 264</b>

**I.6 IMPOR KOMODITI MENURUT NEGARA ASAL / IMPORT BY COUNTRY OF ORIGIN  
DAN LIMA GOLONGAN BARANG (SITC) UTAMA / AND FIVE MAJOR SITC COMMODITY GROUP  
\*\* DESEMBER / DECEMBER 2011 \*\***

Negara Asal/SITC/Uraian Golongan Barang <i>Country of Origin/SITC/group Description</i>	Berat Bersih / <i>Net Weight (Kg)</i>		Nilai CIF / <i>CIF Value (US\$)</i>	
	Bulan ini <i>Current month</i>	Kumulatif <i>Cum. Jan to date</i>	Bulan ini <i>Current month</i>	Kumulatif <i>Cum. Jan to date</i>
<b>COSTA RICA</b>				
759 Parts And Accessories For Machine Of Heading 751 Or 752	384	11 393	303 043	3 214 554
292 Crude Vegetable Materials	0	86	0	2 000 000
223 Oil Seeds Use For Extraction Of Other Fixed Vegetable Oils	2 986	7 164	585 083	1 351 196
611 Leathers	0	55 560	0	961 237
282 Waste And Scrap Metal Of Iron/steel	231 000	2 048 300	105 336	909 841
LAINNYA	3 280	526 855	60 807	984 903
<b>SUB TOTAL</b>	<b>237 650</b>	<b>2 649 358</b>	<b>1 054 269</b>	<b>9 421 731</b>
<b>HAITI</b>				
282 Waste And Scrap Metal Of Iron/steel	3 373 924	17 524 513	1 578 124	7 781 921
551 Essential Oils, Perfumes, And Flavour Materials	0	129	0	12 166
845 Articles Of Apparel	4	98	203	5 235
764 Telecommunication Equipments And Parts	0	5	0	2 107
LAINNYA	0	0	0	0
<b>SUB TOTAL</b>	<b>3 373 928</b>	<b>17 524 745</b>	<b>1 578 327</b>	<b>7 801 429</b>
<b>BARBADOS</b>				
282 Waste And Scrap Metal Of Iron/steel	204 030	2 157 340	96 686	982 419
575 Other Plastics In Primary Forms	0	2 000	0	5 400
874 Measuring, Checking, Analysing, And Controlling Instrument And Appar	0	21	0	272
112 Alcoholic Beverages	0	59	0	271
LAINNYA	0	0	0	0
<b>SUB TOTAL</b>	<b>204 030</b>	<b>2 159 420</b>	<b>96 686</b>	<b>988 362</b>
<b>ANTIGUA AND BARBUDA</b>				
793 Ships, Boats, And Floating Structures	4 901 000	11 153 000	4 750 000	13 845 000
263 Cotton	0	146 060	0	595 707
282 Waste And Scrap Metal Of Iron/steel	0	171 031	0	79 187
723 Civil Engineering And Contractor Plants And Equipments/parts	0	2 927	0	72 488
764 Telecommunication Equipments And Parts	0	14	0	6 816
LAINNYA	1	6 078	63	6 312
<b>SUB TOTAL</b>	<b>4 901 001</b>	<b>11 479 110</b>	<b>4 750 063</b>	<b>14 605 510</b>
<b>ANGUILLA</b>				
651 Textile Yarns	0	3 486	0	48 804
081 Feeding Stuff For Animals	0	38 000	0	23 940
LAINNYA	0	0	0	0
<b>SUB TOTAL</b>	<b>0</b>	<b>41 486</b>	<b>0</b>	<b>72 744</b>
<b>BERMUDA</b>				
793 Ships, Boats, And Floating Structures	2 892 000	8 212 000	2 250 000	4 150 000
629 Articles Of Rubbers	1	1	1	1
LAINNYA	0	0	0	0
<b>SUB TOTAL</b>	<b>2 892 001</b>	<b>8 212 001</b>	<b>2 250 001</b>	<b>4 150 001</b>
<b>CAPE VERDE</b>				
282 Waste And Scrap Metal Of Iron/steel	0	664 950	0	253 416
057 Fruit And Nut; Fresh Or Dried	22 248	22 248	19 005	19 005
894 Baby Carriages, Toys, Games, And Sporting Goods	0	11 825	0	4 793
897 Jewellery, Goldsmith, Silversmith Wares, And Other Articles	0	129	0	2 221
747 Taps, Cocks, And Valves For Pipes	0	1	0	20
LAINNYA	0	0	0	0
<b>SUB TOTAL</b>	<b>22 248</b>	<b>699 153</b>	<b>19 005</b>	<b>279 455</b>
<b>CAYMAN ISLANDS</b>				
728 Other Machines And Equipment Specialized For Particular Industry	3 007	3 007	128 583	128 583
575 Other Plastics In Primary Forms	0	4 945	0	14 674
LAINNYA	0	0	0	0
<b>SUB TOTAL</b>	<b>3 007</b>	<b>7 952</b>	<b>128 583</b>	<b>143 257</b>
<b>DOMINICA</b>				
282 Waste And Scrap Metal Of Iron/steel	1 055 880	1 229 885	507 760	584 839
551 Essential Oils, Perfumes, And Flavour Materials	0	953	0	22 382
892 Printed Matter	0	37	0	1 339
874 Measuring, Checking, Analysing, And Controlling Instrument And Appar	0	60	0	1 204
845 Articles Of Apparel	0	15	0	778
LAINNYA	0	2	0	440
<b>SUB TOTAL</b>	<b>1 055 880</b>	<b>1 230 952</b>	<b>507 760</b>	<b>610 982</b>

**I.6 IMPOR KOMODITI MENURUT NEGARA ASAL / IMPORT BY COUNTRY OF ORIGIN  
DAN LIMA GOLONGAN BARANG (SITC) UTAMA / AND FIVE MAJOR SITC COMMODITY GROUP  
\*\* DESEMBER / DECEMBER 2011 \*\***

Negara Asal/SITC/Uraian Golongan Barang <i>Country of Origin/SITC/group Description</i>	Berat Bersih / <i>Net Weight (Kg)</i>		Nilai CIF / <i>CIF Value (US\$)</i>	
	Bulan ini <i>Current month</i>	Kumulatif <i>Cum. Jan to date</i>	Bulan ini <i>Current month</i>	Kumulatif <i>Cum. Jan to date</i>
<b>FALKLAND ISLANDS</b>				
759 Parts And Accessories For Machine Of Heading 751 Or 752	0	3	0	1 820
LAINNYA	0	0	0	0
SUB TOTAL	0	3	0	1 820
<b>FRENCH GUIANA</b>				
288 Non-ferrous Base Metal Waste And Scraps	0	7 255	0	14 147
248 Wood, simply Worked And Railway Sleeper Of Wood	0	18 843	0	9 469
LAINNYA	0	0	0	0
SUB TOTAL	0	26 098	0	23 616
<b>FRENCH POLYNESIA</b>				
291 Crude Animal Materials	0	53 809	0	25 587
682 Copper	0	37	0	3 339
892 Printed Matter	0	120	0	900
LAINNYA	0	0	0	0
SUB TOTAL	0	53 966	0	29 826
<b>GREENLAND</b>				
036 Crustaceans, Molluscs, And Aquatic Invertebrates	0	252 268	0	1 210 392
655 Knitted Or Crocheted Fabrics	0	17	0	594
845 Articles Of Apparel	0	1	0	16
892 Printed Matter	0	1	0	16
LAINNYA	0	0	0	0
SUB TOTAL	0	252 287	0	1 211 018
<b>GRENADA</b>				
282 Waste And Scrap Metal Of Iron/steel	87 736	87 736	41 411	41 411
684 Alumunium	0	129	0	3 630
873 Meters And Counters	8	8	2 570	2 570
LAINNYA	0	0	0	0
SUB TOTAL	87 744	87 873	43 981	47 611
<b>MARTINIQUE</b>				
282 Waste And Scrap Metal Of Iron/steel	0	229 670	0	59 714
LAINNYA	0	0	0	0
SUB TOTAL	0	229 670	0	59 714
<b>NETHERLANDS ANTILLES</b>				
793 Ships, Boats, And Floating Structures	0	638 000	0	3 904 425
334 Petroleum Products, Refined	0	226 500	0	686 609
575 Other Plastics In Primary Forms	0	60 724	0	341 440
641 Papers And Paperboards	0	39 689	0	103 134
574 Poliacetals And Polycarbons In Primary Forms	0	1 848	0	27 110
LAINNYA	7 593	65 453	9 704	249 591
SUB TOTAL	7 593	1 032 214	9 704	5 312 309
<b>NORFOLK ISLANDS</b>				
598 Miscellaneous Chemical Products	13 200	133 440	85 494	772 404
821 Furnitures And Parts	0	1 306	0	4 365
672 Ingots And Other Iron/steel In Primary Forms	0	90	0	300
LAINNYA	0	0	0	0
SUB TOTAL	13 200	134 836	85 494	777 069
<b>SAINT LUCIA</b>				
749 Non-electric Parts And Accessories Of Machineries	0	1	0	107
LAINNYA	0	0	0	0
SUB TOTAL	0	1	0	107
<b>SAN MARINO</b>				
772 Electrical Apparatus For Making And Breaking Electrical Circuits	0	381	0	6 200
621 Materials Of Rubber	0	25	0	3 613
874 Measuring, Checking, Analysing, And Controlling Instrument And Appar	0	1	0	228
728 Other Machines And Equipment Specialized For Particular Industry	0	1	0	157
LAINNYA	0	0	0	0
SUB TOTAL	0	408	0	10 198

**I.6 IMPOR KOMODITI MENURUT NEGARA ASAL / IMPORT BY COUNTRY OF ORIGIN  
DAN LIMA GOLONGAN BARANG (SITC) UTAMA / AND FIVE MAJOR SITC COMMODITY GROUP  
\*\* DESEMBER / DECEMBER 2011 \*\***

Negara Asal/SITC/Uraian Golongan Barang <i>Country of Origin/SITC/group Description</i>	Berat Bersih / <i>Net Weight (Kg)</i>		Nilai CIF / <i>CIF Value (US\$)</i>	
	Bulan ini <i>Current month</i>	Kumulatif <i>Cum. Jan to date</i>	Bulan ini <i>Current month</i>	Kumulatif <i>Cum. Jan to date</i>
<b>GUADELOUPE</b>				
724 Textile/leather Machinery And Parts	0	2	0	592
699 Manufactures Of Base Metals	0	1	0	5
LAINNYA	0	0	0	0
<b>SUB TOTAL</b>	<b>0</b>	<b>3</b>	<b>0</b>	<b>597</b>
<b>SAINT KITTS AND NEVIS</b>				
898 Musical Instrument And Parts/accessories	0	1	0	1
LAINNYA	0	0	0	0
<b>SUB TOTAL</b>	<b>0</b>	<b>1</b>	<b>0</b>	<b>1</b>
<b>UNITED KINGDOM</b>				
282 Waste And Scrap Metal Of Iron/steel	5 796 940	260 584 507	2 759 884	124 559 446
251 Pulp And Waste Paper	23 164 286	373 715 482	5 486 088	96 386 416
782 Motor Vehicle For The Transportation Of Goods	922 873	8 705 621	10 490 299	93 373 564
792 Aircraft And Associated Equipments And Parts	1 285	153 454	3 973 720	55 259 777
723 Civil Engineering And Contractor Plants And Equipments/parts	597 402	4 623 252	7 383 634	54 449 170
LAINNYA	10 738 465	118 704 211	68 284 894	749 905 433
<b>SUB TOTAL</b>	<b>41 221 251</b>	<b>766 486 527</b>	<b>98 378 519</b>	<b>1 173 933 806</b>
<b>NETHERLANDS</b>				
022 Milk,cream, And Milk Products Other Than Butter Or Cheese	1 592 927	27 885 530	5 055 166	74 943 418
782 Motor Vehicle For The Transportation Of Goods	685 740	4 238 813	6 378 890	40 149 084
764 Telecommunication Equipments And Parts	5 113	26 946	11 767 446	34 500 839
251 Pulp And Waste Paper	6 438 160	131 078 804	1 626 899	34 153 467
098 Edible Products And Preparations	238 884	4 850 963	965 451	33 070 694
LAINNYA	16 628 444	149 310 373	66 465 469	591 680 971
<b>SUB TOTAL</b>	<b>25 589 268</b>	<b>317 391 429</b>	<b>92 259 321</b>	<b>808 498 473</b>
<b>FRANCE</b>				
792 Aircraft And Associated Equipments And Parts	229 329	896 323	142 850 022	581 647 430
723 Civil Engineering And Contractor Plants And Equipments/parts	1 134 874	11 945 417	11 993 018	157 672 024
251 Pulp And Waste Paper	12 613 923	156 216 423	7 377 263	110 778 732
679 Tubes, Pipes, Hollow Profile, Pipe Fitting Of Iron/steel	5 723 449	46 955 821	12 394 048	92 836 713
764 Telecommunication Equipments And Parts	11 461	321 195	15 802 249	92 712 845
LAINNYA	23 563 247	192 921 983	84 089 912	968 985 626
<b>SUB TOTAL</b>	<b>43 276 283</b>	<b>409 257 162</b>	<b>274 506 512</b>	<b>2 004 633 370</b>
<b>GERMANY, FED. REP. OF</b>				
728 Other Machines And Equipment Specialized For Particular Industry	721 622	10 816 755	24 234 555	329 927 570
784 Parts And Accessories Of The Motor Vehicles	812 614	16 603 441	7 799 126	131 515 526
745 Other Non-electrical Machinery, Tools, And Mechanical Apparatus	50 716	1 677 124	5 278 472	115 693 791
776 Thermionic, Cold Cathode, And Photo Cathode Valves/tubes	7 066	133 838	8 024 374	114 445 399
744 Mechanical Handling Equipments And Parts	2 088 940	13 366 952	20 029 999	112 430 929
LAINNYA	63 348 464	747 458 683	219 549 108	2 589 801 145
<b>SUB TOTAL</b>	<b>67 029 422</b>	<b>790 056 793</b>	<b>284 915 634</b>	<b>3 393 814 360</b>
<b>AUSTRIA</b>				
776 Thermionic, Cold Cathode, And Photo Cathode Valves/tubes	17 112	266 629	8 239 731	106 040 308
641 Papers And Paperboards	1 306 474	28 748 239	2 658 806	48 713 012
737 Metalworking Machinery And Parts	336 860	2 109 774	8 185 854	37 636 240
716 Rotating Electric Plants And Parts	70 181	750 969	2 122 485	24 459 531
725 Papermill/pulpmill Machinery And Paper Cutting Machines	37 960	346 602	1 214 606	18 651 566
LAINNYA	17 616 053	38 786 849	25 469 669	160 906 172
<b>SUB TOTAL</b>	<b>19 384 640</b>	<b>71 009 062</b>	<b>47 891 151</b>	<b>396 406 829</b>
<b>BELGIUM</b>				
515 Organo-inorganic And Heterocyclic Compounds	1 671 776	18 238 541	7 423 232	78 098 141
723 Civil Engineering And Contractor Plants And Equipments/parts	86 839	3 349 530	728 219	30 483 473
251 Pulp And Waste Paper	5 799 866	116 823 093	1 223 993	29 130 317
575 Other Plastics In Primary Forms	550 858	6 796 929	1 928 223	25 750 913
022 Milk,cream, And Milk Products Other Than Butter Or Cheese	548 000	6 483 000	1 865 890	23 102 422
LAINNYA	29 161 351	185 042 938	38 365 328	407 072 006
<b>SUB TOTAL</b>	<b>37 818 690</b>	<b>336 734 031</b>	<b>51 534 885</b>	<b>593 637 272</b>
<b>SWITZERLAND</b>				
714 Engines And Motors, Non-electric And Parts	1 861	101 644	816 707	93 203 130
724 Textile/leather Machinery And Parts	164 871	3 403 867	3 848 155	64 647 279

**I.6 IMPOR KOMODITI MENURUT NEGARA ASAL / IMPORT BY COUNTRY OF ORIGIN  
DAN LIMA GOLONGAN BARANG (SITC) UTAMA / AND FIVE MAJOR SITC COMMODITY GROUP  
\*\* DESEMBER / DECEMBER 2011 \*\***

Negara Asal/SITC/Uraian Golongan Barang <i>Country of Origin/SITC/group Description</i>	Berat Bersih / <i>Net Weight (Kg)</i>		Nilai CIF / <i>CIF Value (US\$)</i>	
	Bulan ini <i>Current month</i>	Kumulatif <i>Cum. Jan to date</i>	Bulan ini <i>Current month</i>	Kumulatif <i>Cum. Jan to date</i>
542 Medicaments, Including Veterinary Medicaments	40 696	200 049	3 799 855	31 174 290
541 Medicinal And Pharmaceutical Products	31 281	540 680	1 825 956	30 475 816
533 Pigments, Paints, Varnishes, And Related Materials	60 282	645 403	943 032	28 166 268
LAINNYA	4 466 540	56 147 933	50 583 496	376 294 309
<b>SUB TOTAL</b>	<b>4 765 531</b>	<b>61 039 576</b>	<b>61 817 201</b>	<b>623 961 092</b>
<b>LUXEMBOURG</b>				
676 Iron/steel Bars, Rods, Angels, Shaped And Sections	0	1 222 693	0	2 009 519
741 Heating And Cooling Equipments And Parts	4 258	43 485	122 080	1 258 837
745 Other Non-electical Machinery, Tools, And Mechanical Apparatus	0	7 341	0	1 050 272
598 Miscellaneous Chemical Products	400 880	3 409 983	87 163	778 070
749 Non-electric Parts And Accessories Of Machineries	21	17 744	678	398 342
LAINNYA	14 666	312 845	142 769	2 391 788
<b>SUB TOTAL</b>	<b>419 825</b>	<b>5 014 091</b>	<b>352 690</b>	<b>7 886 828</b>
<b>GIBRALTAR</b>				
759 Parts And Accessories For Machine Of Heading 751 Or 752	0	2	0	17
LAINNYA	0	0	0	0
<b>SUB TOTAL</b>	<b>0</b>	<b>2</b>	<b>0</b>	<b>17</b>
<b>MONACO</b>				
775 Household Type, Electrical/non-electrical Equipments	0	2 343	0	79 922
553 Perfumery, Cosmetics, And Toilet Preparations	141	1 719	3 713	66 162
551 Essential Oils, Perfumes, And Flavour Materials	0	2 489	0	38 361
515 Organo-inorganic And Heterocyclic Compounds	0	10	0	18 526
759 Parts And Accessories For Machine Of Heading 751 Or 752	0	176	0	15 982
LAINNYA	427	4 965	8 263	82 760
<b>SUB TOTAL</b>	<b>568</b>	<b>11 702</b>	<b>11 976</b>	<b>301 713</b>
<b>DENMARK</b>				
728 Other Machines And Equipment Specialized For Particular Industry	32 287	1 759 099	279 161	39 341 582
542 Medicaments, Including Veterinary Medicaments	3 669	42 501	1 687 962	19 229 377
022 Milk,cream, And Milk Products Other Than Butter Or Cheese	147 500	3 674 840	627 870	16 336 891
727 Food Processing Machines And Parts	26 180	367 314	543 981	15 911 164
741 Heating And Cooling Equipments And Parts	66 730	425 790	2 047 927	11 768 033
LAINNYA	929 471	22 356 541	7 330 332	73 657 083
<b>SUB TOTAL</b>	<b>1 205 837</b>	<b>28 626 085</b>	<b>12 517 233</b>	<b>176 244 130</b>
<b>NORWAY</b>				
562 Fertilizers, Manufactured	17 958 825	115 244 640	11 006 654	67 762 657
793 Ships, Boats, And Floating Structures	4 993	15 808 308	44 520	23 718 707
251 Pulp And Waste Paper	650 200	38 235 799	235 119	16 927 962
747 Taps, Cocks, And Valves For Pipes	67 217	312 861	3 211 419	15 233 186
744 Mechanical Handling Equipments And Parts	50 411	513 917	2 000 000	14 618 205
LAINNYA	1 816 318	26 036 394	9 276 115	103 710 348
<b>SUB TOTAL</b>	<b>20 547 964</b>	<b>196 151 919</b>	<b>25 773 827</b>	<b>241 971 065</b>
<b>SWEDEN</b>				
764 Telecommunication Equipments And Parts	112 685	1 458 850	35 730 797	242 778 647
782 Motor Vehicle For The Transportation Of Goods	1 548 002	17 974 127	15 200 871	180 832 878
641 Papers And Paperboards	3 919 495	40 858 229	4 353 082	48 023 507
783 Road Motor Vehicles	753 879	3 561 014	7 070 174	41 495 648
251 Pulp And Waste Paper	8 912 158	36 536 702	10 035 187	30 540 593
LAINNYA	6 137 807	87 189 436	24 565 614	342 513 364
<b>SUB TOTAL</b>	<b>21 384 026</b>	<b>187 578 358</b>	<b>96 955 725</b>	<b>886 184 637</b>
<b>FINLAND</b>				
764 Telecommunication Equipments And Parts	161 727	1 157 114	28 533 945	272 436 275
725 Papermill/pulpmill Machinery And Paper Cutting Machines	27 242	4 878 381	513 531	51 506 146
641 Papers And Paperboards	1 348 883	27 399 693	1 455 949	30 370 736
251 Pulp And Waste Paper	1 984 823	20 385 194	1 414 244	14 302 315
772 Electrical Apparatus For Making And Breaking Electrical Circuits	1 829	277 613	74 599	11 123 293
LAINNYA	1 521 471	15 267 462	12 246 715	120 357 670
<b>SUB TOTAL</b>	<b>5 045 975</b>	<b>69 365 457</b>	<b>44 238 983</b>	<b>500 096 435</b>
<b>IRELAND</b>				
022 Milk,cream, And Milk Products Other Than Butter Or Cheese	131 000	7 644 763	300 235	22 022 298
551 Essential Oils, Perfumes, And Flavour Materials	66 615	979 910	976 122	12 003 086

**I.6 IMPOR KOMODITI MENURUT NEGARA ASAL / IMPORT BY COUNTRY OF ORIGIN  
DAN LIMA GOLONGAN BARANG (SITC) UTAMA / AND FIVE MAJOR SITC COMMODITY GROUP  
\*\* DESEMBER / DECEMBER 2011 \*\***

Negara Asal/SITC/Uraian Golongan Barang <i>Country of Origin/SITC/group Description</i>	Berat Bersih / <i>Net Weight (Kg)</i>		Nilai CIF / <i>CIF Value (US\$)</i>	
	Bulan ini <i>Current month</i>	Kumulatif <i>Cum. Jan to date</i>	Bulan ini <i>Current month</i>	Kumulatif <i>Cum. Jan to date</i>
792 Aircraft And Associated Equipments And Parts	0	62 825	0	9 703 431
542 Medicaments, Including Veterinary Medicaments	2 346	22 099	1 470 598	9 292 939
098 Edible Products And Preparations	67 819	385 526	6 74 067	7 887 830
LAINNYA	3 182 268	33 936 069	3 627 200	46 965 585
<b>SUB TOTAL</b>	<b>3 450 048</b>	<b>43 031 192</b>	<b>7 048 222</b>	<b>107 875 169</b>
<b>ITALY</b>				
728 Other Machines And Equipment Specialized For Particular Industry	155 559	3 226 534	4 343 712	82 205 435
679 Tubes, Pipes, Hollow Profile, Pipe Fitting Of Iron/steel	6 851 898	35 707 200	9 937 940	79 468 983
745 Other Non-electical Machinery, Tools, And Mechanical Apparatus	143 540	1 123 489	6 346 132	77 011 920
723 Civil Engineering And Contractor Plants And Equipments/parts	1 263 123	13 335 384	4 421 985	52 287 106
747 Taps, Cocks, And Valves For Pipes	120 786	1 712 300	3 161 807	51 286 377
LAINNYA	51 122 870	359 139 392	105 711 653	880 584 114
<b>SUB TOTAL</b>	<b>59 657 776</b>	<b>414 244 299</b>	<b>133 923 229</b>	<b>1 222 843 935</b>
<b>SPAIN</b>				
728 Other Machines And Equipment Specialized For Particular Industry	37 378	1 404 880	442 858	26 390 233
782 Motor Vehicle For The Transportation Of Goods	409 390	1 784 451	4 848 895	22 791 545
533 Pigments, Paints, Varnishes, And Related Materials	1 019 110	11 741 761	1 785 181	21 011 370
251 Pulp And Waste Paper	997 964	34 793 867	1 461 719	14 356 919
625 Rubber Tyre, tyre Cases, tyre Treads, inner Tubes, And Tyre Flaps	102 138	1 542 430	722 981	13 700 287
LAINNYA	4 869 680	59 545 164	24 915 357	281 307 998
<b>SUB TOTAL</b>	<b>7 435 660</b>	<b>110 812 553</b>	<b>34 176 991</b>	<b>379 558 352</b>
<b>PORTUGAL</b>				
793 Ships, Boats, And Floating Structures	0	13 293 255	0	26 893 782
511 Hydrocarbon And Their Halogenated, Nitrated Derivatives	0	4 911 355	0	6 954 597
845 Articles Of Apparel	5 917	65 045	396 255	4 525 643
893 Article Of Plastics	71	120 625	4 819	1 528 043
842 Women's Coats/Jacket, Not Knitted	2 019	13 602	182 544	1 223 143
LAINNYA	707 032	7 704 077	1 073 591	12 018 423
<b>SUB TOTAL</b>	<b>715 039</b>	<b>26 107 959</b>	<b>1 657 209</b>	<b>53 143 631</b>
<b>ICELAND</b>				
671 Pig Iron, spiegeleisen, sponge Iron, And Ferro-alloys	59 000	651 338	194 000	2 202 128
542 Medicaments, Including Veterinary Medicaments	0	2 946	0	564 011
411 Animal Oils And Fats	0	74 870	0	322 719
752 Automatic Data Processing Machines And Their Units	0	38	0	7 658
742 Pumps For Liquid And Parts	0	550	0	6 637
LAINNYA	11	378	272	17 066
<b>SUB TOTAL</b>	<b>59 011</b>	<b>730 120</b>	<b>194 272</b>	<b>3 120 219</b>
<b>MONTSERRAT</b>				
743 Pumps, Compressors, Fans, Blowers, Centrifuges, And Parts	0	534	0	54 199
LAINNYA	0	0	0	0
<b>SUB TOTAL</b>	<b>0</b>	<b>534</b>	<b>0</b>	<b>54 199</b>
<b>GREECE</b>				
263 Cotton	4 218 058	11 443 482	10 336 062	29 945 101
251 Pulp And Waste Paper	3 638 424	68 534 811	850 698	17 295 506
121 Tobacco, Unmanufactured And Refused	0	1 468 737	0	10 617 447
771 Electric Power Machinery And Parts	26 762	170 690	307 267	2 412 882
629 Articles Of Rubbers	1	225 886	8	932 270
LAINNYA	289 987	5 241 437	311 421	6 447 476
<b>SUB TOTAL</b>	<b>8 173 232</b>	<b>87 085 043</b>	<b>11 805 456</b>	<b>67 650 682</b>
<b>ANDORRA</b>				
562 Fertilizers, Manufactured	30 005 600	30 005 600	12 752 380	12 752 380
749 Non-electric Parts And Accessories Of Machineries	0	23 660	0	213 332
571 Polymers Of Ethylene In Primary Forms	0	51 000	0	155 550
652 Cotton Fabrics, Woven	0	11 265	0	140 445
748 Transmission Shafts And Cranks	0	11	0	4 053
LAINNYA	0	104	0	10 988
<b>SUB TOTAL</b>	<b>30 005 600</b>	<b>30 091 640</b>	<b>12 752 380</b>	<b>13 276 748</b>
<b>LIECHTENSTEIN</b>				
533 Pigments, Paints, Varnishes, And Related Materials	277	8 932	2 219	50 020
772 Electrical Apparatus For Making And Breaking Electrical Circuits	574	866	22 252	43 503

**I.6 IMPOR KOMODITI MENURUT NEGARA ASAL / IMPORT BY COUNTRY OF ORIGIN  
DAN LIMA GOLONGAN BARANG (SITC) UTAMA / AND FIVE MAJOR SITC COMMODITY GROUP  
\*\* DESEMBER / DECEMBER 2011 \*\***

Negara Asal/SITC/Uraian Golongan Barang <i>Country of Origin/SITC/group Description</i>	Berat Bersih / <i>Net Weight (Kg)</i>		Nilai CIF / <i>CIF Value (US\$)</i>	
	Bulan ini <i>Current month</i>	Kumulatif <i>Cum. Jan to date</i>	Bulan ini <i>Current month</i>	Kumulatif <i>Cum. Jan to date</i>
287 Ores And Concentrates Of Basemetals	3	3	2 059	2 059
846 Clothing Accessories Of Textiles Fabrics	0	4	0	1 488
747 Taps, Cocks, And Valves For Pipes	0	40	0	1 196
LAINNYA	3	25	30	1 808
<b>SUB TOTAL</b>	<b>857</b>	<b>9 870</b>	<b>26 560</b>	<b>100 074</b>
<b>DEMOCRATIC REP. OF THE CONGO</b>				
292 Crude Vegetable Materials	0	1 315 122	0	3 076 939
899 Other Miscellaneous Manufactured Articles	0	47	0	70
LAINNYA	0	0	0	0
<b>SUB TOTAL</b>	<b>0</b>	<b>1 315 169</b>	<b>0</b>	<b>3 077 009</b>
<b>HUNGARY</b>				
764 Telecommunication Equipments And Parts	11 889	477 332	7 573 421	218 942 640
792 Aircraft And Associated Equipments And Parts	61 000	183 000	23 000 000	69 000 000
776 Thermionic, Cold Cathode, And Photo Cathode Valves/tubes	104	31 587	15 087	12 653 735
778 Electrical Machinery And Apparatus	13 584	234 196	352 788	5 918 909
541 Medicinal And Pharmaceutical Products	1 664	19 023	276 473	3 973 838
LAINNYA	692 117	2 584 218	6 250 255	30 683 025
<b>SUB TOTAL</b>	<b>780 358</b>	<b>3 529 356</b>	<b>37 468 024</b>	<b>341 172 147</b>
<b>POLAND</b>				
515 Organo-inorganic And Heterocyclic Compounds	500 552	6 137 160	1 720 531	20 030 382
022 Milk,cream, And Milk Products Other Than Butter Or Cheese	750 000	7 798 000	1 566 996	14 438 766
725 Papermill/pulpmill Machinery And Paper Cutting Machines	0	482 732	0	8 994 515
232 Synthetic Rubber Latex, Synthetic/reclaimed Rubber	47 828	2 915 230	49 160	7 839 403
778 Electrical Machinery And Apparatus	55 119	473 873	671 183	6 714 556
LAINNYA	3 800 483	26 375 178	4 829 749	42 826 326
<b>SUB TOTAL</b>	<b>5 153 982</b>	<b>44 182 173</b>	<b>8 837 619</b>	<b>100 843 948</b>
<b>ROMANIA</b>				
041 Wheat And Meslin, Unmilled	0	33 000 000	0	13 037 970
764 Telecommunication Equipments And Parts	8	17 016	487	5 710 052
728 Other Machines And Equipment Specialized For Particular Industry	0	2 829 709	0	4 894 553
679 Tubes, Pipes, Hollow Profile, Pipe Fitting Of Iron/steel	890 232	1 888 518	1 885 359	3 154 263
746 Ball Or Roller Bearings	11 582	115 455	137 623	1 423 768
LAINNYA	246 753	3 611 633	1 611 233	10 809 449
<b>SUB TOTAL</b>	<b>1 148 575</b>	<b>41 462 331</b>	<b>3 634 702</b>	<b>39 030 055</b>
<b>BULGARIA</b>				
523 Metallicsalts And Peroxysalts	6 326 760	77 211 467	1 600 168	18 241 098
075 Spices	1 180 525	13 074 890	398 919	4 482 392
772 Electrical Apparatus For Making And Breaking Electrical Circuits	6 402	91 415	175 833	2 490 283
121 Tobacco, Unmanufactured And Refused	41 580	254 463	329 829	1 231 534
776 Thermionic, Cold Cathode, And Photo Cathode Valves/tubes	16	209	87 688	1 140 437
LAINNYA	1 818 856	5 021 029	873 956	7 472 062
<b>SUB TOTAL</b>	<b>9 374 139</b>	<b>95 653 473</b>	<b>3 466 393</b>	<b>35 057 806</b>
<b>SERBIA</b>				
746 Ball Or Roller Bearings	0	62	0	995
784 Parts And Accessories Of The Motor Vehicles	0	8	0	657
748 Transmission Shafts And Cranks	0	125	0	290
759 Parts And Accessories For Machine Of Heading 751 Or 752	0	2	0	158
737 Metalworking Machinery And Parts	0	17	0	52
LAINNYA	0	0	0	0
<b>SUB TOTAL</b>	<b>0</b>	<b>214</b>	<b>0</b>	<b>2 152</b>
<b>ALBANIA</b>				
671 Pig Iron,spiegeleisen,sponge Iron, And Ferro-alloys	0	271 810	0	482 690
845 Articles Of Apparel	45	1 155	2 792	74 594
851 Footwears	11	748	591	37 168
551 Essential Oils, Perfumes, And Flavour Materials	0	114	0	1 681
874 Measuring, Checking, Analysing, And Controlling Instrument And Appar	0	1	0	1 249
LAINNYA	0	1	0	427
<b>SUB TOTAL</b>	<b>56</b>	<b>273 829</b>	<b>3 383</b>	<b>597 809</b>

**I.6 IMPOR KOMODITI MENURUT NEGARA ASAL / IMPORT BY COUNTRY OF ORIGIN  
DAN LIMA GOLONGAN BARANG (SITC) UTAMA / AND FIVE MAJOR SITC COMMODITY GROUP  
\*\* DESEMBER / DECEMBER 2011 \*\***

Negara Asal/SITC/Uraian Golongan Barang <i>Country of Origin/SITC/group Description</i>	Berat Bersih / <i>Net Weight (Kg)</i>		Nilai CIF / <i>CIF Value (US\$)</i>	
	Bulan ini <i>Current month</i>	Kumulatif <i>Cum. Jan to date</i>	Bulan ini <i>Current month</i>	Kumulatif <i>Cum. Jan to date</i>
<b>ARMENIA</b>				
752 Automatic Data Processing Machines And Their Units	0	40	0	31 689
694 Nails, Screws, Nuts, Bolts, Rivets Of Iron/steel Or Copper	0	2 411	0	25 373
892 Printed Matter	0	1	0	3
LAINNYA	0	0	0	0
<b>SUB TOTAL</b>	<b>0</b>	<b>2 452</b>	<b>0</b>	<b>57 065</b>
<b>AZERBAIJAN</b>				
333 Petroleum Oil, Crude	133 211 877	2 053 566 701	111 693 255	1 760 599 665
263 Cotton	0	97 920	0	186 300
728 Other Machines And Equipment Specialized For Particular Industry	0	1	0	1 718
678 Wire Of Iron/steel	0	1	0	192
LAINNYA	0	0	0	0
<b>SUB TOTAL</b>	<b>133 211 877</b>	<b>2 053 664 623</b>	<b>111 693 255</b>	<b>1 760 787 875</b>
<b>BELARUS</b>				
562 Fertilizers, Manufactured	59 319 014	322 876 297	31 445 713	151 512 159
625 Rubber Tyre, tyre Cases, tyre Treads, inner Tubes, And Tyre Flaps	131 549	1 729 490	824 160	7 793 961
513 Carboxylic Acids, and Their Anhydrides, halides, peroxides	0	48 000	0	115 584
871 Optical Instrument And Apparatus	0	256	0	93 273
872 Medical Instruments And Appliances	317	1 063	11 672	78 997
LAINNYA	48 433	49 082	34 933	48 511
<b>SUB TOTAL</b>	<b>59 499 313</b>	<b>324 704 188</b>	<b>32 316 478</b>	<b>159 642 485</b>
<b>KAZAKHSTAN</b>				
686 Zinc	574 480	6 160 729	1 156 036	13 611 252
673 Flat Rolled Products, Not Clad	0	12 129 570	0	9 473 194
685 Lead	0	591 521	0	1 678 008
263 Cotton	0	95 232	0	196 303
778 Electrical Machinery And Apparatus	0	19	0	10 576
LAINNYA	0	167	0	15 629
<b>SUB TOTAL</b>	<b>574 480</b>	<b>18 977 238</b>	<b>1 156 036</b>	<b>24 984 962</b>
<b>KYRGYZSTAN</b>				
575 Other Plastics In Primary Forms	0	235 251	0	440 497
682 Copper	0	23 009	0	224 660
121 Tobacco, Unmanufactured And Refused	0	39 475	0	155 925
572 Polimers Of Styrene In Primary Forms	0	18 960	0	118 614
232 Synthetic Rubber Latex, Synthetic/reclaimed Rubber	0	84 140	0	88 038
LAINNYA	17	122 394	2 347	408 048
<b>SUB TOTAL</b>	<b>17</b>	<b>523 229</b>	<b>2 347</b>	<b>1 435 782</b>
<b>MOLDOVA, REPUBLIC OF</b>				
699 Manufactures Of Base Metals	0	15 869	0	67 098
873 Meters And Counters	0	843	0	56 891
842 Women's Coats/jacket, Not Knitted	67	671	4 539	31 354
845 Articles Of Apparel	224	621	7 316	20 465
844 Women's Coats/jackets, Knitted	68	357	1 832	14 737
LAINNYA	0	2 546	0	14 621
<b>SUB TOTAL</b>	<b>359</b>	<b>20 907</b>	<b>13 687</b>	<b>205 166</b>
<b>TAJIKISTAN</b>				
684 Alumunium	0	958 314	0	2 011 601
522 Inorganic Chemical Elements, Oxides And Halogen Salts	0	35 910	0	33 576
LAINNYA	0	0	0	0
<b>SUB TOTAL</b>	<b>0</b>	<b>994 224</b>	<b>0</b>	<b>2 045 177</b>
<b>TURKMENISTAN</b>				
263 Cotton	0	150 312	0	428 382
682 Copper	0	2 619	0	29 341
841 Men's Coats/jackets, Not Knitted	96	351	3 442	14 272
842 Women's Coats/jacket, Not Knitted	0	177	0	9 374
LAINNYA	0	0	0	0
<b>SUB TOTAL</b>	<b>96</b>	<b>153 459</b>	<b>3 442</b>	<b>481 369</b>
<b>UKRAINE</b>				
672 Ingots And Other Iron/steel In Primary Forms	71 781 959	699 863 989	46 886 468	484 224 747
673 Flat Rolled Products, Not Clad	1 755 982	95 001 821	1 526 510	86 971 833

**I.6 IMPOR KOMODITI MENURUT NEGARA ASAL / IMPORT BY COUNTRY OF ORIGIN  
DAN LIMA GOLONGAN BARANG (SITC) UTAMA / AND FIVE MAJOR SITC COMMODITY GROUP  
\*\* DESEMBER / DECEMBER 2011 \*\***

Negara Asal/SITC/Uraian Golongan Barang <i>Country of Origin/SITC/group Description</i>	Berat Bersih / <i>Net Weight (Kg)</i>		Nilai CIF / <i>CIF Value (US\$)</i>	
	Bulan ini <i>Current month</i>	Kumulatif <i>Cum. Jan to date</i>	Bulan ini <i>Current month</i>	Kumulatif <i>Cum. Jan to date</i>
675 Flat Rolled Products And Alloy Steels	0	57 385 401	0	50 782 686
562 Fertilizers, Manufactured	0	54 997 293	0	22 966 863
334 Petroleum Products, Refined	0	10 097 930	0	15 970 926
LAINNYA	24 772 673	64 772 759	10 681 554	40 705 899
<b>SUB TOTAL</b>	<b>98 310 614</b>	<b>982 119 193</b>	<b>59 094 532</b>	<b>701 622 954</b>
<b>UZBEKISTAN</b>				
523 Metallicsalts And Peroxysalts	0	507 000	0	1 365 945
263 Cotton	0	219 635	0	403 103
651 Textile Yarns	55	60 289	509	242 407
611 Leathers	0	19 700	0	87 416
292 Crude Vegetable Materials	0	17 000	0	68 000
LAINNYA	0	2 211	0	20 565
<b>SUB TOTAL</b>	<b>55</b>	<b>825 835</b>	<b>509</b>	<b>2 187 436</b>
<b>LITHUANIA</b>				
041 Wheat And Meslin, Unmilled	27 300 000	27 505 470	10 810 800	10 886 824
562 Fertilizers, Manufactured	0	19 500 000	0	8 658 200
282 Waste And Scrap Metal Of Iron/steel	0	8 095 110	0	3 694 734
625 Rubber Tyre,tyre Cases,tyre Treads,inner Tubes, And Tyre Flaps	0	275 070	0	1 940 548
512 Alcohols,phenols,phenol-alcohols And Their Halogenated	0	194 447	0	652 040
LAINNYA	8 213	580 022	17 975	938 625
<b>SUB TOTAL</b>	<b>27 308 213</b>	<b>56 150 119</b>	<b>10 828 775</b>	<b>26 770 971</b>
<b>LATVIA</b>				
562 Fertilizers, Manufactured	0	32 985 850	0	15 734 250
282 Waste And Scrap Metal Of Iron/steel	0	8 961 825	0	4 338 786
232 Synthetic Rubber Latex, Synthetic/reclaimed Rubber	0	334 800	0	1 810 620
679 Tubes, Pipes, Hollow Profile, Pipe Fitting Of Iron/steel	0	119 683	0	484 229
699 Manufactures Of Base Metals	0	22 772	0	137 590
LAINNYA	25 339	150 512	26 962	360 339
<b>SUB TOTAL</b>	<b>25 339</b>	<b>42 575 442</b>	<b>26 962</b>	<b>22 865 814</b>
<b>ESTONIA</b>				
282 Waste And Scrap Metal Of Iron/steel	0	1 768 120	0	789 235
764 Telecommunication Equipments And Parts	188	44 797	9 119	596 450
641 Papers And Paperboards	0	259 344	0	337 158
251 Pulp And Waste Paper	494 360	835 210	121 118	286 170
725 Papermill/pulpmill Machinery And Paper Cutting Machines	0	1 278	0	147 000
LAINNYA	2 477	78 726	85 773	616 191
<b>SUB TOTAL</b>	<b>497 025</b>	<b>2 987 475</b>	<b>216 010</b>	<b>2 772 204</b>
<b>GEORGIA</b>				
792 Aircraft And Associated Equipments And Parts	0	3 900	0	2 040 654
288 Non-ferrous Base Metal Waste And Scraps	0	111 570	0	672 177
685 Lead	0	124 750	0	282 628
282 Waste And Scrap Metal Of Iron/steel	0	664 320	0	261 082
842 Women's Coats/jacket, Not Knitted	33	1 818	922	88 165
LAINNYA	3 543	13 075	19 898	209 136
<b>SUB TOTAL</b>	<b>3 576</b>	<b>919 433</b>	<b>20 820</b>	<b>3 553 842</b>
<b>CROATIA</b>				
737 Metalworking Machinery And Parts	41 814	290 645	213 922	1 913 815
791 Railway Vehicles And Associated Equipments	0	1 761	0	783 636
121 Tobacco, Unmanufactured And Refused	0	217 800	0	604 890
248 Wood, simply Worked And Railway Sleeper Of Wood	45 120	781 095	35 042	561 463
661 Lime,cement And Fabricated Construction Materials	21 000	419 999	9 870	216 454
LAINNYA	5 507	122 512	39 648	672 592
<b>SUB TOTAL</b>	<b>113 441</b>	<b>1 833 812</b>	<b>298 482</b>	<b>4 752 850</b>
<b>BOSNIA AND HERZEGOVINA</b>				
851 Footwears	0	8 873	0	95 621
248 Wood, simply Worked And Railway Sleeper Of Wood	0	46 303	0	46 226
775 Household Type, Electrical/non-electrical Equipments	14	190	456	5 216
743 Pumps, Compressors, Fans, Blowers, Centrifuges, And Parts	0	70	0	3 541
845 Articles Of Apparel	3	54	1 164	2 996
LAINNYA	25	64	854	2 149
<b>SUB TOTAL</b>	<b>42</b>	<b>55 554</b>	<b>2 474</b>	<b>155 749</b>

**I.6 IMPOR KOMODITI MENURUT NEGARA ASAL / IMPORT BY COUNTRY OF ORIGIN  
DAN LIMA GOLONGAN BARANG (SITC) UTAMA / AND FIVE MAJOR SITC COMMODITY GROUP  
\*\* DESEMBER / DECEMBER 2011 \*\***

Negara Asal/SITC/Uraian Golongan Barang <i>Country of Origin/SITC/group Description</i>	Berat Bersih / <i>Net Weight (Kg)</i>		Nilai CIF / <i>CIF Value (US\$)</i>	
	Bulan ini <i>Current month</i>	Kumulatif <i>Cum. Jan to date</i>	Bulan ini <i>Current month</i>	Kumulatif <i>Cum. Jan to date</i>
<b>MALTA</b>				
793 Ships, Boats, And Floating Structures	0	20 630 000	0	13 056 710
542 Medicaments, Including Veterinary Medicaments	0	3 413	0	1 493 675
711 Steam And Other Vapour Generating Boilers And Parts	0	317 950	0	870 325
251 Pulp And Waste Paper	0	1 852 700	0	509 227
282 Waste And Scrap Metal Of Iron/steel	0	729 610	0	336 264
LAINNYA	75	5 743	3 343	134 343
<b>SUB TOTAL</b>	<b>75</b>	<b>23 539 416</b>	<b>3 343</b>	<b>16 400 544</b>
<b>SLOVAKIA</b>				
764 Telecommunication Equipments And Parts	1	5 040	4	1 441 069
728 Other Machines And Equipment Specialized For Particular Industry	0	95 056	0	1 410 066
772 Electrical Apparatus For Making And Breaking Electrical Circuits	339	14 384	26 625	1 237 728
778 Electrical Machinery And Apparatus	2 228	95 664	86 379	1 228 354
776 Thermionic, Cold Cathode, And Photo Cathode Valves/tubes	0	5 326	0	703 201
LAINNYA	107 227	1 419 011	577 595	5 535 756
<b>SUB TOTAL</b>	<b>109 795</b>	<b>1 634 481</b>	<b>690 603</b>	<b>11 556 174</b>
<b>SLOVENIA</b>				
737 Metalworking Machinery And Parts	64 200	1 561 277	249 498	6 763 188
641 Papers And Paperboards	0	907 921	0	5 953 825
542 Medicaments, Including Veterinary Medicaments	781	6 417	121 554	2 074 976
598 Miscellaneous Chemical Products	0	233 312	0	1 465 097
541 Medicinal And Pharmaceutical Products	0	11 701	0	1 279 750
LAINNYA	59 111	1 672 506	527 564	8 435 623
<b>SUB TOTAL</b>	<b>124 092</b>	<b>4 393 134</b>	<b>898 616</b>	<b>25 972 459</b>
<b>CZECH REPUBLIC</b>				
251 Pulp And Waste Paper	0	12 254 188	0	13 032 650
772 Electrical Apparatus For Making And Breaking Electrical Circuits	9 400	267 202	318 336	12 083 434
716 Rotating Electric Plants And Parts	322 327	427 922	10 486 304	11 391 221
764 Telecommunication Equipments And Parts	14 982	222 634	353 274	5 808 422
514 Nitrogen-function Compounds	119 000	2 409 400	245 140	4 977 988
LAINNYA	956 746	6 623 854	4 449 602	47 007 270
<b>SUB TOTAL</b>	<b>1 422 455</b>	<b>22 205 200</b>	<b>15 852 656</b>	<b>94 300 985</b>
<b>SOUTH GEORGIA AND THE SOUTH SA</b>				
778 Electrical Machinery And Apparatus	0	495	0	54 523
641 Papers And Paperboards	0	7 896	0	37 735
554 Soap.cleansing And Polishing Preparations	0	1 656	0	4 039
893 Article Of Plastics	0	87	0	3 737
772 Electrical Apparatus For Making And Breaking Electrical Circuits	12	12	459	459
LAINNYA	0	5	0	420
<b>SUB TOTAL</b>	<b>12</b>	<b>10 151</b>	<b>459</b>	<b>100 913</b>
<b>REP. OF MACEDONIA</b>				
791 Railway Vehicles And Associated Equipments	64	1 970	1 749	127 023
679 Tubes, Pipes, Hollow Profile, Pipe Fitting Of Iron/steel	0	437	0	17 096
121 Tobacco, Unmanufactured And Refused	0	1 850	0	16 454
842 Women's Coats/jacket, Not Knitted	13	235	3 850	13 948
845 Articles Of Apparel	3	25	67	5 873
LAINNYA	3	873	123	10 309
<b>SUB TOTAL</b>	<b>83</b>	<b>5 390</b>	<b>5 789</b>	<b>190 703</b>
<b>FAEROE ISLANDS</b>				
851 Footwears	0	5	0	5
LAINNYA	0	0	0	0
<b>SUB TOTAL</b>	<b>0</b>	<b>5</b>	<b>0</b>	<b>5</b>
<b>RUSSIA FEDERATION</b>				
672 Ingots And Other Iron/steel In Primary Forms	163 409 810	792 344 893	106 412 866	514 561 140
562 Fertilizers, Manufactured	105 746 466	1 058 747 073	57 442 918	466 460 625
333 Petroleum Oil, Crude	84 256 742	405 744 672	71 190 000	348 980 221
792 Aircraft And Associated Equipments And Parts	0	58 743	0	67 226 698
334 Petroleum Products, Refined	0	54 986 492	0	46 048 389
LAINNYA	14 434 061	205 800 386	14 629 823	237 589 765
<b>SUB TOTAL</b>	<b>367 847 079</b>	<b>2 517 682 259</b>	<b>249 675 607</b>	<b>1 680 866 838</b>

**I.6 IMPOR KOMODITI MENURUT NEGARA ASAL / IMPORT BY COUNTRY OF ORIGIN  
DAN LIMA GOLONGAN BARANG (SITC) UTAMA / AND FIVE MAJOR SITC COMMODITY GROUP  
\*\* DESEMBER / DECEMBER 2011 \*\***

Negara Asal/SITC/Uraian Golongan Barang <i>Country of Origin/SITC/group Description</i>	Berat Bersih / <i>Net Weight (Kg)</i>		Nilai CIF / <i>CIF Value (US\$)</i>	
	Bulan ini <i>Current month</i>	Kumulatif <i>Cum. Jan to date</i>	Bulan ini <i>Current month</i>	Kumulatif <i>Cum. Jan to date</i>
SERBIA				
891 Arms And Ammunitions	0	94 931	0	7 135 119
098 Edible Products And Preparations	2 000	12 000	36 000	216 000
511 Hydrocarbon And Their Halogenated, Nitrated Derivatives	0	23 200	0	46 864
697 Household Equipment Of Base Metals	0	4 037	0	40 635
522 Inorganic Chemical Elements, Oxides And Halogen Salts	0	200	0	37 600
LAINNYA	20 269	43 241	44 100	86 427
SUB TOTAL	22 269	177 609	80 100	7 562 645
MONTENEGRO				
748 Transmission Shafts And Cranks	0	17	0	1 279
LAINNYA	0	0	0	0
SUB TOTAL	0	17	0	1 279

<http://www.bps.go.id>

**I.7 IMPOR KOMODITI TERTENTU MENURUT NEGARA ASAL UTAMA**  
**CERTAIN COMMODITIES IMPORT BY MAIN COUNTRY OF ORIGIN**

\*\* DESEMBER / DECEMBER 2011 \*\*

Komoditi Commodity	Negara Asal Country of Origin	Berat Bersih / Net Weight (Kg)		Nilai CIF / CIF Value (US\$)	
		Bulan ini Current month	Kumulatif Cum. Jan to date	Bulan ini Current month	Kumulatif Cum. Jan to date
Beras	VIET NAM	191 026 239	1 778 480 572	110 922 999	946 490 106
	THAILAND	90 271 400	938 695 680	57 158 060	533 001 871
	CHINA	1 207 580	4 674 772	4 468 046	15 467 092
	INDIA	2 073 800	4 064 555	855 671	6 307 944
	PAKISTAN	10 100 000	14 342 250	4 260 540	6 053 375
	OTHERS	533 430	10 218 351	641 605	5 843 119
	Sub Total		295 212 449	2 750 476 180	178 306 921
Jagung	INDIA	119 277 372	1 240 261 540	34 153 433	381 408 658
	ARGENTINA	11 796 400	1 074 479 719	3 996 628	357 203 984
	UNITED STATES	309 080	410 270 786	223 251	133 706 974
	BRAZIL	65 964 115	265 014 428	22 665 767	82 630 346
	PAKISTAN	466 320	92 284 414	136 165	28 093 143
	OTHERS	2 573	125 345 638	18 099	45 483 588
	Sub Total		197 815 860	3 207 656 525	61 193 343
Kedelai	UNITED STATES	271 302 489	1 847 899 495	147 535 138	1 058 616 644
	MALAYSIA	10 571 854	120 073 846	9 514 989	116 447 538
	ARGENTINA	0	73 037 210	0	42 384 074
	URUGUAY	0	16 825 281	0	9 576 190
	BRAZIL	0	13 550 000	0	7 740 438
	OTHERS	1 786 927	17 229 679	994 019	11 198 003
	Sub Total		283 661 270	2 088 615 511	158 044 146
Biji Gandum dan Meslin	AUSTRALIA	179 802 375	3 737 762 215	62 138 582	1 389 444 338
	CANADA	128 337 140	982 156 117	58 654 236	447 677 511
	UNITED STATES	36 010 623	747 916 587	12 198 293	307 226 391
	ROMANIA	0	33 000 000	0	13 037 970
	LITHUANIA	27 300 000	27 505 470	10 810 800	10 886 824
	OTHERS	2 288 440	76 520 000	624 936	25 713 453
	Sub Total		373 738 578	5 604 860 389	144 426 847
Tepung terigu	TURKEY	32 730 000	387 405 794	11 280 107	139 878 636
	SRI LANKA	19 845 000	207 789 520	10 281 928	105 719 519
	UKRAINE	7 219 975	31 448 975	2 477 804	11 208 766
	BELGIUM	1 450 000	22 138 250	716 150	11 046 905
	AUSTRALIA	1 673 575	14 906 400	837 040	7 258 396
	OTHERS	959 432	16 436 216	436 262	6 645 774
	Sub Total		63 877 982	680 125 155	26 029 291
Gula Pasir	THAILAND	10 000 000	70 884 000	7 165 000	53 993 047
	INDIA	0	69 429 000	0	53 191 098
	AUSTRALIA	200 008	14 355 928	177 168	13 914 952
	MALAYSIA	0	10 050 600	0	8 336 538
	KOREA, REPUBLIC OF	0	5 372 361	0	5 365 925
	OTHERS	5	11 504 523	5	9 154 503
	Sub Total		10 200 013	181 596 412	7 342 173
Gula Tebu	THAILAND	71 400 000	1 071 458 300	46 185 120	751 168 928
	BRAZIL	87 015 613	757 219 096	60 097 941	506 678 482
	AUSTRALIA	0	300 228 000	0	202 222 640
	GUATEMALA	0	50 350 000	0	35 308 890
	INDIA	0	48 750 000	0	35 234 421
	OTHERS	3 695 236	77 026 886	2 240 828	52 482 362
	Sub Total		162 110 849	2 305 032 282	108 523 889

**I.7 IMPOR KOMODITI TERTENTU MENURUT NEGARA ASAL UTAMA**  
**CERTAIN COMMODITIES IMPORT BY MAIN COUNTRY OF ORIGIN**  
**\*\* DESEMBER / DECEMBER 2011 \*\***

Komoditi Commodity	Negara Asal Country of Origin	Berat Bersih / Net Weight (Kg)		Nilai CIF / CIF Value (US\$)	
		Bulan ini Current month	Kumulatif Cum. Jan to date	Bulan ini Current month	Kumulatif Cum. Jan to date
Daging Sejenis Lembu					
	AUSTRALIA	7 961 744	60 556 796	24 814 396	195 506 760
	NEW ZEALAND	3 359 625	29 699 325	10 786 586	99 562 016
	UNITED STATES	2 596 081	12 198 071	6 237 711	25 531 581
	CANADA	0	323 386	0	622 517
	SINGAPORE	16 763	72 858	27 320	197 194
	OTHERS	0	0	0	0
	Sub Total	13 934 213	102 850 436	41 866 013	321 420 068
Daging Ayam					
	MALAYSIA	0	8 980	0	29 236
	OTHERS	0	0	0	0
	Sub Total	0	8 980	0	29 236
Garam					
	AUSTRALIA	86 724 000	1 788 140 040	4 024 784	89 976 539
	INDIA	45 560 000	1 021 513 836	1 902 130	54 049 277
	SINGAPORE	0	24 000 000	0	1 404 000
	GERMANY, FED. REP. OF	110 395	565 708	56 940	468 164
	NEW ZEALAND	0	1 127 964	0	404 520
	OTHERS	44	523 249	370	188 057
	Sub Total	132 394 439	2 835 870 797	5 984 224	146 490 557
Mentega					
	NEW ZEALAND	393 220	8 235 375	2 146 295	46 128 722
	BELGIUM	163 720	2 045 092	887 574	13 640 875
	AUSTRALIA	40 000	1 303 513	180 600	6 708 817
	UNITED STATES	0	855 908	0	5 794 320
	NETHERLANDS	0	907 953	0	5 694 525
	OTHERS	40 801	1 492 631	270 143	7 920 000
	Sub Total	637 741	14 840 472	3 484 612	85 887 259
Minyak Goreng					
	MALAYSIA	2 030 325	41 971 547	3 079 113	54 425 438
	SINGAPORE	424 507	912 111	657 680	1 586 243
	THAILAND	200 000	842 327	306 000	1 337 953
	UNITED STATES	18 380	257 866	36 151	518 114
	KOREA, REPUBLIC OF	11 208	241 726	23 435	510 026
	OTHERS	13 312	322 144	28 811	635 319
	Sub Total	2 697 732	44 547 721	4 131 190	59 013 093
Susu					
	NEW ZEALAND	4 369 790	57 708 685	19 626 472	257 320 394
	AUSTRALIA	2 907 892	43 264 621	10 437 082	154 506 591
	UNITED STATES	1 999 955	47 383 489	6 876 317	151 116 177
	PHILIPPINES	588 151	5 980 931	4 097 438	37 415 688
	NETHERLANDS	704 216	7 713 758	2 822 608	29 874 472
	OTHERS	5 414 067	45 334 819	17 485 239	166 173 380
	Sub Total	15 984 071	207 386 303	61 345 156	796 406 702
Bawang Merah					
	THAILAND	436 884	67 413 520	356 780	34 915 533
	VIET NAM	0	42 377 176	0	19 368 275
	INDIA	1 353 863	27 733 538	411 731	11 052 098
	PHILIPPINES	0	11 826 244	0	5 312 636
	MALAYSIA	16 008	5 645 376	15 019	4 353 239
	OTHERS	424 000	5 471 517	187 440	2 442 157
	Sub Total	2 230 755	160 467 371	970 970	77 443 938

**I.7 IMPOR KOMODITI TERTENTU MENURUT NEGARA ASAL UTAMA  
CERTAIN COMMODITIES IMPORT BY MAIN COUNTRY OF ORIGIN**

\*\* DESEMBER / DECEMBER 2011 \*\*

Komoditi <i>Commodity</i>	Negara Asal <i>Country of Origin</i>	Berat Bersih / <i>Net Weight (Kg)</i>		Nilai CIF / <i>CIF Value (US\$)</i>	
		Bulan ini <i>Current month</i>	Kumulatif <i>Cum. Jan to date</i>	Bulan ini <i>Current month</i>	Kumulatif <i>Cum. Jan to date</i>
Bawang putih	CHINA	37 206 284	411 293 517	20 491 572	267 663 827
	TAIWAN	0	6 057 120	0	3 530 641
	MALAYSIA	106 415	1 418 745	93 163	1 350 261
	THAILAND	0	206 728	0	132 369
	SINGAPORE	0	80 590	0	126 768
	OTHERS	5 253	33 253	4 701	15 042
	Sub Total		37 317 952	419 089 953	20 589 436
Telur Unggas	AUSTRIA	0	5	0	415
	OTHERS	0	0	0	0
	Sub Total	0	5	0	415
Kelapa	VIET NAM	47 628	1 315 359	370 650	9 941 757
	MOZAMBIQUE	0	2 470 215	0	3 761 214
	BENIN	0	1 327 890	0	1 715 140
	THAILAND	118 904	812 060	106 708	724 667
	PHILIPPINES	0	53 577	0	151 254
	OTHERS	15 876	285 085	105 000	233 184
	Sub Total		182 408	6 264 186	582 358
Kelapa Sawit	PAPUA NEW GUINEA	0	7 425	0	1 011 660
	MALAYSIA	0	3 647	0	664 726
	THAILAND	0	1 026	0	124 310
	UNITED KINGDOM	0	177	0	34 228
	INDIA	0	38 920	0	19 890
	OTHERS	0	0	0	0
	Sub Total		0	51 195	0
Lada	MALAYSIA	267 902	2 480 448	448 000	4 417 325
	VIET NAM	828	1 177 885	5 942	4 103 676
	CHINA	0	394 441	0	306 677
	HONG KONG	30 000	30 008	225 000	225 029
	JAPAN	9	266	122	67 873
	OTHERS	2 004	17 355	24 967	151 290
	Sub Total		300 743	4 100 403	704 031
Teh	VIET NAM	1 345 075	11 631 161	1 269 041	11 352 703
	KENYA	35 619	1 849 244	99 108	5 806 015
	INDIA	200 794	1 458 498	350 280	2 615 277
	ARGENTINA	72 000	1 284 800	88 080	1 574 896
	CHINA	113 351	712 454	140 785	1 275 918
	OTHERS	948 093	2 875 416	636 400	4 693 316
	Sub Total		2 714 932	19 811 573	2 583 694
Kopi	VIET NAM	3 137 293	9 779 665	6 294 601	20 638 510
	BRAZIL	211 200	1 844 610	1 250 031	10 507 255
	INDONESIA	53 940	3 034 016	136 346	5 877 302
	UNITED STATES	28 921	352 903	207 423	1 730 333
	THAILAND	210	342 625	201	1 716 133
	OTHERS	85 370	2 753 764	192 335	8 649 818
	Sub Total		3 516 934	18 107 583	8 080 937

**I.7 IMPOR KOMODITI TERTENTU MENURUT NEGARA ASAL UTAMA  
CERTAIN COMMODITIES IMPORT BY MAIN COUNTRY OF ORIGIN**

**\*\* DESEMBER / DECEMBER 2011 \*\***

Komoditi Commodity	Negara Asal Country of Origin	Berat Bersih / Net Weight (Kg)		Nilai CIF / CIF Value (US\$)	
		Bulan ini Current month	Kumulatif Cum. Jan to date	Bulan ini Current month	Kumulatif Cum. Jan to date
Cengkeh	MADAGASCAR	266 506	11 831 031	3 995 685	266 920 369
	TANZANIA, UNITED REPUBLIC OF	0	2 392 643	0	65 427 558
	BRAZIL	0	321 255	0	7 535 755
	SINGAPORE	34 514	281 347	449 632	3 194 022
	COMOROS	91 343	101 206	1 525 429	1 690 141
	OTHERS	11 000	51 204	133 100	382 747
	Sub Total		403 363	14 978 686	6 103 846
Kakao	GHANA	200 000	4 300 683	660 572	14 871 740
	COTE D'IVOIRE	800 800	4 214 150	2 607 789	14 051 993
	PAPUA NEW GUINEA	165 000	3 279 979	503 040	10 719 266
	CAMEROON	0	3 065 581	0	10 097 298
	SOLOMON ISLANDS	330 000	3 132 500	829 515	9 449 792
	OTHERS	0	1 107 216	0	3 690 943
	Sub Total		1 495 800	19 100 109	4 600 916
Cabe (segar-dingin)	VIET NAM	0	4 090 048	0	3 887 649
	THAILAND	0	1 435 789	0	1 226 675
	CHINA	38 000	1 091 533	37 962	1 101 408
	INDIA	51 998	835 647	33 591	681 566
	AUSTRALIA	0	5 929	0	24 707
	OTHERS	0	42 191	0	31 687
	Sub Total		89 998	7 501 137	71 553
Cabe (kering-tumbuk)	INDIA	988 704	12 448 425	958 001	10 121 776
	CHINA	309 724	4 496 687	403 174	5 225 477
	MALAYSIA	132 957	2 266 660	79 972	1 835 546
	THAILAND	22 010	446 724	41 577	473 626
	KOREA, REPUBLIC OF	25 247	147 103	58 585	161 583
	OTHERS	1 874	182 076	11 290	368 028
	Sub Total		1 480 516	19 987 675	1 552 599
Cabe (awet sementara)	THAILAND	0	573 250	0	533 608
	VIET NAM	0	119 372	0	190 995
	INDIA	53 250	169 850	33 974	107 478
	OTHERS	0	0	0	0
	Sub Total		53 250	862 472	33 974
Tembakau	CHINA	3 173 960	53 105 046	13 935 120	243 905 949
	BRAZIL	1 607 820	12 081 063	6 355 221	60 721 524
	TURKEY	346 116	7 863 066	2 197 107	43 556 481
	UNITED STATES	493 242	4 189 460	3 575 859	30 344 724
	INDIA	1 318 260	7 876 981	4 975 872	30 132 515
	OTHERS	2 650 496	21 454 839	10 620 848	98 526 820
	Sub Total		9 589 894	106 570 455	41 660 027
Ubi Kayu	ITALY	0	2 695	0	20 642
	CHINA	0	2 953	0	1 273
	OTHERS	0	0	0	0
	Sub Total		0	5 648	0

**K1. IMPOR KAWASAN BERIKAT / BOUND ZONE IMPORT**  
**MENURUT GOLONGAN BARANG 2 DIJIT HS / BY COMMODITY 2 DIGITS HS**  
**\*\* DESEMBER / DECEMBER 2011 \*\***

HS Uraian Golongan Barang <i>Group Description</i>	Berat Bersih / <i>Net Weight (Kg)</i>		Nilai CIF / <i>CIF Value (US\$)</i>	
	Bulan ini <i>Current month</i>	Kumulatif <i>Cum. Jan to date</i>	Bulan ini <i>Current month</i>	Kumulatif <i>Cum. Jan to date</i>
02 Meat and edible meat offal	45 450	166 621	215 175	802 958
03 Fish and crustaceans	1 012 971	21 087 652	4 951 887	73 895 246
04 Dairy products, bird's eggs, natural honey	154 036	7 186 191	545 366	27 398 714
05 Products of animal origin	30 618	974 059	482 979	22 928 133
06 Live trees and other plants	0	13 003	0	28 362
07 Edible vegetables and certain roots and tubers	18 611	6 225 513	52 036	3 910 628
08 Edible fruits and nuts	49 876	238 230	156 020	1 436 244
09 Coffee, tea, mate, and spices	703 968	7 607 527	1 692 889	17 357 217
10 Cereals	0	186 041 297	0	63 327 294
11 Products of the milling industry	37 597 811	232 739 565	17 538 840	116 405 909
12 Oil seeds and oleaginous fruits	62 451	23 974 386	148 803	17 064 220
13 Lac	1 111	52 317	8 221	237 081
14 Vegetable plaiting materials	0	7 280	0	62 082
15 Animal or vegetable oils/fats and their cleavage products	761 139	41 224 421	1 207 349	38 201 063
16 Preparations of meat/fish/crustaceans/molluscs or other aquatic inverte	35 968	301 044	264 983	1 343 802
17 Sugar and sugar confectionery	96 210 881	1 684 685 810	65 374 857	1 158 801 691
18 Cocoa and cocoa preparations	3 646	15 612	68 988	285 653
19 Preparations of cereals, flour, starch or milk	144 766	1 226 046	292 661	2 408 164
20 Preparations of vegetables, fruits, nuts or other part of plants	3 998	135 969	4 609	451 961
21 Miscellaneous edible preparations	4 992	52 384	85 889	492 996
22 Beverages, spirit, and vinegar	143 529	1 287 168	1 114 237	11 845 727
23 Residues and waste from the food industries	34	51 554	211	162 624
24 Tobacco and manufactured tobacco substitutes	1 977 066	13 595 910	14 981 454	104 871 844
25 Salts	32 731 014	459 566 639	6 133 079	91 925 722
26 Ores, slag, and ash	204 346	10 656 461	117 377	4 630 946
27 Mineral fuels, mineral oils and products of their distillation	48 575 916	383 471 053	48 613 049	381 439 026
28 Inorganic chemicals	17 339 747	219 452 942	16 194 746	197 685 376
29 Organic chemicals	17 749 257	262 641 328	28 334 152	393 967 479
30 Pharmaceutical products	1 954	81 348	163 778	2 476 180
31 Fertilizers	50 976	2 297 770	26 758	1 355 607
32 Tanning or dyeing extracts	1 831 676	30 147 540	10 916 980	166 258 671
33 Essential oils and resinoids	25 940	369 846	684 856	8 474 785
34 Soap, organic surfasce-active agents, washing, and lubricating prepara	1 128 768	12 195 240	4 370 017	45 366 887
35 Albuminoidal substances	3 642 637	21 683 654	4 895 746	55 800 609
36 Explosives	209 517	216 277	2 217 431	2 250 179
37 Photographic and cinematographic goods	130 097	1 310 401	205 316	2 596 233
38 Miscellaneous chemical products	3 678 953	49 767 659	12 230 806	161 377 761
39 Plastics and articles thereof	41 580 149	558 853 403	100 397 607	1 326 015 704
40 Rubber and articles thereof	9 830 256	110 617 541	35 044 899	441 545 840
41 Raw hides, skins, and leather	2 758 527	31 108 302	22 056 189	317 777 451
42 Articles of leather	66 153	805 245	1 130 159	13 545 167
43 Furskins and artificial fur	15 720	104 132	144 156	2 268 162
44 Wood and articles of wood	10 646 830	108 668 936	7 002 642	74 414 149
45 Cork and articles of cork	12 550	154 164	123 588	1 062 052
46 Manufactured of straw or other plaiting materials	4 719	21 141	21 827	223 842
47 Pulp of wood or of other fibrous cellulosic material	20 329 891	333 731 852	18 648 831	361 195 102
48 Paper and paperboard	7 375 069	96 327 923	21 227 535	279 028 021
49 Printed books, newspapers, pictures, and other products of printing in	54 349	1 193 099	1 206 394	18 743 818
50 Silk	23 468	394 324	709 114	6 532 722
51 Wool, fine or coarse animal hair	272 077	3 975 441	7 535 717	90 050 187
52 Cotton	13 557 895	185 535 507	102 812 324	1 411 123 535
53 Other vegetable textile fibres	439 171	2 825 080	3 044 842	17 534 597
54 Man-made filaments	7 408 979	90 700 253	73 913 187	872 252 888
55 Man-made staple fibres	6 646 360	135 411 974	37 933 760	616 389 012
56 Wadding, felt, and non-wovens	1 162 573	17 975 531	8 244 547	132 321 531
57 Carpets and other textile floor coverings	56 617	596 908	701 922	6 170 174
58 Special woven fabrics	1 218 448	16 667 918	18 494 185	253 230 396
59 Impregnated, coated, covered or laminated textile fabrics	2 408 128	26 997 370	21 584 811	266 914 550
60 Knitted or crocheted fabrics	9 649 953	118 052 766	96 070 346	1 162 288 479
61 Articles of apparel and clothing accessories, knitted or crocheted	244 297	2 049 115	3 141 704	26 081 456
62 Articles of apparel and clothing accessories, not knitted or crocheted	259 868	3 108 436	4 940 994	57 114 190
63 Other made up textile articles	69 151	1 244 290	540 233	11 890 436
64 Footwear, gaiters and the like	903 381	8 722 425	14 593 001	130 036 315
65 Headgear and parts thereof	10 885	234 984	215 672	3 045 404
66 Umbrellas, walking sticks, seat-sticks, whips, riding crops and parts	754	10 299	2 026	50 154
67 Prepared feathers and articles	28 874	153 161	655 199	6 419 056

**K1. IMPOR KAWASAN BERIKAT / BOUND ZONE IMPORT**  
**MENURUT GOLONGAN BARANG 2 DIJIT HS / BY COMMODITY 2 DIGITS HS**  
**\*\* DESEMBER / DECEMBER 2011 \*\***

HS Uraian Golongan Barang <i>Group Description</i>	Berat Bersih / <i>Net Weight (Kg)</i>		Nilai CIF / <i>CIF Value (US\$)</i>	
	Bulan ini <i>Current month</i>	Kumulatif <i>Cum. Jan to date</i>	Bulan ini <i>Current month</i>	Kumulatif <i>Cum. Jan to date</i>
68 Articles of stone, plaster, cement, asbestos, mica or similar material	696 723	9 161 865	1 411 200	21 714 955
69 Ceramic products	1 281 342	11 109 918	2 621 111	23 096 354
70 Glass and glassware	9 069 980	90 579 892	9 010 953	93 560 990
71 Natural and cultured pearls, precious/semi precious stones, and precio	7 909	202 118	3 587 673	63 213 701
72 Iron and steel	41 665 823	467 225 945	39 546 253	486 876 917
73 Articles of iro and steel	13 203 902	124 208 301	38 980 574	375 379 072
74 Cooper and articles thereof	7 040 770	85 350 669	48 919 506	730 473 528
75 Nickel and articles thereof	22 098	251 647	593 533	7 285 064
76 Aluminium and articles thereof	5 729 459	52 592 634	19 411 451	214 430 140
78 Lead and articles thereof	731 916	15 089 612	1 537 683	38 728 589
79 Zinc and articles thereof	779 475	7 597 109	1 576 973	19 930 836
80 Tin and articles thereof	34 138	7 436 654	1 084 392	22 050 111
81 Other base metal	30 617	436 486	5 062 122	26 767 886
82 Tools, implements, cutlery, spoon and forks, of base metal and parts t	111 170	3 015 824	7 665 831	86 244 440
83 Miscellaneous articles of base metal	658 226	11 241 906	9 006 290	111 540 210
84 Nuclear reactors, boilers, machinery and mechanical appliances	16 748 558	196 537 191	242 492 499	2 510 866 799
85 Electrical machinery and equipments	13 429 769	178 059 805	410 852 455	5 191 663 356
86 Railway and tramway locomotive, mechanical traffic, and all kinds	79 088	261 394	272 022	1 226 388
87 Vehicles other than railway/tramway, and parts and accessories thereof	6 266 916	83 605 257	21 934 472	467 494 568
88 Aircraft and its components	51 976	1 097 920	46 684 570	264 565 389
89 Ships, boat, and floating structures	761	30 041 902	112 694	45 118 351
90 Optical, photographic, cinematographic, measuring, checking, medical	352 252	11 071 912	16 258 994	185 452 988
91 Clocks and watches and parts thereof	4 148	91 815	96 394	1 727 328
92 Musical instruments	800 053	10 393 907	10 668 099	137 461 469
93 Arms and ammunition	5	361	43	5 011
94 Furnitures, bedding, mattress supports, cushions and stuffed furnishin	701 417	2 462 177	2 963 917	18 379 615
95 Toys, games and sports requisiters	492 235	4 555 566	903 459	11 891 984
96 Miscellaneous manufactured articles	612 080	10 161 692	10 325 605	155 741 903
97 Works of arts, collectors' piece and antiques	34	8 759	655	151 375
98 Vehicles in ckd and their components	770 614	14 080 370	8 277 716	205 558 051
<b>TOTAL IMPORT</b>	<b>524 672 266</b>	<b>6 966 919 845</b>	<b>1 808 288 095</b>	<b>22 603 186 832</b>

**K2. IMPOR KAWASAN BERIKAT / BOUND ZONE IMPORT**  
**MENURUT GOLONGAN BARANG SITC / BY SITC COMMODITY GROUP**  
**\*\* DESEMBER / DECEMBER 2011 \*\***

SITC Uraian Golongan Barang Group Description	Berat Bersih / Net Weight (Kg)		Nilai CIF / CIF Value (US\$)	
	Bulan ini Current month	Kumulatif Cum. Jan to date	Bulan ini Current month	Kumulatif Cum. Jan to date
<b>A. By Commodity 1 Dijit SITC</b>				
0 Food and Live Animals	98 420 645	1 916 198 506	73 756 558	1 353 112 290
1 Beverages and Tobacco	2 113 595	14 861 200	16 072 381	115 942 392
2 Crude Materials, Inedible	94 769 333	1 305 442 699	93 705 955	1 523 470 803
3 Mineral Fuels, Lubricants, etc.	48 575 916	383 471 043	48 613 049	381 438 597
4 Animal & Vegetable Oils/Fats	761 139	29 203 587	1 207 349	35 324 879
5 Chemicals	121 816 646	1 359 431 229	181 949 362	2 257 250 742
6 Manufactured Goods	113 005 569	1 354 129 621	569 027 228	7 125 180 515
7 Machinery and Transportation Equipments	37 000 381	502 932 274	718 927 970	8 617 751 067
8 Miscellaneous Manufactured Articles	8 208 940	101 247 812	103 070 451	1 165 096 673
9 Special Commodities and Transaction	102	1 874	1 957 792	28 618 874
<b>B. By Commodity 2 Dijit SITC</b>				
01 Meat and meat preparations	45 627	289 972	220 484	993 342
02 Dairy product and eggs	155 624	6 727 249	559 099	26 551 761
03 Fish, crustaceans, molluscs and their preparations	1 048 762	21 265 345	5 211 561	75 048 664
04 Cereals and cereal preparations	85 311	187 775 411	162 942	65 523 671
05 Fruits and vegetables	95 345	6 674 771	226 609	5 890 099
06 Sugar, sugar preparations, and honey	96 210 881	1 685 146 367	65 374 857	1 159 663 137
07 Coffee, tea, cocoa, and spices	708 572	7 649 190	1 771 704	17 837 710
08 Feeding stuff for animals	34	51 554	211	162 624
09 Miscellaneous food preparations	70 489	618 647	229 091	1 441 282
11 Beverages	136 529	1 265 290	1 090 927	11 070 548
12 Tobacco and tobacco manufactured	1 977 066	13 595 910	14 981 454	104 871 844
21 Hides, skins and furskins	7	3 739	472	506 456
22 Oil seeds, nuts, and kernels	0	22 500 017	0	13 503 095
23 Crude rubber	8 755 563	99 893 282	26 465 966	334 822 933
24 Wood, lumber, and cork	2 918 449	46 165 664	2 006 887	33 720 436
25 Pulp and waste paper	20 329 891	333 731 852	18 648 831	361 195 102
26 Textile fibres and their waste	9 987 311	189 218 938	28 407 538	570 577 457
27 Crude fertilizers and crude minerals	26 842 870	397 323 621	5 425 902	86 273 998
28 Metalliferous ores and metal scraps	25 841 062	214 084 730	12 110 356	96 056 908
29 Crude animals and vegetable materials, nes	94 180	2 520 856	640 003	26 814 418
32 Coal, coke, and briquettes	0	181 363	0	152 514
33 Petroleum and petroleum products	48 575 104	383 213 156	48 483 491	380 777 042
34 Gas; natural and manufactured	812	76 524	129 558	509 041
41 Animal oils and fats	0	1	0	59
42 Fixed vegetable oils/fats	622 800	28 097 293	984 136	32 785 235
43 Animal vegetable oils/fats	138 339	1 106 293	223 213	2 539 585
51 Organic chemicals	17 810 362	275 369 069	27 007 320	382 234 425
52 Inorganic chemicals	16 877 725	215 880 896	15 832 232	194 758 647
53 Dyeing, tanning, and colouring materials	1 850 192	30 470 517	10 840 833	165 108 643
54 Medical and pharmaceutical products	19 840	661 966	1 887 549	23 917 576
55 Essential oils and perfumery materials	568 634	6 145 312	2 608 485	29 106 251
56 Manufactured fertilizers	427	2 047 113	2 379	1 182 834
57 Plastics in primary forms	36 842 789	491 430 874	68 294 785	904 158 571
58 Plastics in non-primary forms	2 355 562	32 839 401	16 811 099	208 580 898
59 Chemical materials and its products, nes	45 491 115	304 586 081	38 664 680	348 202 897
61 Leather, leather med, nes	2 776 746	31 283 698	22 223 332	320 446 845
62 Rubber manufactured, nes	1 036 933	10 281 601	8 281 270	103 428 539
63 Wood and cork manufactured	7 740 931	62 657 436	5 119 343	41 755 765
64 Paper, paperboard, and manufactured thereof	6 928 814	90 995 351	13 936 258	189 870 563
65 Textile yarns, fabrics, and their products	33 002 645	412 051 839	343 406 226	4 278 832 513
66 Non metallic minerals manufactured	16 992 879	175 680 826	13 634 002	143 210 972
67 Iron and steel	27 298 753	367 614 617	45 589 510	592 359 344
68 Non ferrous metals	13 066 810	152 779 434	74 117 183	1 008 938 776
69 Manufactured of metal, nes	4 161 058	50 784 819	42 720 104	446 337 198
71 Power generating machine and equipments	1 729 797	25 405 119	17 764 812	321 262 606
72 Machinery specialized for particular industry	6 768 925	80 851 031	126 276 894	1 235 230 407
73 Metalworking machinery	1 482 565	11 095 023	23 642 838	180 102 251

**K2. IMPOR KAWASAN BERIKAT / BOUND ZONE IMPORT**  
**MENURUT GOLONGAN BARANG SITC / BY SITC COMMODITY GROUP**  
**\*\* DESEMBER / DECEMBER 2011 \*\***

SITC Uraian Golongan Barang Group Description	Berat Bersih / Net Weight (Kg)		Nilai CIF / CIF Value (US\$)	
	Bulan ini Current month	Kumulatif Cum. Jan to date	Bulan ini Current month	Kumulatif Cum. Jan to date
74 General industrial machinery and equipments	7 233 342	88 306 922	72 877 079	782 023 804
75 Office machinery and automatic data processing	190 586	2 430 589	8 133 445	124 324 925
76 Telecommunication and reproducers apparatus	4 799 257	58 518 374	152 665 331	1 967 066 591
77 Electrical machinery and apparatus	7 803 136	109 056 197	242 151 240	3 061 478 459
78 Road vehicles	6 939 785	96 100 438	28 617 315	636 333 119
79 Other transportation equipments	52 988	31 168 581	46 799 016	309 928 905
81 Sanitary, plumbing, and fittings	1 109 578	4 466 274	4 243 268	18 353 356
82 Furniture	85 109	629 699	516 057	7 114 914
83 Traveling goods	10 303	164 788	169 437	2 225 384
84 Clothing	672 463	8 071 472	10 623 856	122 572 432
85 Footwear	903 381	8 722 425	14 593 001	130 036 315
87 Professional, scientific, and contractor instruments	302 799	4 465 621	11 598 856	130 875 468
88 Photographic apparatus, equipments and optics	228 439	8 314 894	5 805 277	64 341 707
89 Miscellaneous manufactured articles	4 896 868	66 412 639	55 520 699	689 577 097
96 Coin, not being legal tender	0	99	0	5 381
97 Gold; non monetary	102	1 775	1 957 792	28 613 493

**C. By Commodity 3 Diji SITC**

012 Other Meat, Other Edible Meat Offal, Fresh, Chilled Or Frozen	45 450	166 215	215 175	796 556
016 Meat And Edible Meat Offal, Salted, Dried, Edible Flour Of Meat	0	411	0	6 407
017 Meat And Edible Meat Offal, Prepared Or Preserved	177	123 346	5 309	190 379
022 Milk, Cream, And Milk Products Other Than Butter Or Cheese	154 036	6 720 063	545 366	26 497 111
023 Butter And Other Fats From Milk	0	135	0	2 816
024 Cheese And Curds	0	5 463	0	38 101
025 Eggs, Birds, And Egg Yolks; Fresh, Dried Or Otherwise Preserved	1 588	1 588	13 733	13 733
034 Fish, Fresh, Chilled Or Frozen	425 111	15 304 551	1 040 389	28 955 172
035 Fish, Dried Salted Or In Brine; Smoked Fish	7 061	19 270	5 906	367 290
036 Crustaceans, Molluscs, And Aquatic Invertebrates	580 799	5 763 826	3 905 592	44 572 779
037 Fish, Crustaceans, Molluscs, And Other Aquatic Invertebrates; Prepar	35 791	177 698	259 674	1 153 423
041 Wheat And Meslin, Unmilled	0	186 041 297	0	63 327 294
046 Meal And Flour Of Wheat And Flour Of Meslin	0	94	0	85
047 Other Cereal Meals And Flours	0	3	0	3
048 Cereal Preparations And Preparations Of Flours/Starches Of Fruit	85 311	1 734 017	162 942	2 196 289
054 Vegetables, Fresh, Chilled, Frozen Or Simply Preserved	18 378	6 225 119	50 132	3 907 519
056 Vegetables, Roots And Tubers, Prepared Or Preserved Nes	23 093	109 248	15 848	172 999
057 Fruit And Nut; Fresh Or Dried	49 876	238 230	156 020	1 436 244
058 Fruits, Preserved And Preparations	692	12 018	983	14 889
059 Fruit And Vegetable Juices	3 306	90 156	3 626	358 448
061 Sugar, Molasses, And Honey	96 210 881	1 685 145 511	65 374 857	1 159 659 269
062 Sugar Confectionery	0	856	0	3 868
071 Coffee And Coffee Substitutes	958	1 301 016	9 827	3 513 758
072 Cocoa	0	708	0	42 823
073 Chocolate And Other Food Preparations Containing Cocoa	3 646	14 904	68 988	242 830
074 Tea And Mate	588 331	5 077 813	547 219	5 494 441
075 Spices	115 637	1 254 749	1 145 670	8 543 858
081 Feeding Stuff For Animals	34	51 554	211	162 624
091 Margarine And Shortening	0	80 520	0	88 180
098 Edible Products And Preparations	70 489	538 127	229 091	1 353 102
111 Non-Alcoholic Beverages, Nes	6 844	92 671	6 553	453 278
112 Alcoholic Beverages	129 685	1 172 619	1 084 374	10 617 270
121 Tobacco, Unmanufactured And Refused	1 883 766	13 100 451	12 999 285	98 820 332
122 Tobacco, Manufactured	93 300	495 459	1 982 169	6 051 512
211 Hides And Skins, Raw	7	1 377	472	34 353
212 Furskins, Raw	0	2 362	0	472 103
222 Oil Seeds Use For Extraction Of soft Fixed Vegetable Oils	0	22 500 017	0	13 503 095
231 Natural Rubber Latex; Natural Rubber And Similar Natural Gums	251 175	5 994 852	823 502	26 429 152
232 Synthetic Rubber Latex, Synthetic/Reclaimed Rubber	8 504 388	93 898 430	25 642 464	308 393 781
244 Cork, Natural, Raw And Waste	6 184	72 337	6 406	184 876
245 Fuel Wood And Wood Charcoal	772 399	19 464 958	190 616	5 609 395
246 Wood In Chips Or Particles And Waste	0	65	0	857
247 Wood In The Rough Or Roughly Squared	55	772 121	4 560	777 866

**K2. IMPOR KAWASAN BERIKAT / BOUND ZONE IMPORT**  
**MENURUT GOLONGAN BARANG SITC / BY SITC COMMODITY GROUP**  
**\*\* DESEMBER / DECEMBER 2011 \*\***

SITC Uraian Golongan Barang Group Description	Berat Bersih / Net Weight (Kg)		Nilai CIF / CIF Value (US\$)	
	Bulan ini Current month	Kumulatif Cum. Jan to date	Bulan ini Current month	Kumulatif Cum. Jan to date
248 Wood,Simply Worked And Railway Sleeper Of Wood	2 139 811	25 856 183	1 805 305	27 147 442
251 Pulp And Waste Paper	20 329 891	333 731 852	18 648 831	361 195 102
261 Silk	0	1 802	0	14 953
263 Cotton	5 407 981	89 839 414	14 587 969	302 521 887
264 Jute And Other Textile Bast Fibres	315 033	2 086 555	464 570	3 333 175
265 Vegetable Textile Fibres,Raw Or Processed;Waste Of These Fibres	0	2	0	1
266 Synthetic Fibres Suitable For Spinning	2 368 498	65 477 994	6 622 697	154 214 044
267 Other Man-Made Fibres Suitable For Spinning And Waste	1 834 304	30 934 794	5 910 996	99 061 100
268 Wool And Other Animal Hair	61 462	863 291	821 243	11 292 952
269 Old Clothing And Other Old Textile Articles; Rags	33	15 086	63	139 345
272 Fertilizers, Crude	50 549	250 949	24 379	173 748
273 Stone, Sand And Gravel	11 397 581	112 488 186	469 747	10 364 940
274 Sulphur And Unroasted Iron Pyrites	11 800 862	200 540 405	2 808 208	45 385 701
277 Natural Abrasives	6 453	1 852 926	62 555	948 607
278 Other Crude Minerals	3 587 425	82 191 155	2 061 013	29 401 002
281 Iron Ore And Concentrates	3 911	61 146	2 550	33 051
282 Waste And Scrap Metal Of Iron/Steel	24 467 981	196 584 160	11 108 561	84 971 692
285 Aluminium Ores And Concentrates	482 022	3 992 046	375 757	3 229 000
287 Ores And Concentrates Of Basemetals	180 406	10 168 543	82 361	4 011 753
288 Non-Ferrous Base Metal Waste And Scraps	706 713	3 278 557	521 904	3 648 509
289 Ores And Concentrates Of Precious Metals; Waste,Scraps	29	278	19 223	162 903
291 Crude Animal Materials	30 618	974 059	482 979	22 928 133
292 Crude Vegetable Materials	63 562	1 546 797	157 024	3 886 285
321 Coals, Pulverized Or Not	0	44 600	0	39 267
322 Briquettes, Lignite And Peat	0	485	0	3 028
325 Coke And Semi Coke Of Coal/Lignite/Peat	0	136 278	0	110 219
333 Petroleum Oil, Crude	62	287	309	1 661
334 Petroleum Products, Refined	48 411 390	381 578 112	48 159 079	377 685 779
335 Residual Petroleum Products, And Related Materials	163 652	1 634 757	324 103	3 089 602
342 Liquefied Propane And Butane	0	17 192	0	107 980
343 Natural Gas, Liquefied Or Not	0	1 012	0	6 494
344 Petroleum Gases And Other Gas	812	58 320	129 558	394 567
411 Animal Oils And Fats	0	1	0	59
421 Fixed Vegetable Fats And Oils Soft,Crude,Refined Or Fractioned	622 800	5 097 240	984 136	8 275 100
422 Fixed Vegetable Fats And Oils Solid,Crude,Refined Or Fractioned	0	23 000 053	0	24 510 135
431 Animal And Vegetable Oil; Fat Processed And Their Wax	138 339	1 106 293	223 213	2 539 585
511 Hydrocarbon And Their Halogenated, Nitrated Derivatives	1 190 679	16 280 447	1 452 482	22 927 472
512 Alcohols,Phenols,Phenol-Alcohols And Their Halogenated	13 752 804	197 701 827	18 386 975	213 955 864
513 Carboxylic Acids,And Their Anhydrides,Halides,Peroxides	754 944	25 265 214	1 545 375	47 611 643
514 Nitrogen-Function Compounds	1 118 991	22 511 481	2 794 146	57 485 398
515 Organo-Inorganic And Heterocyclic Compounds	530 633	7 686 369	1 282 012	19 927 383
516 Other Organic Chemicals	462 311	5 923 731	1 546 330	20 326 665
522 Inorganic Chemical Elements, Oxides And Halogen Salts	13 379 992	108 157 750	13 112 199	143 775 282
523 Metallicsalts And Peroxysalts	2 114 331	99 752 310	1 651 477	38 720 260
524 Other Inorganic Chemicals;Chemical Compound Of Precious Metals	1 383 386	7 961 464	1 067 916	11 780 069
525 Radioactive And Associated Materials	16	9 372	640	483 036
531 Synthetic Organic; Colouring Matter	504 882	10 305 905	2 677 283	57 503 459
532 Dyeing/Tanning Extracts And Synthetic Tanning Materials	29 206	499 777	57 239	1 246 658
533 Pigments, Paints, Varnishes, And Related Materials	1 316 104	19 664 835	8 106 311	106 358 526
541 Medicinal And Pharmaceutical Products	19 150	651 568	1 735 350	22 243 472
542 Medicaments, Including Veterinary Medicaments	690	10 398	152 199	1 674 104
551 Essential Oils, Perfumes, And Flavour Materials	21 062	257 926	402 786	5 304 711
553 Perfumery, Cosmetics, And Toilet Preparations	4 878	111 920	282 070	3 170 074
554 Soap,Cleansing And Polishing Preparations	542 694	5 775 466	1 923 629	20 631 466
562 Fertilizers, Manufactured	427	2 047 113	2 379	1 182 834
571 Polymers Of Ethylene In Primary Forms	11 558 934	123 280 502	15 310 192	181 308 150
572 Polimers Of Styrene In Primary Forms	8 318 081	87 941 022	16 757 721	197 179 489
573 Polimers Of Vinyl Chloride In Primary Forms	190 938	4 774 681	533 344	12 381 100
574 Poliacetals And Polycarbons In Primary Forms	3 592 837	43 328 711	12 022 773	152 718 523
575 Other Plastics In Primary Forms	10 565 951	165 823 989	20 504 980	301 935 219
579 Waste And Scrap Of Plastics	2 616 048	66 281 969	3 165 775	58 636 090
581 Tubes, Pipes, And Hoses Of Plastics	327 150	3 124 968	3 499 893	28 629 709

**K2. IMPOR KAWASAN BERIKAT / BOUND ZONE IMPORT**  
**MENURUT GOLONGAN BARANG SITC / BY SITC COMMODITY GROUP**  
**\*\* DESEMBER / DECEMBER 2011 \*\***

SITC Uraian Golongan Barang Group Description	Berat Bersih / Net Weight (Kg)		Nilai CIF / CIF Value (US\$)	
	Bulan ini Current month	Kumulatif Cum. Jan to date	Bulan ini Current month	Kumulatif Cum. Jan to date
582 Plates, Sheets, And Film Of Plastics	2 019 293	29 527 330	12 787 349	172 643 623
583 Monofilament And Rod Of Plastics	9 119	187 103	523 857	7 307 566
591 Disinfectants, Insecticides, And Fungicides Put In Forms	113	56 600	1 392	299 531
592 Starches, Inulin, And Wheat Glutenal Buminoidal Substances; Glues	41 170 768	252 902 013	22 131 637	168 560 849
593 Explosive And Pyrotechnic Products	209 517	209 571	2 217 431	2 229 531
597 Additive For Mineral Oils	629 576	7 569 759	2 744 701	29 650 076
598 Miscellaneous Chemical Products	3 481 136	43 848 130	11 569 269	147 462 472
599 Residual products of chemical or allied industries, sewage	5	8	250	438
611 Leathers	2 758 520	31 106 925	22 055 717	317 743 098
612 Manufactures And Composition Leathers	18 182	175 602	163 315	2 607 238
613 Furskins, Tanned Or Dressed	44	1 171	4 300	96 509
621 Materials Of Rubber	303 971	3 770 743	2 633 015	31 546 844
625 Rubber Tyre,Tyre Cases,Tyre Treads,Inner Tubes, And Tyre Flaps	389 212	2 949 330	572 572	5 376 740
629 Articles Of Rubbers	343 750	3 561 528	5 075 683	66 504 955
633 Cork Manufactures	6 366	81 827	117 182	877 176
634 Veneers,Plywood,Improved/Reconstituted Wood Worked	7 237 815	60 409 332	4 402 798	35 261 013
635 Wood Manufactures	496 750	2 166 277	599 363	5 617 576
641 Papers And Paperboards	4 632 163	57 123 854	7 628 555	97 323 750
642 Paper And Paperboard Cut To Size/Shape And Article Of Papers	2 296 651	33 871 497	6 307 703	92 546 813
651 Textile Yarns	2 292 865	27 202 566	13 670 744	179 577 024
652 Cotton Fabrics, Woven	7 829 052	93 161 903	86 761 368	1 089 125 230
653 Fabrics, Woven, Of Man-Made Fibres	7 974 581	106 288 621	87 624 989	1 082 590 653
654 Textile Fabrics, Woven, Other Than Of Cotton Or Man-Made Fibres	370 615	4 431 846	10 316 153	102 382 564
655 Knitted Or Crocheted Fabrics	9 649 953	118 052 766	96 070 346	1 162 288 479
656 Tulle,Lace,Embroidery,Ribbons,Trimmings And Other Small Wares	1 172 078	15 019 795	17 742 069	235 052 189
657 Special Yarns,Textile Fabrics	3 585 549	46 035 733	29 953 999	409 495 521
658 Made-Up Articles, Wholly/Chiefly Of Textile Materials	69 724	1 231 878	544 871	11 841 689
659 Floor Coverings	58 228	626 731	721 687	6 479 164
661 Lime,Cement And Fabricated Construction Materials	6 587 534	67 950 924	907 916	7 541 686
662 Clay And Refactory Construction Materials	115 300	4 740 788	91 725	2 624 655
663 Mineral Manufactures	1 283 183	13 050 115	3 746 824	41 032 956
664 Glass	8 834 115	88 647 042	8 222 300	84 750 884
665 Glassware	158 729	1 044 400	559 877	6 068 987
666 Pottery	11 475	216 483	53 331	599 841
667 Pearl, Precious And Semi Precious Stones	2 543	31 074	52 029	591 963
671 Pig Iron,Spiegeleisen,Sponge Iron, And Ferro-Alloys	337 163	4 658 158	887 948	11 915 980
672 Ingots And Other Iron/Steel In Primary Forms	576 390	12 955 261	2 019 012	30 321 915
673 Flat Rolled Products, Not Clad	5 134 116	65 265 712	4 992 795	65 511 454
674 Flat Rolled Products, Clad Or Plated	5 182 414	68 886 782	7 192 286	96 742 893
675 Flat Rolled Products And Alloy Steels	741 684	31 292 042	2 617 589	57 338 698
676 Iron/Steel Bars, Rods, Angels, Shaped And Sections	3 901 841	66 257 599	6 241 814	79 757 272
677 Rail/Railway And Tractor Construction Of Iron/Steel Materials	21 440	242 481	88 628	1 242 404
678 Wire Of Iron/Steel	1 324 234	21 556 740	4 486 248	60 906 174
679 Tubes, Pipes, Hollow Profile, Pipe Fitting Of Iron/Steel	10 079 471	96 499 842	17 063 190	188 622 554
681 Silver, Platinum, And Other Metal Of The Platinum Groups	1 826	64 441	1 163 736	23 028 877
682 Copper	6 565 547	82 583 122	47 921 559	715 777 940
683 Nickel	19 774	193 850	535 697	6 989 629
684 Alumunium	4 931 773	45 997 536	15 732 308	172 608 582
685 Lead	731 486	15 069 899	1 523 586	37 682 837
686 Zinc	769 240	7 356 010	1 462 320	18 095 313
687 Tin	21 986	1 335 765	912 225	13 596 365
689 Miscellaneous Non-Ferrous Basemetals Employed In Metallurgy	25 178	178 811	4 865 752	21 159 233
691 Structures And Parts Of Iron/Steel Or Aluminium	151 914	1 125 968	601 074	5 410 818
692 Metal Containers For Storage And Transportations	1 326 602	8 067 315	13 823 658	58 408 091
693 Wire Products And Fencing Grills	89 616	1 564 274	534 022	11 035 040
694 Nails, Screws, Nuts, Bolts, Rivets Of Iron/Steel Or Copper	1 129 904	11 958 249	5 682 326	82 288 069
695 Tools For Used In The Hand Or In Machines	95 452	2 801 467	7 540 390	84 441 733
696 Cutlery	15 718	214 250	125 441	1 801 410
697 Household Equipment Of Base Metals	27 519	608 496	65 794	1 849 968
699 Manufactures Of Base Metals	1 324 333	24 444 800	14 347 399	201 102 069
711 Steam And Other Vapour Generating Boilers And Parts	151 430	1 165 377	1 817 444	14 046 953
712 Steam Or Other Generating Boilers And Parts	4 979	364 553	159 016	5 693 710

**K2. IMPOR KAWASAN BERIKAT / BOUND ZONE IMPORT**  
**MENURUT GOLONGAN BARANG SITC / BY SITC COMMODITY GROUP**  
**\*\* DESEMBER / DECEMBER 2011 \*\***

SITC Uraian Golongan Barang Group Description	Berat Bersih / Net Weight (Kg)		Nilai CIF / CIF Value (US\$)	
	Bulan ini Current month	Kumulatif Cum. Jan to date	Bulan ini Current month	Kumulatif Cum. Jan to date
713 Internal Combustion Piston Engines And Parts	1 000 993	15 382 191	5 245 795	142 132 868
714 Engines And Motors, Non-Electric And Parts	14 071	192 472	4 501 843	61 926 502
716 Rotating Electric Plants And Parts	517 250	7 820 104	5 400 409	87 126 626
718 Other Power Generating Machines And Parts	41 074	480 422	640 305	10 335 947
721 Agricultural Machinery And Parts	5 241	918 310	139 299	4 910 967
722 Tractors	0	21 632	0	351 122
723 Civil Engineering And Contractor Plants And Equipments/Parts	965 402	11 663 026	2 125 965	46 441 064
724 Textile/Leather Machinery And Parts	2 485 932	30 732 191	30 097 246	326 238 659
725 Papermill/Pulpmill Machinery And Paper Cutting Machines	139 179	1 481 866	3 747 792	40 892 663
726 Printing/Book Binding Machinery And Parts	1 627 075	11 614 767	67 877 159	490 271 599
727 Food Processing Machines And Parts	992	976 418	265 523	27 601 381
728 Other Machines And Equipment Specialized For Particular Industry	1 545 104	23 442 821	22 023 910	298 522 952
731 Machine Tools By Removing Metal	561 983	3 794 941	6 229 711	45 113 355
733 Machine Tool For Working Metals	371 590	2 995 601	4 882 388	51 320 928
735 Parts Of Machine Tools	38 755	451 957	2 528 657	20 661 819
737 Metalworking Machinery And Parts	510 237	3 852 524	10 002 082	63 006 149
741 Heating And Cooling Equipments And Parts	1 964 021	15 698 992	21 454 189	127 951 493
742 Pumps For Liquid And Parts	138 225	1 641 974	2 508 387	37 054 339
743 Pumps, Compressors, Fans, Blowers, Centrifuges, And Parts	2 406 560	28 791 435	15 934 645	146 011 558
744 Mechanical Handling Equipments And Parts	413 510	13 507 376	1 810 124	72 041 812
745 Other Non-Electical Machinery, Tools, And Mechanical Apparatus	107 885	1 995 655	1 904 564	28 440 031
746 Ball Or Roller Bearings	702 163	7 432 339	7 297 065	93 282 142
747 Taps, Cocks, And Valves For Pipes	245 569	2 333 995	5 873 781	53 785 462
748 Transmission Shafts And Cranks	857 347	11 977 394	7 566 717	124 517 192
749 Non-Electric Parts And Accessories Of Machineries	398 062	4 927 762	8 527 607	98 939 775
751 Office Machines	44 211	294 825	969 434	7 764 223
752 Automatic Data Processing Machines And Their Units	80 389	1 335 174	3 582 316	59 672 135
759 Parts And Accessories For Machine Of Heading 751 Or 752	65 986	800 590	3 581 695	56 888 567
761 Television Receivers	743 432	11 563 825	21 199 222	356 101 380
762 Radio Broadcast Receivers	46 810	419 986	353 090	2 576 814
763 Sound Recorders Or Reproducers	9 003	139 940	712 248	6 275 303
764 Telecommunication Equipments And Parts	4 000 012	46 394 623	130 400 771	1 602 113 094
771 Electric Power Machinery And Parts	547 431	7 418 957	11 239 588	168 075 263
772 Electrical Apparatus For Making And Breaking Electrical Circuits	2 391 011	30 444 905	57 376 722	769 988 774
773 Equipment For Distributing Electricity	1 569 152	20 285 680	19 836 470	268 135 567
774 Electrical Apparatus For Medical Purposes And Radiological Apparatu	4	19 682	162	1 513 739
775 Household Type, Electrical/Non-Electrical Equipments	441 028	4 165 659	4 587 144	21 721 583
776 Thermionic, Cold Cathode, And Photo Cathode Valves/Tubes	1 187 932	22 809 393	108 694 351	1 248 626 144
778 Electrical Machinery And Apparatus	1 666 578	23 911 921	40 416 803	583 417 389
781 Passengger Motor Cars	850 067	10 882 177	8 173 454	128 087 218
782 Motor Vehicle For The Transportation Of Goods	460 517	4 638 873	589 100	22 567 086
783 Road Motor Vehicles	62 776	2 637 409	61 341	21 528 058
784 Parts And Accessories Of The Motor Vehicles	1 310 675	41 223 777	15 016 852	428 788 301
785 Motorcycles, Scooters, And Other Cycles Motorized/Non Motorized	4 174 313	34 940 863	4 496 811	32 332 032
786 Trailers And Other Vehicles, Not Motorized	81 437	1 777 339	279 757	3 030 424
791 Railway Vehicles And Associated Equipments	251	28 759	1 752	245 165
792 Aircraft And Associated Equipments And Parts	51 976	1 097 920	46 684 570	264 565 389
793 Ships, Boats, And Floating Structures	761	30 041 902	112 694	45 118 351
811 Prefabricated Buildings	533 310	970 433	1 304 589	2 417 262
812 Sanitary, Plumbing, Heating, And Lighting Fixtures/Fittings	462 822	2 423 960	2 522 193	12 749 722
813 Lighting Fixtures And Fittings	113 446	1 071 881	416 486	3 186 372
821 Furnitures And Parts	85 109	629 699	516 057	7 114 914
831 Travel Goods	10 303	164 788	169 437	2 225 384
841 Men'S Coats/Jackets, Not Knitted	560	194 296	9 740	2 038 212
842 Women'S Coats/Jacket, Not Knitted	47 943	541 690	460 509	4 305 805
843 Men'S Coats/Jackets, Knitted	55 985	408 186	628 804	4 963 572
844 Women'S Coats/Jackets, Knitted	108 861	537 682	1 483 273	7 017 221
845 Articles Of Apparel	84 487	1 110 911	1 681 180	22 338 670
846 Clothing Accessories Of Textiles Fabrics	206 329	2 364 786	3 819 192	42 532 166
848 Articles Of Apparel And Clothing Accessories Of Other Than Textile Fa	168 298	2 913 921	2 541 158	39 376 786
851 Footwears	903 381	8 722 425	14 593 001	130 036 315
871 Optical Instrument And Apparatus	26 009	188 954	2 000 152	16 113 149

**K2. IMPOR KAWASAN BERIKAT / BOUND ZONE IMPORT**  
**MENURUT GOLONGAN BARANG SITC / BY SITC COMMODITY GROUP**  
**\*\* DESEMBER / DECEMBER 2011 \*\***

SITC Uraian Golongan Barang Group Description	Berat Bersih / Net Weight (Kg)		Nilai CIF / CIF Value (US\$)	
	Bulan ini Current month	Kumulatif Cum. Jan to date	Bulan ini Current month	Kumulatif Cum. Jan to date
872 Medical Instruments And Appliances	46 519	381 192	933 945	9 345 902
873 Meters And Counters	78 681	1 334 451	1 118 065	19 583 219
874 Measuring, Checking, Analysing, And Controlling Instrument And App	151 590	2 561 024	7 546 694	85 833 198
881 Photographic Apparatus And Equipments	5 895	77 811	835 928	9 068 433
882 Photographic And Chinematographic Supplies	130 096	1 310 184	205 314	2 591 713
883 Cinematograph Film, Exposed And Developed	1	217	2	4 520
884 Optical Goods	88 299	6 834 867	4 667 639	50 949 713
885 Watches And Clocks	4 148	91 815	96 394	1 727 328
891 Arms And Ammunitions	5	361	43	5 011
892 Printed Matter	500 604	6 525 671	8 497 671	107 901 276
893 Article Of Plastics	2 315 171	32 900 767	14 191 976	190 386 003
894 Baby Carriages, Toys, Games, And Sporting Goods	492 578	4 559 002	912 880	11 985 051
895 Office And Stationery Supplies	92 770	1 924 341	818 759	16 827 458
896 Works Of Art, Collectors Pieces And Antiques	34	8 759	655	151 375
897 Jewellery, Goldsmith, Silversmith Wares, And Other Articles	3 438	104 710	414 116	10 973 059
898 Musical Instrument And Parts/Accessories	901 470	11 295 788	20 053 192	197 449 906
899 Other Miscellaneous Manufactured Articles	590 798	9 093 240	10 631 407	153 897 958
961 Coin Not Being Legal Tender	0	99	0	5 381
971 Gold, Non-Monetary	102	1 775	1 957 792	28 613 493
<b>TOTAL IMPORT</b>	<b>524 672 266</b>	<b>6 966 919 845</b>	<b>1 808 288 095</b>	<b>22 603 186 832</b>

**K3. IMPOR KAWASAN BERIKAT / BOUND ZONE IMPORT**  
**MENURUT NEGARA ASAL / BY COUNTRY OF ORIGIN**  
**\*\* DESEMBER / DECEMBER 2011 \*\***

Kode Code	Negara Asal Country of Origin	Berat Bersih / Net Weight (Kg)		Nilai CIF / CIF Value (US\$)	
		Bulan ini Current month	Kumulatif Cum. Jan to date	Bulan ini Current month	Kumulatif Cum. Jan to date
111	JP JAPAN	34 736 774	482 867 884	297 204 022	3 658 280 812
112	HK HONG KONG	15 250 288	140 613 049	174 378 589	1 885 567 280
113	KP KOREA, DEM. PEOPLE'S REP.	46 138	439 200	635 112	1 375 334
114	KR KOREA, REPUBLIC OF	81 370 791	590 859 888	297 122 233	3 226 811 723
115	TW TAIWAN	16 638 005	362 734 502	113 146 028	1 401 363 130
116	CN CHINA	41 352 676	725 120 857	267 252 603	4 015 407 177
117	MN MONGOLIA	0	4 582	0	39 743
118	MO MACAU	257 638	497 924	2 556 169	4 714 353
120	PG PAPUA NEW GUINEA	0	10 080 385	0	4 639 383
121	TH THAILAND	75 031 966	1 265 321 008	85 907 344	1 464 798 104
122	SG SINGAPORE	93 344 458	464 328 450	201 555 399	1 517 118 327
123	PH PHILIPPINES	3 348 137	59 800 718	11 545 198	172 125 404
124	MY MALAYSIA	31 174 923	368 521 604	59 189 662	733 994 784
125	MM MYANMAR	8 194	91 729	89 018	918 674
126	KH CAMBODIA	3 859	130 707	63 249	1 044 266
127	BN BRUNEI DARUSSALAM	0	15 905	0	3 965
128	LA LAO PEOPLE'S DEM. REP.	0	12 786	0	165 944
129	NP NEPAL	0	2	0	15
130	BT BHUTAN	0	8 780	0	35 127
131	VN VIET NAM	3 443 756	51 701 957	21 770 218	281 468 571
132	MV MALDIVES	0	10	0	450
133	IN INDIA	3 658 852	121 521 385	10 625 966	213 686 431
134	PK PAKISTAN	264 740	11 837 870	2 017 710	36 858 259
135	BD BANGLADESH	39 178	676 632	54 032	1 550 473
136	LK SRI LANKA	192 821	585 265	866 457	2 681 291
137	AF AFGHANISTAN	0	3	0	2
138	ID INDONESIA	66 486	3 820 650	966 484	37 681 509
142	IR IRAN (ISLAMIC REPUBLIC OF)	198 191	18 467 140	162 793	6 502 442
143	SA SAUDI ARABIA	796 778	124 297 744	1 153 701	156 356 114
144	IL ISRAEL	26	84 542	759	902 331
145	KW KUWAIT	742 840	22 655 291	828 236	28 505 417
146	JO JORDAN	17 762	576 728	14 567	610 041
148	LB LEBANON	0	21 737	0	270 504
149	PN PALESTINA	0	1	0	56
151	YE YEMEN	0	64 654	0	201 093
152	OM OMAN	0	6 470 542	0	5 216 854
153	SY SYRIA ARAB REPUBLIC	0	2 104	0	12 405
154	TR TURKEY	584 744	5 667 044	2 039 177	24 305 095
155	AE UNITED ARAB EMIRATES	3 742 234	42 750 794	3 668 499	36 406 160
156	QA QATAR	282 358	13 976 271	311 276	31 386 910
157	BH BAHRAIN	191	1 308 344	445	652 154
158	CY CYPRUS	0	504 865	0	408 042
211	EG EGYPT	28 296	18 777 200	23 311	5 456 689
213	MA MOROCCO	0	5 642	0	107 312
214	TN TUNISIA	15	45	168	1 106
215	DZ ALGERIA	0	2	0	2
216	SD SUDAN	32 000	1 344 720	19 200	629 220
219	NA NAMIBIA	0	806 573	0	394 941
221	ET ETHIOPIA	2 900	33 191	158 340	1 537 521
222	TZ TANZANIA, UNITED REP. OF	164 906	3 414 369	672 917	12 578 406
223	MG MADAGASCAR	11 000	36 302	115 500	621 502
225	KE KENYA	135	452 260	754	1 849 301
227	MZ MOZAMBIQUE	0	1 219 236	0	3 342 333
228	BW BOTSWANA	0	1	0	2

**K3. IMPOR KAWASAN BERIKAT / BOUND ZONE IMPORT**  
**MENURUT NEGARA ASAL / BY COUNTRY OF ORIGIN**  
**\*\* DESEMBER / DECEMBER 2011 \*\***

Kode Code	Negara Asal Country of Origin	Berat Bersih / Net Weight (Kg)		Nilai CIF / CIF Value (US\$)	
		Bulan ini Current month	Kumulatif Cum. Jan to date	Bulan ini Current month	Kumulatif Cum. Jan to date
230	TG TOGO	0	798 395	0	2 349 994
231	GH GHANA	0	1 747 798	0	814 024
232	LR LIBERIA	0	1 926 678	0	964 971
233	GN GUINEA	0	615 713	0	293 026
235	CG CONGO	0	472 613	0	233 377
236	CM CAMEROON	13 534	85 233	21 405	116 222
237	NG NIGERIA	0	420 043	0	2 691 784
238	SL SIERRA LEONE	0	1 358	0	18 750
239	GA GABON	0	655 924	0	427 755
240	CI COTE D'IVOIRE	0	945	0	16 472
241	SN SENEGAL	0	315 153	0	156 607
242	MR MAURITANIA	0	1 253	0	14 344
243	ML MALI	0	1 455 004	0	5 563 209
244	BJ BENIN	0	1 262 413	0	2 297 714
245	BF BURKINA FASO	0	3 220 225	0	8 884 539
247	GM GAMBIA	0	41	0	671
248	VI U.S. VIRGIN ISLANDS	64 281	69 051	537 929	664 836
249	SC SEYCHELLES	0	45 991	0	199 645
251	UG UGANDA	0	554 182	0	2 592 303
252	CF CENTRAL AFRICAN REPUBLIC	0	901 966	0	2 084 935
253	NE NIGER	0	1 678	0	3 920
256	SH SAINT HELENA	0	333	0	4 408
257	ST SAO TOME AND PRINCIPE	0	4	0	63
260	SZ SWAZILAND	66 184	297 805	522 931	1 950 755
261	ZA SOUTH AFRICA	205 459	189 322 082	909 349	239 505 258
262	ZW ZIMBABWE	168 780	1 397 857	91 141	7 058 747
263	ZM ZAMBIA	0	438 858	0	1 102 957
265	KM COMOROS	0	2	0	83
267	MU MAURITIUS	14	63 130	317	32 839
268	RW RWANDA	0	697	0	8 484
298	VG VIRGIN ISLANDS (BRITISH)	44 588	754 011	190 977	5 428 927
311	AU AUSTRALIA	9 038 066	560 586 549	17 412 164	574 544 393
312	NZ NEW ZEALAND	5 196 370	56 525 196	3 591 014	56 607 681
319	GU GUAM	1 203	1 506	21 551	22 705
321	NR NAURU	0	52	0	356
322	NC NEW CALEDONIA	0	514	0	2 692
324	MP NORTHERN MARIANA ISLANDS	0	84	0	62 778
328	IO BRITISH INDIAN OCEAN TERRITORY	9 268	12 557	19 997	88 536
331	AS AMERICAN SAMOA	248 029	5 987 841	150 705	5 839 507
332	CK COOK ISLANDS	0	5	0	228
333	FJ FIJI	0	47 830	0	127 430
334	KI KIRIBATI	0	4	0	41
335	MH MARSHALL ISLANDS	0	5	0	253
336	WS SAMOA	33 953	34 189	253 174	258 211
340	CX CHRISTMAS ISLANDS	16	1 564	1 435	56 762
342	CC COCOS (KEELING) ISLANDS	0	987	0	9 125
343	TK TOKELAU	16 800	16 920	67 200	68 987
411	US UNITED STATES	8 860 970	228 780 642	39 531 344	733 079 136
412	CA CANADA	690 439	10 242 303	29 936 264	66 966 310
421	MX MEXICO	2 441 337	34 611 431	3 294 827	44 748 771
422	GT GUATEMALA	0	51 072 771	0	41 006 841
423	HN HONDURAS	5	15 118	419	144 805
424	NI NICARAGUA	0	3 604	0	43 540
425	PA PANAMA	15	230 785	1 086	147 062

**K3. IMPOR KAWASAN BERIKAT / BOUND ZONE IMPORT**  
**MENURUT NEGARA ASAL / BY COUNTRY OF ORIGIN**  
**\*\* DESEMBER / DECEMBER 2011 \*\***

Kode Code	Negara Asal Country of Origin	Berat Bersih / Net Weight (Kg)		Nilai CIF / CIF Value (US\$)	
		Bulan ini Current month	Kumulatif Cum. Jan to date	Bulan ini Current month	Kumulatif Cum. Jan to date
426	CU CUBA	0	33 141	0	138 563
427	CB CURACAO	0	4	0	25
428	SR SURINAME	0	62 050	0	154 311
431	CL CHILE	899 793	36 703 023	6 747 257	96 117 587
432	VE VENEZUELA	0	75	0	550
433	AR ARGENTINA	154 014	40 829 810	399 395	54 991 042
434	BR BRAZIL	46 141 137	536 408 032	38 939 367	483 823 805
435	CO COLOMBIA	6	16 674	202	353 799
436	BO BOLIVIA	0	14 629	0	124 935
437	UY URUGUAY	0	417 602	0	340 793
438	PY PARAGUAY	0	36 593	0	91 304
441	EC ECUADOR	0	100 576	0	1 781 686
442	PE PERU	6	105 371	26	370 715
443	GY GUYANA	0	24 933	0	136 746
445	BS BAHAMAS	0	4 345	0	77 759
446	JM JAMAICA	0	55 714	0	28 903
447	PR PUERTO RICO	6	5 304	2 604	89 768
448	BZ BELIZE	13 489	117 048	127 390	540 374
449	DO DOMINICAN REPUBLIC	21	598 064	189	581 673
450	SV EL SALVADOR	0	16	0	254
451	CR COSTA RICA	0	296 390	0	1 036 855
452	HT HAITI	0	5	0	2 107
453	BB BARBADOS	0	59	0	271
454	AG ANTIGUA AND BARBUDA	0	24	0	425
455	AI ANGUILLA	0	3 486	0	48 804
458	CV CAPE VERDE	0	129	0	2 221
459	KY CAYMAN ISLANDS	0	4 945	0	14 674
460	DM DOMINICA	0	37	0	1 339
463	PF FRENCH POLYNESIA	0	120	0	900
464	GL GREENLAND	0	252 287	0	1 211 018
467	AN NETHERLANDS ANTILLES	0	471	0	27 687
472	GP GUADELOUPE	0	2	0	592
473	KN SAINT KITTS AND NEVIS	0	1	0	1
511	GB UNITED KINGDOM	4 371 264	20 003 868	13 002 181	144 462 229
512	NL NETHERLANDS	423 979	9 797 090	6 458 632	67 280 405
513	FR FRANCE	1 009 890	15 019 124	5 719 480	77 909 861
514	DE GERMANY, FED. REP. OF	2 661 291	49 119 820	11 463 537	332 837 147
515	AT AUSTRIA	16 194 863	23 053 796	25 265 117	69 904 684
516	BE BELGIUM	4 200 924	12 630 553	3 157 559	35 360 755
517	CH SWITZERLAND	2 550 098	5 208 298	10 453 416	33 752 875
518	LU LUXEMBOURG	157	43 728	1 942	410 606
520	MC MONACO	0	33	0	181
521	DK DENMARK	262 718	975 999	724 917	11 925 853
522	NO NORWAY	90 893	1 907 473	1 965 036	9 589 820
523	SE SWEDEN	629 675	7 453 462	2 441 752	23 263 573
524	FI FINLAND	1 031 008	10 380 551	1 930 299	26 238 919
525	IE IRELAND	59 525	364 168	124 755	1 220 797
526	IT ITALY	7 594 026	38 744 326	18 723 148	141 002 526
527	ES SPAIN	195 851	3 907 211	1 511 599	25 498 524
528	PT PORTUGAL	11 203	12 949 411	280 059	29 214 190
529	IS ICELAND	0	114	0	725
531	GR GREECE	1 074 763	4 565 939	2 536 731	14 169 903
533	AD ANDORRA	0	85 960	0	512 798
534	LI LIECHTENSTEIN	577	793	22 282	40 492

**K3. IMPOR KAWASAN BERIKAT / BOUND ZONE IMPORT**  
**MENURUT NEGARA ASAL / BY COUNTRY OF ORIGIN**  
**\*\* DESEMBER / DECEMBER 2011 \*\***

Kode Code	Negara Asal Country of Origin	Berat Bersih / Net Weight (Kg)		Nilai CIF / CIF Value (US\$)	
		Bulan ini Current month	Kumulatif Cum. Jan to date	Bulan ini Current month	Kumulatif Cum. Jan to date
540	CD DEMOCRATIC REP. OF THE CONGO	0	1 315 122	0	3 076 939
542	HU HUNGARY	90 653	618 156	380 007	45 525 521
543	PL POLAND	51 039	825 627	607 588	10 240 265
544	RO ROMANIA	893 860	4 473 154	1 894 653	9 072 400
545	BG BULGARIA	22 428	743 463	166 542	1 415 166
547	YU SERBIA	0	2	0	158
548	AL ALBANIA	0	2	0	1 676
549	AM ARMENIA	0	2 412	0	25 376
551	BY BELARUS	0	48 002	0	115 600
552	KZ KAZAKHSTAN	0	33	0	10 676
553	KG KYRGYZSTAN	0	106 983	0	503 662
555	TJ TAJIKISTAN	0	35 910	0	33 576
556	TM TURKMENISTAN	0	2 619	0	29 341
557	UA UKRAINE	0	6 087 308	0	5 718 600
558	UZ UZBEKISTAN	55	60 325	509	242 743
559	LT LITHUANIA	0	123 643	0	51 936
560	LV LATVIA	0	335 595	0	1 837 584
561	EE ESTONIA	40	9 001	9 621	209 858
562	GE GEORGIA	0	27 319	0	73 010
563	HR CROATIA	0	920	0	37 836
565	MT MALTA	0	769	0	11 345
566	SK SLOVAKIA	23 429	429 532	117 816	1 749 240
567	SI SLOVENIA	330	296 779	6 779	322 042
568	CZ CZECH REPUBLIC	11 198	12 770 063	368 525	21 176 480
569	GS SOUTH GEORGIA AND THE SOUTH SA	0	499	0	54 924
570	MK REP. OF MACEDONIA	0	6	0	58
571	FO FAEROE ISLANDS	0	5	0	5
572	RU RUSSIA FEDERATION	74 682	26 773 710	66 585	25 068 718
573	RS SERBIA	8	242	233	1 495
<b>TOTAL IMPORT</b>		<b>524 672 266</b>	<b>6 966 919 845</b>	<b>1 808 288 095</b>	<b>22 603 186 832</b>

**K4. IMPOR KAWASAN BERIKAT / BOUND ZONE IMPORT**  
**MENURUT PROPINSI DAN PELABUHAN IMPOR / BY PROVINCE AND PORT OF IMPORTATION**  
**\*\* DESEMBER / DECEMBER 2011 \*\***

Kode Code	Propinsi / Pelabuhan Impor Province / Port of Importation	Berat Bersih / Net Weight (Kg)		Nilai CIF / CIF Value (US\$)	
		Bulan ini Current month	Kumulatif Cum. Jan to date	Bulan ini Current month	Kumulatif Cum. Jan to date
<b>SUMATERA UTARA</b>		<b>13 447 478</b>	<b>127 623 845</b>	<b>49 378 007</b>	<b>346 400 793</b>
144	IDBLW BELAWAN	13 445 044	127 585 080	49 171 681	344 083 467
166	IDMES MEDAN / POLONIA (U)	2 434	38 765	206 326	2 317 326
<b>RIAU</b>		<b>32 725 490</b>	<b>521 190 047</b>	<b>19 975 391</b>	<b>304 821 698</b>
225	IDDUM DUMAI	59 195	81 021 414	57 568	52 584 473
273	IDPAK PEKAN BARU	5	42 056 744	24 073	2 840 029
277	IDBUN BUATAN	32 666 290	398 111 889	19 893 750	249 397 196
<b>KEPULAUAN RIAU</b>		<b>11 011 297</b>	<b>98 240 257</b>	<b>28 562 665</b>	<b>566 862 935</b>
248	IDTBK TANJUNG BALAI KARIMUN	10 247 124	55 874 503	19 371 791	143 807 785
250	IDTAN TANJUNG UBAN	763 800	40 398 127	9 189 590	416 438 790
251	IDTPN TANJUNG PINANG	0	1 948 594	0	6 436 091
262	IDTNJ KIJANG (U)	373	19 033	1 284	180 269
<b>LAMPUNG</b>		<b>30 000</b>	<b>213 535 886</b>	<b>245 411</b>	<b>158 198 812</b>
395	IDPJG PANJANG	30 000	213 535 867	245 411	158 196 962
397	IDTKG BRANTI (U)	0	19	0	1 850
<b>DKI JAKARTA</b>		<b>242 697 530</b>	<b>3 196 023 441</b>	<b>1 409 555 805</b>	<b>17 517 532 081</b>
431	IDTPP TANJUNG PRIOK	226 418 589	2 977 211 392	1 027 417 798	13 841 646 049
432	IDKLB KALIBARU	12 270 300	174 972 469	3 436 316	56 639 971
433	IDJKT JAKARTA / PASAR IKAN	94 825	884 004	358 914	3 169 663
434	IDCGK SOEKARNO-HATTA (U)	3 904 608	42 831 993	377 660 836	3 606 303 087
436	IDHLP HALIM PERDANA KUSUMA (U)	9 208	123 583	681 941	9 773 311
<b>BANTEN</b>		<b>146 308 767</b>	<b>1 909 013 647</b>	<b>118 500 903</b>	<b>1 415 668 882</b>
461	IDMRK MERAK	53 793 154	561 585 765	55 367 972	467 524 322
473	IDCGD CIGADING	92 515 613	1 347 427 882	63 132 931	948 144 560
<b>JAWA BARAT</b>		<b>0</b>	<b>392 510</b>	<b>0</b>	<b>1 442 146</b>
463	IDCBN CIREBON/PENGGUNG (U)	0	377 056	0	1 190 825
466	IDBDO HUSEIN SASTRANEGARA	0	47	0	220 396
468	IDBND GEDE BAGE-BANDUNG (PTT)	0	15 407	0	30 925
<b>JAWA TENGAH</b>		<b>12 320 384</b>	<b>221 755 125</b>	<b>55 409 506</b>	<b>971 925 316</b>
494	IDTES TANJUNG EMAS	12 312 601	221 616 848	55 292 067	969 787 013
496	IDSRG ACHMAD YANI (U)	5 804	93 593	70 196	1 347 634
497	IDSMR SEMARANG (PTT)	0	26 500	0	46 720
498	IDSOC JEBRES/ADI SUMARMO	1 979	18 184	47 243	743 949
<b>DI YOGYAKARTA</b>		<b>165</b>	<b>1 236</b>	<b>5 109</b>	<b>61 896</b>
531	IDJOG ADI SUCIPTO (U)	165	1 236	5 109	61 896
<b>JAWA TIMUR</b>		<b>66 124 586</b>	<b>678 565 578</b>	<b>126 493 046</b>	<b>1 295 725 852</b>
562	IDGRE GRESIK	0	6 985 896	0	2 519 074
563	IDTPE TANJUNG PERAK	65 363 107	658 762 626	113 139 830	1 146 272 743
567	IDBJU BANYUWANGI	0	7 405 001	0	11 614 720
587	IDSUB JUANDA (U)-SURABAYA	190 160	1 510 456	11 128 410	123 034 423
588	IDSUR SURABAYA (PTT)	571 319	3 901 599	2 224 806	12 284 892
<b>BALI</b>		<b>1 408</b>	<b>175 898</b>	<b>10 668</b>	<b>21 393 294</b>
613	IDBOA BENOA/LOLOAN	0	31 902	0	9 580
620	IDDPS NGURAH RAI (U)	1 408	143 996	10 668	21 383 714
<b>KALIMANTAN TIMUR</b>		<b>5 161</b>	<b>349 651</b>	<b>151 584</b>	<b>2 742 235</b>
803	IDBPP BALIKPAPAN	4 946	346 802	131 271	2 518 890
814	IDBPN SEPINGGAN (U)	215	2 849	20 313	223 345
<b>KALIMANTAN SELATAN</b>		<b>0</b>	<b>22 439</b>	<b>0</b>	<b>87 617</b>
775	IDBLC BATU LICIN	0	22 439	0	87 617
<b>SULAWESI SELATAN</b>		<b>0</b>	<b>30 285</b>	<b>0</b>	<b>323 275</b>
893	IDUJU UJUNG Pandang	0	30 285	0	323 275
<b>TOTAL IMPORT</b>		<b>524 672 266</b>	<b>6 966 919 845</b>	<b>1 808 288 095</b>	<b>22 603 186 832</b>





# DATA

## MENCERDASKAN BANGSA



### **BADAN PUSAT STATISTIK**

Jl. dr. Sutomo No. 6-8 Jakarta 10710

Telp. : (021) 3841195, 3842508, 3810291-4, Fax. : (021) 3857046

Homepage : <http://www.bps.go.id> E-mail : [bpsHQ@bps.go.id](mailto:bpsHQ@bps.go.id)

ISSN 0126-3668



9 770126 366007 >